



U.S. DEPARTMENT OF HEALTH, EDUCATION, AND WELFARE

Public Health Service Center for Disease Control

# THE HEALTH CONSEQUENCES OF SMOKING

**JANUARY 1974** 

U.S. DEPARTMENT OF HEALTH, EDUCATION, AND WELFARE Public Health Service Honorable Carl Albert Speaker of the House of Representatives Washington, D.C. 20515

Dear Mr. Speaker:

Enclosed is the 1974 report on the health consequences of smoking submitted to you as required by Section 8(a) of the Public Health Cigarette Smoking Act of 1969. As you will see, it confirms the evidence in previous reports that cigarette smoking is a serious health hazard and broadens our understanding of the mechanisms by which smoking contributes to the development of various forms of cancer, cardiovascular disease, and respiratory disease.

Under this Act, I am also required to submit to you such recommendations for legislation as I deem appropriate. This Department has previously taken a position in support of legislation which would authorize the regulation of cigarettes through the power to ban the manufacture and sale of cigarettes exceeding what are considered excessively hazardous levels of tar, nicotine, carbon monoxide, and other ingredients shown to be injurious to health. The extent to which the cigarette smoking public has over the years spontaneously moved towards this kind of self protection suggests that it would welcome the additional protection such legislation would bring. This Department, therefore, recommends to the Congress that it consider legislation providing this Department or some other appropriate agency with the authority to set maximum permissible levels of hazardous ingredients in cigarettes.

With kindest regards.

Sincerely,

Caspar W. Weinberger Secretary

For sale by the Superintendent of Documents, U.S. Government Printing Office, Washington, D.C. 20402 - Price \$1.60 Stock Number 1723-00087

## PREFACE

This report is the eighth in a series issued by the Public Health Service reviewing and assessing the scientific evidence linking cigarette smoking to disease and premature death. The current report is devoted to recent research that enlarges the evidence on which our knowledge is based and broadens our understanding of the mechanisms whereby smoking contributes to the development of various forms of cancer, cardiovascular disease, and respiratory disease.

It is now 10 years since the Advisory Committee of the Surgeon General issued its famous report of January 11, 1964, and 20 years since scientific evidence indicating that cigarette smoking is a major health problem came to widespread public attention. In the past 20 years substantial changes have taken place in the smoking habits of the American public. In the early 1950's cigarette smoking had reached its peak as a habit among men in their 20's and was rapidly increasing as a habit among each succeeding generation of women.

As a result of the continuing growth of scientific evidence on the hazards of cigarette smoking and the educational programs to disseminate this knowledge, millions of people have stopped smoking, and millions of others who would otherwise have taken up smoking have not done so. A further gain in reducing the hazards has been the substantial decline in the "tar" and nicotine content of cigarettes in the past 20 years. Despite population increase and increase in the rate of smoking by young women, there has been a very real reduction in exposure to cigarettes in some portions of our society.

The evidence is clear that people who have stopped smoking cigarettes have lower death rates from smoking-related diseases than those who continue to smoke. If these reductions continue we can look forward to the time when the rapid increase of diseases associated with smoking will halt and begin a decline that will result in fewer deaths during the most productive years of life.

> Charles C. Edwards, M.D. Assistant Secretary for Health

> > iii

# TABLE OF CONTENTS

	Page
PREFACE	iii
TABLE OF CONTENTS	v
Preparation of the Report and Acknowledgments	vii
Chapter 1. Cardiovascular Disease	1
Chapter 2. Cancer	35
Chapter 3. Non-neoplastic Bronchopulmonary Diseases	71
INDEX	119

,

V

# PREPARATION OF THE REPORT AND ACKNOWLEDGMENTS

### **Previous** Reports

"Smoking and Health. Report of the Advisory Committee to the Surgeon General of the Public Health Service," subsequently referred to as the "Surgeon General's Report," was published in 1964. The National Clearinghouse for Smoking and Health, established in 1965, has the responsibility for the continuous monitoring, compilation, and review of the world's medical literature which bears upon the health consequences of smoking. As called for by Public Law 89-92, three subsequent reviews of the medical literature on the health consequences of smoking were sent to the Congress:

- 1. "The Health Consequences of Smoking, A Public Health Service Review: 1967" (submitted July 1967).
- 2. "The Health Consequences of Smoking, 1968 Supplement to the 1967 PHS Review" (submitted July 1968).
- 3. "The Health Consequences of Smoking, 1969 Supplement to the 1967 PHS Review" (submitted July 1969).

Public Law 91-222 was signed into law on April 1, 1970, and called for an 18-month interval between the 1969 supplement and the next report. During this period, a comprehensive review of all of the medical literature available to the Clearinghouse relating to the health consequences of smoking was undertaken, with an emphasis upon the most recent additions to the literature. The product of this review was: "The Health Consequences of Smoking, A Report of the Surgeon General: 1971," submitted to the Congress in January of 1971.

Subsequently, reviews of the medical literature, which had come to the attention of the Clearinghouse since the publication of the 1971 report, were published as, "The Health Consequences of Smoking, A Report of the Surgeon General, 1972," and "The Health Consequences of Smoking, 1973," and were submitted to the Congress in January of the corresponding years.

vii

Every report published since the original "Surgeon General's Report" has contained a review of the medical literature relevant to the association between smoking and cardiovascular disease, non-neoplastic bronchopulmonary disease, and cancer. Several of the reports included reviews of the relationship between smoking and peptic ulcer disease (1967, 1971, 1972, 1973) and cigarette smoking and pregnancy (1967, 1969, 1971, 1972, 1973). Other topics relating to the use of tobacco have received special emphasis in single reports:

- 1. Noncancerous Oral Disease (1969).
- 2. Tobacco Amblyopia (1971).
- 3. Allergy (1972).
- 4. Public Exposure to Air Pollution from Tobacco Smoke (1972).
- 5. Harmful Constituents of Cigarette Smoke (1972).
- 6. Pipe and Cigar Smoking (1973).
- 7. Exercise Performance (1973).

### The 1974 Report

The present document, "The Health Consequences of Smoking: 1974," includes reviews of the relationships between smoking and cardiovascular disease, chronic non-neoplastic bronchopulmonary disease, and cancer, which are based upon medical literature which has become available to the Clearinghouse since the publication of the 1973 report. Each chapter is organized in a similar fashion:

- 1. Introduction. Each introduction comprises a series of statements of the separate lines of evidence which converge to support a causal relationship between tobacco use and the specific diseases under consideration in the chapter. Each separate statement reflects critical reviews of the data available from the pertinent medical and scientific literature as presented in previous publications of "The Health Consequences of Smoking."
- 2. Discussion. The body of each chapter contains critical reviews of two types of articles which have come to the attention of the Clearinghouse in the interval since the publication of "The Health Consequences of Smoking: 1973."
  - a. Those articles which either extend our understanding of the relationships between tobacco use and the specific
- viii

disease under consideration, beyond the position reflected in the introduction, or provide additional confirmation of previously suggested, but less well-established, relationships.

- b. The articles which present new data which do not demonstrate the definite relationships between tobacco use and specific diseases identified by the critical review of previously available data.
- 3. Summary. The summary of each chapter includes statements of the most significant new contributions to the understanding of the relationships between tobacco use and specific diseases.
- 4. Bibliography. Each bibliography is divided into two parts. The first contains references to the studies discussed in the text; the second primarily contains references to those studies which form the bulk of the articles reviewed by the Clearinghouse, which have provided data confirming wellestablished relationships. Although these studies are not discussed in the text of the chapter, accession numbers from the "Smoking and Health Bulletin", published by the Clearinghouse, have been provided. The Bulletin contains abstracts of all of the articles obtained by the Clearinghouse each year, and the accession numbers provided in the supplemental bibliography of each chapter will direct the interested reader to the appropriate abstract. The Bulletin can be obtained from the Clearinghouse upon request.

## Identification of Articles

For each report, the continuous monitoring and compilation of the medical literature on the health consequences of smoking has been accomplished through several mechanisms:

- 1. An information science corporation is on contract to extract articles on smoking and health from the medical literature of the world. This organization provides a semimonthly accessions list with abstracts and copies of the various articles. Translations are called for as needed. Articles are indexed and classified according to subject and filed in accession number order.
- 2. The National Library of Medicine, through the MEDLINE system, sends the National Clearinghouse for Smoking and Health a monthly listing of articles in the smoking and health area. These are reviewed, and the articles not

ix

identified by the information science corporation are ordered.

3. Staff members review current medical literature and identify pertinent articles. Inevitably each year, articles containing important new data come to the attention of the Clearinghouse after the drafts of chapters have been submitted. Such articles are incorporated into the following year's report.

#### **Review of Chapter Drafts**

All of the articles so compiled related to cardiovascular disease, bronchopulmonary disease, and cancer were reviewed, and the first drafts of the chapters prepared by the medical staff of the National Clearinghouse for Smoking and Health. The first drafts were then sent to reviewers for criticism and comment with regard to the format, the thoroughness of screening the available literature, the selection and review of articles, and conclusions. The final drafts were reviewed as a whole by the Director of the National Clearinghouse for Smoking and Health, the Director of the National Cancer Institute, the Director of the National Heart and Lung Institute, the Director of the National Heart and outside of the Public Health Service.

#### ACKNOWLEDGMENTS

The National Clearinghouse for Smoking and Health, Daniel Horn, Ph. D., Director, was responsible for the preparation of this report. Medical Staff Director for the report was H. Stephen Williams, M.D., Assistant Medical Staff Director was Paul I. Schneiderman, M.D., and consulting editors were Elvin E. Adams, M.D., Daniel P. Asnes, M.D., and John H. Holbrook, M.D.

The professional staff has had the assistance and advice of a number of experts in the scientific and technical fields, both in and outside the Government. Their contributions are gratefully acknowledged. Special thanks are due the following:

ANDERSON, WILLIAM H., M.D.—Chief, Pulmonary Section, School of Medicine, University of Louisville, Louisville, Ky.

AUERBACH, OSCAR, M.D.—Senior Medical Investigator, Veterans Administration Hospital, East Orange, N.J.

AYRES, STEPHEN M., M.D.—Physician in Chief, Saint Vincent's Hospital and Medical Center of Worcester, Worcester, Mass.

X

- BOCK, FRED G., Ph. D.-Director, Orchard Park Laboratories, Roswell Park Memorial Institute, Orchard Park, N.Y.
- BOREN, HOLLIS G., M.D.-Medical Investigator, Veterans Administration
- Hospital, Tampa, Fla. BOUTWELL, ROSWELL K., M.D.-Professor of Oncology, McArdle Laboratory for Cancer Research, University of Wisconsin, Madison, Wis.
- FERRIS, BENJAMIN G., JR., M.D.-Professor of Environmental Health and Safety, School of Public Health, Harvard University, Boston, Mass.
- GOLDSMITH, JOHN R., M.D.-Medical Epidemiologist, Health and Welfare Agency, California State Department of Health, Berkeley, Calif.
- HIGGINS, IAN T. T., M.D.-Professor of Epidemiology, School of Public Health, University of Michigan, Ann Arbor, Mich.
- HOFFMAN, DIETRICH, Ph. D.-Chief, Division of Environmental Carcinogenesis, American Health Foundation, New York. N.Y.
- KELLER, ANDREW Z., D.M.D.-Chief, Epidemiologic Studies Section, Veterans Administration Central Office, Washington, D.C.
- KRUMHOLZ, RICHARD A., M.D.-Medical Director, Institute of Respiratory Diseases, Kettering Medical Center, Kettering, Ohio.
- LENFANT, CLAUDE, M.D.-Director, Division of Lung Diseases, National Heart and Lung Institute, National Institutes of Health, Bethesda, Md.
- McLEAN, Ross, M.D.-Professor of Medicine, Bowman Gray School of Medicine, Wake Forest University, Winston-Salem, N.C.
- MCMILLAN, GARDNER C., M.D.-Associate Director, Etiology of Arteriosclerosis and Hypertension, Division of Heart and Vascular Diseases, National Institutes of Health, Bethesda, Md.
- NETTESHEIM, PAUL, M.D.-Group Leader, Respiratory Carcinogenesis, Biology Division, Oak Ridge National Laboratory, Oak Ridge, Tenn.
- PAFFENBARGER, RALPH S., JR., M.D.-Chief, Epidemiology Section, Bureau of Adult Health and Chronic Diseases, California State Department of Public Health, Berkeley, Calif.
- PETTY, THOMAS L., M.D.-Associate Professor of Medicine and Head, Division of Pulmonary Diseases, University of Colorado Medical Center, Denver, Colo.
- RAUSCHER, FRANK J., M.D.-Director, National Cancer Institute, National Institutes of Health, Bethesda, Md.
- RENZETTI, ATTILIO D., JR., M.D.-Professor of Medicine, Pulmonary Disease Division, University of Utah Medical Center, Salt Lake City, Utah.
- SAFFIOTTI, UMBERTO, M.D.-Associate Scientific Director for Carcinogenesis, Division of Cancer Cause and Prevention, National Cancer Institute, National Institutes of Health, Bethesda, Md.
- SCHUMAN, LEONARD M., M.D.-Professor and Head, Division of Epidemiology, School of Public Health, University of Minnesota, Minneapolis, Minn.
- SHIMKIN, MICHAEL B., M.D.-Professor of Community Medicine and Oncology, Department of Community Medicine, School of Medicine, University of California, La Jolla, Calif.
- WYNDER, ERNEST L., M.D.-President, American Health Foundation, New York, N.Y.

The following additional staff members of the National Clearinghouse for Smoking and Health contributed to the preparation of this report: Richard H. Amacher, Elaine Bratic, Emil Corwin, Lillian Davis, Sandy Harris, Gertrude P. Herrin, Nancy S. Johnston, Theresa Klotz, Mary Mitchell, Donald R. Shopland, Kathleen H. Smith, and Elsie Van Valkenburg.

xi

# CHAPTER 1

Page

## CARDIOVASCULAR DISEASES

CORONARY HEART DISEASE (CHD) Introduction \_\_\_\_\_ 3 Epidemiologic and Autopsy Studies 4 I. Studies in Men Demonstrating a Relationship Between CHD and Smoking \_\_\_\_\_ 4 II. Studies Failing to Demonstrate a Definite Relationship Between Smoking and CHD \_\_\_\_\_ 8 III. Studies in Women Relating CHD and 9 Smoking Carbon Monoxide (CO) 10 Introduction \_\_\_\_\_ Epidemiologic Studies 11 Experimental Studies in Man 11 Nicotine \_\_\_\_\_ 13 Experimental Studies 13 PERIPHERAL VASCULAR DISEASE 14 Epidemiologic Studies 14 Experimental Studies 16 CEREBROVASCULAR DISEASE (CVD) ..... 16 Epidemiologic Studies 16 CIGARETTE SMOKING AND ASSOCIATED CHD 17 RISK FACTORS THROMBOSIS 18 SUMMARY OF RECENT CARDIOVASCULAR FINDINGS 19 CARDIOVASCULAR DISEASE REFERENCES ... 19 CARDIOVASCULAR DISEASE SUPPLEMENTAL 22 REFERENCES 1

## List of Figures

tricular presence Bars sho	y for men with and without ven- premature beats (VPB), according to or absence of smoking as a risk factor. ow percentages of men who died during period	5
brain in	odds of developing atherothrombotic farction (ABI), coronary heart disease or intermittent claudication (IC) ac- to levels of cigarette smoking	15
Figure 3.—Serum and non	cholesterol levels of cigarette smokers smokers in the Belgian military service	18

## List of Tables

Table 1.—1958 serum cholesterol, diastolic blood pressure, cigarette smoking status, and 12-year mortal- ity—cohort of 903 men, age 40 to 59 in 1958, free of evidence of organ system disease and ECG abnormalities and followed long-term with- out systematic intervention. Peoples Gas Com- pany Study, 1958 to 1970	7
Table 2.—Cigarette smoking and sudden death from CHD         in women	10
Table 3.—Standardized multivariate regression coefficientsof intermittent claudication on various charac- teristics	15

# CHAPTER 1 CARDIOVASCULAR DISEASES

## CORONARY HEART DISEASE (CHD)

### Introduction

One million deaths per year are attributable to diseases of the cardiovascular system in the United States. Arteriosclerotic cardiovascular disease (ASCVD) is the leading cause of death in this country, accounting for greater than 50 percent of annual deaths; coronary heart disease (CHD) alone is responsible for 600,000 deaths per year. Cigarette smoking, hypercholesterolemia, and hypertension have been identified as major risk factors for the development of CHD.

Epidemiologic, autopsy, and experimental evidence presented in past editions of this report (1964, 1967, 1968, 1969, 1971, 1972, 1973) support a causal relationship between cigarette smoking and cardiovascular morbidity and mortality, as summarized below:

1. Both retrospective and prospective epidemiologic studies have demonstrated a strong relationship between cigarette smoking and increased CHD morbidity and mortality, with approximately a twofold higher risk of dying from CHD for all male cigarette smokers compared to nonsmokers.

2. A dose-response relationship has been demonstrated between cigarette smoking and CHD morbidity and mortality in men.

3. Cigarette smoking acts both independently of and synergistically with the other two major risk factors to produce these effects on CHD morbidity and mortality.

4. The above relationships between cigarette smoking and CHD morbidity and mortality have been demonstrated in Black and Asian, as well as Caucasian, populations.

5. The relative importance of cigarette smoking in the development of CHD in young men (less than 50 years old) is greater than that for any other risk factor.

6. Most prospective and retrospective studies suggest that pipe and cigar smokers exhibit a slightly higher risk of development of CHD than nonsmokers (but a significantly lower risk than cigarette smokers), while some studies demonstrate no such relationship.

7. Prospective epidemiologic studies document that cessation of cigarette smoking results in reduced mortality from CHD.

8. Autopsy studies reveal greater frequency and severity of coronary and aortic atherosclerosis among cigarette smokers than nonsmokers; cigarette smokers have been reported to have greater myocardial arteriolar wall thickening at autopsy than nonsmokers.

9. Experimental evidence in humans suggests that cigarette smokers with preexistent angina have a greater impairment in cardiac work capacity than nonsmokers. The role of cigarette smoking in the etiology of angina is unclear.

10. Experimental studies on humans and animals have shown that the pathophysiologic changes commonly observed in patients with CHD may be aggravated by cigarette smoking; contributions from both nicotine and carbon monoxide have been demonstrated. In addition, some of the biochemical and anatomical abnormalities seen in CHD have been induced by cigarette smoke, carbon monoxide, and nicotine.

Most of the studies reviewed in the last year confirmed the knowledge of the relationship between cigarette smoking and CHD. A listing of these studies appears in a separate section of the Supplemental Bibliography. A number of studies extended the knowledge of the association between cigarette smoking and CHD, but several studies presented data which were either partially or wholly inconsistent with the known relationships; these two types of studies are reviewed below.

#### Epidemiologic and Autopsy Studies

I. Studies in Men Demonstrating a Relationship Between CHD and Smoking.

The Coronary Drug Project Research Group studied, by multivariate analysis, 2,035 survivors of myocardial infarction in a prospective investigation to determine the relationship of placebotreated premature beats and other known risk factors to sudden coronary deaths and total mortality (CV 12). Nonsmokers with ventricular premature beats (VPB) had a significantly higher total mortality than nonsmokers without VPBs (P < .05), and smokers with VPBs had a higher incidence of sudden coronary

deaths than smokers without VPBs (P <.01). Among patients without VPBs there was a significantly higher mortality rate in smokers compared to nonsmokers (P <.05). Even in the presence of VPBs, smokers had significantly higher total mortality (P <.05) than nonsmokers. A higher incidence of acute coronary deaths in smokers with VPBs compared to nonsmokers with VPBs was also found, but the difference was not statistically significant (P  $\sim$ .08). Thus, in survivors of myocardial infarction, smoking was associated with a significantly increased mortality, and when complicated by the presence of ventricular premature beats, resulted in an incidence of sudden death greater than the sum of the mortality from sudden death attributed to either risk factor (cigarette smoking or VPB) alone (figure 1). In this study, "lethal interactions" of this nature were found only for smoking, digitalis therapy, cardiac enlargement, and heart failure. These results indicate that cigarette smoking is an

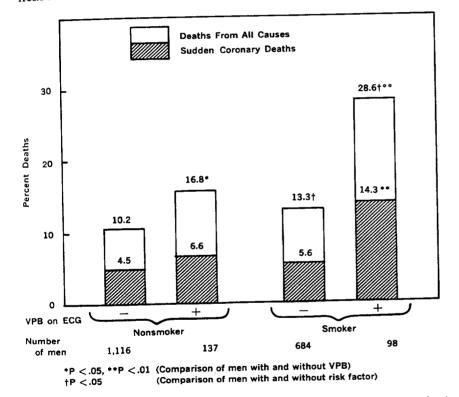


FIGURE 1.—Mortality for men with and without ventricular premature beats (VPB), according to presence or absence of smoking as a risk factor. Bars show percentages of men who died during 3-year period.

SOURCE : Coronary Drug Project Research Group (CV12).

important risk factor in the occurrence of sudden death as well as death from all causes among patients with known CHD.

In a recent article, Mennotti and Puddu (CV 26) reported on the 10-year follow-up data of the 1,717 men between the ages of 40 and 59 who were part of the Seven Countries Study. Whereas at five years, no relation could be found between the incidence of CHD and cigarette smoking, the 10-year follow-up data revealed a correlation between cigarette smoking and CHD, with a relative risk of 1.30–1.62 for smokers of greater than 10 cigarettes per day; the relative risk varied with the stringency of criteria for diagnosis of CHD and the degree of smoking. In these two populations, the incidence of CHD was far below that found in the United States, yet the current data suggest that cigarette smoking is a significant risk factor in the development of CHD in Italy.

With regard to the relative risks of the various risk factors, analysis of the 12-year follow-up data from The Peoples Gas Company Study (CV 31) revealed that in the cohort of 903 men free of CHD at the initial examination, the risk factor which was associated with the highest 12-year mortality from all causes was cigarette smoking, whether alone or in combination with the other risk factors (table 1). For all "CVR" (cardiovascular-renal), sudden, and CHD deaths there was a trend toward increased mortality in the smokers, but the total number of cases in each category was small.

Carlson and Bottiger (CV 10), in the Stockholm Prospective Study, examined 3,168 men and found that, over a 9-year followup period, the development of fatal and nonfatal myocardial infarction and other coronary deaths was related to cigarette smoking, elevated serum cholesterol, and elevated serum triglyceride concentrations. The incidence of new events of ischemic heart disease was significantly higher for all smokers (P < .01) and for smokers less than 60 years old (P < .001) compared to nonsmokers. Smokers aged 35 to 60 had significantly higher serum cholesterol and triglyceride levels, and higher blood pressure readings than nonsmokers.

In terms of CHD morbidity and mortality, cigarette smoking exerts its most potent effect on men under 60. Blacket, et al. (CV 7), in a retrospective study of 70 men in New South Wales with CHD, diagnosed between the ages of 28 and 40, demonstrated that 27 percent of this "coronary group" smoked more than 30 cigarettes per day as compared with 11 percent of the controls (P <.001). A total of 23 percent of the coronary group smoked more than 40 cigarettes per day (P <.01).

				12-Year Mortality						
Serum Choles- terol*	Diastolic Blood Pressure*	Cigarette Smoking*	No. of Men	All causes	All CVR diseases	Sudder death		HD	St	roke
	NH	NH	208	15,† 69.9	2, 8.	1 0, 0	.0 2,	8.1	0,	0.0
NH	NH	NH	106	11, 80.4	5, 40.	2 1, 7	1.8 3,	21.8	1,	6.6
H		NH	40	3, 72.6	1, 23.	8 1, 28	3.8 1,	23.8	0,	0.0
NH	H		289	38, 135.3	17, 61.	3 6, 2	1.1 13,	46.5	4,	14.7
NH	NH	H	34	4, 83.9	1, 20.	-	0.0 1,	20.8	0,	0.0
н	H	NH	154	26, 172.2		•	4.8 10,	63.5	4,	26.6
н	NH	н			2, 42.		2.4 1,	22.4	1,	19.7
NH	н	H	40	-,			6.8 8,	76.4	1,	41.6
H	н	н	32	10, 319.8	-	_	8.7 17,	39.4	5,	11.2
1 only b	nigh		435	52, 118.0	•			53.5	5,	20.4
Any 2 c	only high		228	38, 162.8						22.2
	or all 3 high		260	48, 182.2			5.3 15,	57.6	6,	
All			903	115, 124.1	47, 51	.8 17, 1	9.3 34,	87.7	11,	11.7

TABLE 1.—1958 serum cholesterol, diastolic blood pressure, cigarette smoking status, and 12-year mortality—cohort of 903 men, age 40 to 59 in 1958, free of evidence of organ system disease and ECG abnormalities and followed long-term without systematic intervention. Peoples Gas Company Study, 1958 to 1970.

<sup>0</sup>NH, not high; H, high for serum cholesterel, ≥259 mg/dl at entry (1958); for diastolic blood pressure, ≥90 mm Hg at entry (1958); and for eigarette smoking, ≥19 eigarettes/day at entry (1958).

+Number of deaths.

Age-adjusted death rate/1000.

SOURCE: Stamler, J., et al. (CV \$1)

The Boston Collaborative Drug Surveillance Program conducted a retrospective study on the prevalence of coffee drinking and cigarette smoking in 276 patients with a diagnosis of acute myocardial infarction  $(CV \ 8)$  and another study on 440 patients with acute MIs  $(CV \ 21)$  comparing these patients with hospitalized controls. On the basis of their data, they suggested that the association between coffee drinking and acute myocardial infarction was stronger than that between cigarette smoking and acute MI. There was observed an almost twofold risk of developing acute MI in noncoffee drinking patients who currently smoked more than 1 pack per day as compared with noncoffee drinking nonsmokers.

Hrubec (CV 20) reviewed data from the veteran twin panel of The National Research Council on patients with angina pectoris diagnosed by questionnaire, and found no significant correlation between coffee consumption and angina, except in the group smoking more than  $1\frac{1}{2}$  packs of cigarettes per day (P <.03). There was a significant relationship (P <.05) between cigarette smoking of any magnitude and the presence of angina.

II. Studies Failing to Demonstrate a Definite Relationship Between Smoking and CHD.

Cotton, et al. (CV 13), in a retrospective study, examined 91 men with a past history of myocardial infarction (4 months to 10 years). Case material was obtained from the files of two referring physicians in England, and controls were chosen from a regional transfusion service. These workers found no increased prevalence of MI among current smokers, but did report a significantly increased prevalence of MI in men with a past history of smoking (P <.001). The authors concluded that the lack of significant difference between the patients and controls in their "current" smoking habits ". . . probably reflects the fact that some of the patients gave up smoking or reduced the amount smoked after their coronary attacks."

Durakovic and Saric (CV 15), in a retrospective study of 998 Yugoslavian industrial employees, found no statistically significant correlation between cigarette consumption and the prevalence of angina pectoris.

Malhotra (CV 25) found no difference between current smoking habits in 44 patients with myocardial infarction and 88 hospitalized age- and sex-matched controls in an Indian population. A significant difference was found between cases and nonhospitalized healthy controls (P = .02).

Bruschke, et al. (CV 9) reported follow-up from 5 to 9 years after coronary arteriography of 590 consecutive patients with

significant coronary artery obstructive disease, and found a higher mortality rate in smokers compared to nonsmokers, but the difference was not statistically significant.

In New Guinea, Sinnett and Whyte (CV 29) reported a very low prevalence of CHD in a rural tribal area. The incidence of other known coronary risk factors was low, but tobacco was smoked by 73 percent and 20 percent of males and females, respectively. However, the authors emphasized that the tobacco leaf is dried and rolled into a bamboo pipe at least 6 inches long "and the smoke is not inhaled."

De Soldati, et al. (CV 14) conducted a retrospective study on 66 patients with recurrent myocardial infarction in Buenos Aires, and found a statistically significant correlation between cigarette smoking and recurrent myocardial infarction, but also reported that the nonsmokers had a significantly shorter interval between infarctions than the moderate or heavy smokers.

## III. Studies in Women Relating CHD and Smoking.

Most of the studies on the relation between the various risk factors and CHD morbidity and mortality have been done with male populations. Data from large-scale studies have shown a relationship between CHD mortality and smoking in women. In a recent retrospective series of 182 women who died suddenly and unexpectedly, Spain, et al. (CV 30) reported a significant correlation between cigarette smoking and sudden death attributed to CHD. In this study, there were 29 CHD-related deaths. There was a significantly greater number of nonsmokers dying of non-CHD causes than of CHD (P <.01) (table 2). In addition, 62 percent of the women dying suddenly from CHD smoked greater than 1 pack per day, as opposed to 28 percent of the control group composed of women dying suddenly of other causes (P <.01). In the CHD group, there was an inverse relationship between the degree of cigarette consumption and mean age at death, i.e., heavy smokers died of CHD at an earlier age than nonsmokers. The statistical significance of this observation was not recorded. The authors reported that the mean age at the time of sudden death for the entire group of 182 women was 19 years less for heavy smokers compared to nonsmokers. The authors also reported that in their autopsy populations the male:female mortality ratio for sudden death due to CHD was 11:1 for nonsmokers and  $\sim 3.8:1$  for all smokers.

# TABLE 2.—Cigarette smoking and sudden death from CHD in women

		CHD sudden death		
	Population* Number/percent	Number/percent	Mean age/range	
Smoking habits Nonsmoker <20 cigarettes/day ≥20 cigarettes/day Total	Nonsmoker $81/53$ $<20$ cigarettes/day $29/19$ $\geq 20$ cigarettes/day $43/28$ $152/100$		67/60-75 55/52-61 48/32-58 54/32-75	

\*All deaths exclusive of CHD. SOURCE: Spain, D. M., et al. (CV 30).

Wink and Hager (CV 35), in a retrospective study of 10 premenopausal women with myocardial infarction, showed that there was a significantly higher incidence of cigarette smoking in this group of women than in postmenopausal women with acute myocardial infarction seen in the same clinic (P <.001).

## CARBON MONOXIDE (CO)

#### Introduction

The importance of the effects of low levels of exposure to carbon monoxide on the pathophysiology of CHD is well recognized (1967, 1968, 1969, 1971, 1972, 1973).

It is known that the gas phase of cigarette smoke contains approximately 1 to 5 percent CO and that the concentration of CO increases as the cigarette burns down. Heavy cigarette smokers develop significantly higher COHb concentrations than nonsmokers, reaching levels of 4 to 15 percent. Arterial hypoxemia may develop following CO exposure, and myocardial metabolism may be significantly altered under the conditions of CO exposure, thus limiting myocardial work capacity. A significant decrease in exercise performance in patients with angina has been induced by smoking non-nicotine cigarettes, with increases of carboxyhemoglobin concentrations to approximately 8 percent. Some of the mechanisms responsible for these effects have been reviewed in previous editions of this report.

In experimental studies, CO increases coronary flow and heart rate in normal subjects, increases oxygen debt, and results in myocardial hypoxia. Carbon monoxide has also been implicated by some workers as an etiologic factor in the development of atherosclerotic lesions. Recent studies have contributed significantly to our understanding of the role of CO in the development and pathophysiology of CHD.

## Epidemiologic Studies

Wald, et al. (CV 34) found, in cross-sectional analysis of 950 Danish smokers, a correlation between the development of atherosclerotic diseases and carboxyhemoglobin levels. They concluded that COHb levels were better indicators than smoking history of a person's risk of developing ASCVD, including CHD. The heavy smokers had a higher prevalence of ASCVD than the nil and light smokers combined (P <.001). Only 8 of the 58 subjects had a past history of myocardial infarction.

## Experimental Studies in Man

Aronow, et al. (CV 3) studied the effect of carbon monoxide exposure on myocardial work capacity and angina. Ten men with known CHD and angina, aged 40 to 56, who were exposed to heavy morning freeway traffic in Los Angeles for 90 minutes, performed cardiopulmonary tests in the pre-exposure, immediate post-exposure, and 2-hour post-exposure states. Each man served as his own control by breathing purified compressed air on a similar 90-minute excursion in heavy morning traffic. After breathing the freeway air, all 10 men developed marked increases in expired-air carbon monoxide levels (P <.001), and arterial carboxyhemoglobin levels (P <.001), both immediately and at 2 hours post-exposure. No differences were found in these parameters when the patients breathed compressed air. The mean exercise performance of the 10 men was significantly impaired in the immediate post-exposure period (P <.001) and also at 2 hours post-exposure (P <.05). The mean exercise performance was significantly increased from the immediate post-exposure period to the 2-hour post-exposure period (P <.05), corresponding to significant decreases in mean expired CO and percent COHb at 2-hours post-exposure. Significant decreases in heart rate (P <.001), systolic blood pressure (P <.01), and the product of the systolic blood pressure times the heart rate (P <.001) developed in relation to the onset of angina in the immediate postexposure period, and significant decreases were noted at the time of onset of angina at the 2-hour post-exposure periods for heart rate (P <.001) and the BP x HR product (P <.001). No significant differences in any of these values were found when the patients breathed compressed air. Three of the 10 patients developed ischemic ST segment depression during the ride of carbon monoxide exposure; none of the 10 patients developed such changes during exposure to compressed air. As the BP x HR product is one measure of cardiac work capacity, these results strongly suggest that "less work can be done before the onset of

exercise-induced angina in patients with elevated carboxyhemoglobin levels" (as manifested by diminution of both cardiac work measurements and actual exercise performances). Pollutants other than carbon monoxide may have contributed to the findings in this study.

Using a double-blind design, Aronow and Isbell (CV 4) studied the effects of the administration of purified CO and purified compressed air on 10 men with stable angina. All the subjects were nonsmokers. Administration of the compressed air for 2 hours resulted in a significant decrease of venous COHb (P <.001) from a mean of 1.07 percent to 0.77 percent and no significant changes in mean exercise time until onset of angina, systolic blood pressure (BP), heart rate (HR), or the BP x HR product. Administration of 50 p.p.m. CO for 2 hours resulted in a significant increase in venous COHb (P <.001) from a mean of 1.03 percent to 2.68 percent, and significant decreases in mean exercise time until onset of angina (P <.001) systolic blood pressure, heart rate, and the BP x HR product at the time of angina (P <.001). It is important to note that the levels of carboxyhemoglobin observed in the groups of patients from these two studies were below those frequently attained by cigarette smokers.

In a related study, Fortuin, et al. (CV 1, 2, 16) analyzed midand post-exercise ECG changes in "normal" subjects and patients with stable angina before and after exposure to purified CO. In the "normal" subjects, venous COHb concentrations of 5.7 to 7.1 percent were obtained, and exercise performance, as measured by time period of exercise before attaining a specified heart rate, was significantly impaired in both young (P <.005) and middle-aged subjects (P <.01). Seven of the 26 older "normal" subjects demonstrated some abnormality in their ECGs at some stage in the study, and all of these ECG changes (including ST segment abnormalities and arrhythmias) were exaggerated after CO exposure. In the 10 patients with stable angina, venous COHb levels were raised to 2.9 and 4.5 percent after exposure to 50 and 100 p.p.m. CO, respectively. The mean duration of exercise before the onset of anginal pain was significantly shortened following CO exposure at both dose levels (P <.005), ST segment depression was deeper in 5 of 10 patients, and, in general, had an earlier onset and longer duration after CO exposure. In addition, duration of pain was significantly lengthened with exposure levels of 100 p.p.m. (P <.01). These studies lend further support to the concept that CO exposure resulting in mild to moderate elevations in COHb concentrations may exacerbate exercise-

induced myocardial ischemia in persons with preexisting clinical or subclinical coronary heart disease.

#### NICOTINE

Nicotine has been found to increase heart rate, blood pressure, cardiac output, stroke volume, and velocity of myocardial contraction. The cardiovascular effects of nicotine has been summarized in The Health Consequences of Smoking (1971). Experimental evidence suggests that these effects are mediated through release of catecholamines from sympathetic ganglia and myocardial chromaffin tissue, and that sympathetic ganglionic blockers inhibit these effects. There may also be neurogenic components to the cardiovascular effects of nicotine, as well as effects on regional coronary perfusion.

## Experimental Studies

Bizzi, et al.  $(CV \ 6)$  studied the effects of nicotine on adipose tissue in the rat. Rats were administered nicotine intraperitoneally and subcutaneously, and the responses of plasma free fatty acids (FFA) and in vitro lipolysis were observed. Intraperitoneal nicotine tartrate (NT) caused a transient rise in FFA, and subcutaneous NT in 1 percent carboxymethylcellulose also resulted in a rise in plasma FFA in a dose-response relationship. Administration of the vehicle alone as a control was not performed. Inhibitors of lipolysis (including beta blockers) inhibited this stimulatory effect of nicotine on plasma FFA. Of particular note was that in adrenalectomized rats, NT failed to elevate plasma FFA, but did so when corticosterone was administered before sacrifice.

In vitro, NT added to a medium containing adipose tissue did not result in enhanced release of FFA into the medium, thereby implying an indirect effect of NT through enhanced catecholamine secretion as seen in the in vivo situation. Neither acute nor chronic doses of NT resulted in elevated tissue triglyceride concentrations.

These results confirm previous evidence of nicotine's ability, both acutely and chronically, to elevate plasma FFA, this action being mediated through enhanced catecholamine secretion. The new findings concerning the role of adrenocorticoids are of uncertain significance. The precise role of elevated FFAs in atherogenesis remains to be elucidated.

#### PERIPHERAL VASCULAR DISEASE

A number of retrospective studies have implicated cigarette smoking as one of the major risk factors in the development and progression of peripheral atherosclerosis, arteriosclerosis obliterans (ASO) and thromboangiitis obliterans (TAO). The patency of peripheral bypass grafts may also be adversely affected by cigarette smoking.

The increased incidence of peripheral vascular disease associated with smoking may be in part due to elevated COHb levels. Experimental data suggest that cigarette smoking may chronically decrease peripheral flow capacity and acutely result in closure of precapillary sphincters, vasoconstriction, and decreased blood flow in human connective tissue in vivo.

Recent prospective and retrospective epidemiologic evidence, as well as experimental data add to our knowledge of the association between cigarette smoking and peripheral vascular disease.

#### Epidemiologic Studies

The 16-year follow-up data of the Framingham Study (CV 18) revealed strong relationships between cigarette smoking and the development of the three major manifestations of atherosclerosis: CHD, atherosclerotic brain infarction (ABI), and intermittent claudication (figure 2). The only exception to this was the absence of correlation between cigarette smoking and ABI in women, but for CHD deaths, MI, coronary insufficiency, and intermittent claudication, the correlations were as strong in women as in men. It appears that cigarette smoking is one of the major risk factors in the development of intermittent claudication (table 3) (CV 24). A higher total incidence over the 16 years of follow-up and a higher annual incidence of intermittent claudication occurred in smokers than in nonsmokers, the latter statistically significant for all age groups of both sexes. When the other risk factors were controlled for utilizing multivariate analysis, the effect of smoking became even more pronounced.

In a retrospective study of 100 patients with peripheral vascular disease evaluated by peripheral angiography and selective coronary angiography, Tomatis, et al.  $(CV \ 32)$  found that 98 percent of patients with aortoiliac disease, 91 percent of those with femoropopliteal disease, and 93 percent with abdominal aortic aneurysms had a history of smoking.

In a population of nondiabetic smokers with evidence of peripheral vascular disease, Linhart, in Astrup, et al. (CV 5), found

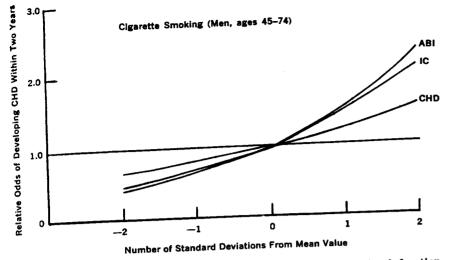


FIGURE 2.—Relative odds of developing atherothrombotic brain infarction (ABI), coronary heart disease (CHD), or intermittent claudication (IC) according to levels of cigarette smoking.

SOURCE : Gordon, T., Kannel, W. B. (CV 18).

	3.—Standardized	multivariate	regression	coefficients	of
TABLE	3.—Standaraized intermittent claudi		minun abarac	teristics	
	intermittent claudi	cation for var	rious churuc		
•	intermittent count				

		Regression c	efficient	
Characteristic	Age 45-54	Age 55-64	Age 65-74	Mean (and standard error)
Men Cigarettes/day Glucose intolerance Serum cholesterol Systolic blood pressure Left ventricular hypertrophy (ECG)	0.362 0.323 0.303 0.105 0.118	0.618 0.410 0.314 0.318 0.016	$0.016 \\ -0.115 \\ -0.103 \\ -0.412 \\ 0.231$	$\begin{array}{cccc} 0.451 & (0.115) \\ 0.351 & (0.075) \\ 0.259 & (0.092) \\ 0.178 & (0.107) \\ 0.080 & (0.087) \end{array}$
Women Cigarettes/day Glucose intolerance Serum cholesterol Systolic blood pressure Left ventricular hypertrophy (ECG)	0.731 0.404 0.540 0.242	0.270 0.442 0.286 0.247 0.223	0.462 0.232 0.113 0.420 0.304	0.405 (0.126 0.390 (0.101 0.334 (0.096 0.356 (0.136 0.247 (0.097

Note: Incidence of intermittent claudication:

	45-54	65-64	65-74
Men	20	45	15
Men			10

Women 5 21 12 SOURCE: Kannel, W. B., Shurtleff, D. (CV 24).

a significant correlation between frequency of severe intermittent claudication and consumption of greater than 15 cigarettes per day (P <.01). There was no difference between these heavy smokers and the other smokers for development of gangrene, nor did development of claudication vary with number of years smoking or total number of lifetime cigarettes consumed. Of his 112 patients, 57 stopped smoking after initial diagnosis and treatment, and subsequent progress of their claudication was retarded with no fresh gangrene developing in any of these subjects. The 55 patients who continued smoking suffered from the same rate of complications as seen before treatment.

## Experimental Studies

Goldman, et al. (CV 17) reported that the amount of heat loss from the hands of 10 normal subjects was found to be significantly less on exposure to cold after subjects smoked two cigarettes, when compared to the control state (P <.05). Smoking exerted no effect on heat loss from the feet of these subjects. These results corroborate previous reports of the vasoconstrictive effects of smoking on the peripheral vasculature. The differences in heat loss between upper and lower extremities were explained by differences in reactivity to vasomotor stimuli, differences in total blood flow, and greater vasoconstrictor tone in the lower extremity.

## CEREBROVASCULAR DISEASE (CVD)

Retrospective studies have revealed a correlation between cigarette smoking and morbidity and mortality from CVD in men. No correlation has been found previously for women.

Acutely, cigarette smoking has been reported to increase cerebral flow and decrease cerebrovascular resistance. The exact role of cigarette smoking in the pathogenesis of CVD is unclear. Recent studies are summarized below:

## Epidemiologic Studies

Data from a restrospective series of 598 nonpregnant women, ages 15 to 44, with a diagnosis of stroke (CV 11) revealed that 73 percent of the women with strokes were cigarette smokers as opposed to 43.4 percent of the nonhospitalized control group (P <.001) and 60 percent of the hospitalized control group (P <.001). The combined effect on thrombotic episodes in this study population of both smoking and oral contraceptives was greater than that exerted by the use of oral contraceptives alone. It was concluded that cigarette smoking contributes significantly to the development of stroke in women, and enhances the effect of oral contraceptives on the development of thrombotic cerebrovascular events.

Analysis of the 16-year follow-up data of the Framingham study  $(CV \ 23)$  revealed an increased risk of ABI attributable to smoking in men, with a sixfold excess risk in male smokers aged 45 to 54. The numbers of cases are still too small to draw any firm conclusions from the data. No correlation between smoking and cerebrovascular events was found in women.

In a prospective study of 3,991 longshoremen followed for 18 years, Paffenbarger (CV 28) found no correlation between fatal stroke and cigarette consumption. Included in the study group were 59 cases (from a total of 132) of intracerebral hemorrhage.

# CIGARETTE SMOKING AND ASSOCIATED CHD RISK FACTORS

There is conflicting evidence concerning the role of cigarette smoking in the chronic elevation of serum lipids. Results from studies of the acute effects of smoking on blood lipids, including FFA, cholesterol, and triglycerides, have also been contradictory.

A negative correlation between cigarette smoking and mean systolic and diastolic blood pressures has been shown in some studies and not others. This apparent correlation has been explained by the negative association between smoking and relative weight.

Recent contributions in this field are summarized below:

In a retrospective study of 42,804 military men in Belgium (CV 33), multiple regression analysis revealed that in all age groups smokers of greater than 20 cigarettes per day had a higher serum cholesterol than nonsmokers. This finding was of statistical significance in age groups 20 to 29 (P <.01), 30 to 39 (P <.001), and 40 to 49 (P <.01); i.e., the years of greatest risk of CHD for the combination of hypercholesterolemia and cigarette smoking (figure 3).

Mundy and Cutforth (CV 27) studied 85 patients with myocardial infarctions who had survived their infarctions for at least six months. They found no correlation between "lipid levels" and smoking. Only lipoprotein electrophoretic abnormalities were reported, although the authors stated that serum cholesterols and triglycerides were determined.

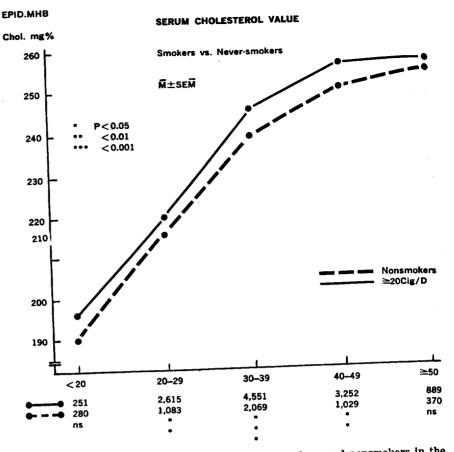


FIGURE 3.—Serum cholesterol levels of cigarette smokers and nonsmokers in the Belgian military service.

SOURCE : Van Houte, O., Kesteloot, H. (CV 33).

In a prospective study of 10,000 male Israeli civil service workers, aged 40 and up, Kahn, et al. (CV 22) found a positive relationship between smoking habits at the start of the study and the incidence of hypertension over a 5-year follow-up period (P <.01).

## THROMBOSIS

The role of cigarette smoking in promoting thrombosis has not been well defined. Hawkins (CV 19) conducted experiments on platelet functions of 30 healthy men and found that the biphasic electrophoretic mobility change of platelets was altered immediately after smoking and returned to normal at 15 minutes.

Whole blood coagulation (P <.05), rates of initial clot formation, maximum clot tensile strength (P <.05), and clot retraction were all altered in the smokers in the direction of favoring hypercoagulability as compared with nonsmokers, but were not altered further in the smokers either immediately or 15 minutes after smoking one cigarette.

# SUMMARY OF RECENT CARDIOVASCULAR FINDINGS

- 1. Data from recent epidemiologic studies suggest that cigarette smoking acts independently of and in conjunction with certain cardiac arrhythmias to increase the risk of mortality from coronary heart disease in men. Smokers also have a greater probability of dying from CHD at an earlier age than nonsmokers.
- 2. New epidemiologic data suggest that women who smoke cigarettes have a greater risk of sudden death from CHD than do nonsmoking women.
- 3. The results of experimental studies demonstrate that the elevated levels of carboxyhemoglobin frequently seen in smokers may result in significantly decreased cardiac work performance and precipitation of ischemic electrocardiographic changes and arrhythmias in patients with clinical and subclinical CHD. Carboxyhemoglobin levels may be of value in determining a person's risk of developing arteriosclerotic cardiovascular disease.
- 4. Findings from experimental studies confirm that nicotine acts indirectly to cause elevations of plasma FFAs. The relative role of sympathetic versus adrenocortical stimulation of the rise in FFAs remains to be determined.
- 5. Epidemiologic data reveal strong associations between cigarette smoking and development of peripheral vascular disease.
- 6. Data from epidemiologic studies support a strong association between atherosclerotic brain infarction and cigarette smoking in premenopausal women and in men of all ages. No association between ABI and smoking has yet been demonstrated in menopausal women.

## CARDIOVASCULAR DISEASE REFERENCES

- ANDERSON, E. W., ANDELMAN, R. F., STRAUCH, J. M., FORTUIN, N. J., KNELSON, J. H. Effect of low-level carbon monoxide exposure on onset and duration of angina pectoris. A study in ten patients with ischemic heart disease. Annals of Internal Medicine 79(1) : 46-50, July 1973.
  - 19

- ANDERSON, E. W., STRAUCH, J. M., ANDELMAN, R. J., FORTUIN, N. J., KNELSON, J. H. Effects of low level carbon monoxide exposure on human cardiac function. II. Subjects with angina pectoris. Preliminary paper—Environmental Protection Agency with the C. V. Richardson Laboratory. November 24, 1972.
- ARONOW, W. S., HARRIS, C. H., ISBELL, M. W., ROKAW, S. N., IMPARATO, B. Effect of freeway travel on angina pectoris. Annals of Internal Medicine 77(5): 669-676, November 1972.
- ARONOW, W. S., ISBELL, M. W. Carbon monoxide effect on exerciseinduced angina pectoris. Annals of Internal Medicine 79(3): 392-395, September 1973.
- 5. ASTRUP, P., et al. Exercise and smoking. IN: Wolf, S. (Editor). The Artery and the Process of Arteriosclerosis: Measurement and Modification. The second half of the proceedings of an interdisciplinary conference on fundamental data on reactions of vascular tissue in man. Lindau, West Germany, April 19-25, 1970. New York, Plenum Press, 1972. pp. 119-149.
- BIZZI, A., TACCONI, M. T., MEDEA, A., GARATTINI, S. Some aspects of the effect of nicotine on plasma FFA and tissue triglycerides. Pharmacology 7(4): 216-224, 1972.
- BLACKET, R. B., LEELARTHAEPIN, B., PALMER, A. J., WOODHILL, J. M. Coronary heart disease in young men: A study of seventy patients with a critical review of etiological factors. Australian and New Zealand Journal of Medicine 3(1): 39-62, February 1973.
- 8. BOSTON COLLABORATIVE DRUG SURVEILLANCE PROGRAM. Coffee drinking and acute myocardial infarction. Lancet 2(7790) : 1278-1281, December 16, 1972.
- BRUSHKE, A. V. G., PROUDFIT, W. L., SONES, F. M., JR. Progress study of 590 consecutive nonsurgical cases of coronary disease followed 5-9 years. II. Ventriculographic and other correlations. Circulation 47(6): 1154-1163, June 1973.
- CARLSON, L. A., BOTTIGER, L. E. Ischaemic heart-disease in relation to fasting values of plasma triglycerides and cholesterol. Stockholm prospective study. Lancet 1(7756) : 865-868, April 22, 1972.
- COLLABORATIVE GROUP FOR THE STUDY OF STROKE IN YOUNG WOMEN. Oral contraception and increased risk of cerebral ischemia or thrombosis. New England Journal of Medicine 288(17): 871-878, April 26, 1973.
- CORONARY DRUG PROJECT RESEARCH GROUP. Prognostic importance of premature beats following myocardial infarction. Experience in the coronary drug project. Journal of the American Medical Association 223(10) : 1116-1124, March 5, 1973.
- COTTON, S. G., NIXON, J. M., CARPENTER, R. G., EVANS, D. W. Factors discriminating men with coronary heart disease from healthy controls. British Heart Journal 34(5): 458-464, May 1972.
- 14. DE SOLDATI, L., BARBIERO, O., CHUTLIAN, A., ROMAN, M. I., MATTIAUDA, J., BARREIRO, N. Factores Aterogenicos mas Comunes Observados en 66 Casos de Segundo Infarto de Miocardio. (The more common atherosclerotic factors observed in 66 cases of a second myocardial infarct.) Presna Medica Argentina 59(2): 71-74, January 1972.
- 15. DURAKOVIC, Z., SARIC, M. Odnos Pusenja Prema Koronarnoj Bolesti u Grupi Aktivnog Stanovnistva. (Smoking habit in relation to coronary
- 20

heart disease in a group of workers.) Arhiv za Higijenu Rada i Toksikologiju 22(4): 309-316, 1971.

- FORTUIN, N. J., ANDERSON, E. W., STRAUCH, J. M., KNELSON, J. N. Effects of low level carbon monoxide exposure on human cardiac function. I. Normal subjects. Preliminary paper—Environmental Protection Agency and the C. V. Richardson Laboratory. November 24, 1972.
- GOLDMAN, R. F., NEWMAN, R. W., WILSON, O. Effects of alcohol, hot drinks, or smoking on hand and foot heat loss. Acta Physiologica Scandinavica 87(4): 498-506, 1973.
- SCANDINAVICA OF (1). 190-000, 1910.
   18. GORDON, T., KANNEL, W. B. Predisposition to atherosclerosis in the head, heart, and legs. Journal of the American Medical Association 221(7): 661-666, August 14, 1972.
- HAWKINS, R. I. Smoking, platelets, and thrombosis. Nature 236(5348): 450-452, April 28, 1972.
- 20. HRUBEC, Z. Coffee drinking and ischaemic heart-disease. (Letter). Lancet 1(7802): 548, March 10, 1973.
- JICK, H., MIETTINEN, O. S., NEFF, R. K., SHAPIRO, S., HEINONEN, O. P., SLONE, D. Coffee and myocardial infarction. New England Journal of Medicine 289(2): 63-67, July 12, 1973.
- 22. KAHN, H. A., MEDALIE, J. H., NEUFELD, H. N., RISS, E., GOLDBOURT, U. The incidence of hypertension and associated factors: The Israel ischemic heart disease study. American Heart Journal 81 (2): 171-182, August 1972.
- KANNEL, W. B., GORDON, T., WOLF, P. A., MCNAMARA, P. Hemoglobin and the risk of cerebral infarction: The Framingham study. Stroke 3(4): 409-420, July-August 1972.
- 24. KANNEL, W. B., SHURTLEFF, D. The Framingham Study. Cigarettes and the development of intermittent claudication. Geriatrics 28(2) : 61-68, February 1973.
- 25. MALHOTRA, S. L. In search of causes of ischaemic heart disease. British Heart Journal 35(1) : 17-23, January 1973.
- MENOTTI, A., PUDDU, V. Epidemiology of coronary heart disease. A 10 years study in two Italian rural population groups. Acta Cardiologica 28(1) : 66-88, 1973.
- MUNDY, G. R., CUTFORTH, R. H. The relationship between serum lipid abnormalities and other major risk factors in myocardial infarction. Australian and New Zealand Journal of Medicine 2(1): 8-11, 1972.
- PAFFENBARGER, R. S., JR. Factors predisposing to fatal stroke in longshoremen. Preventive Medicine 1(4) : 522-528, December 1972.
- SINNETT, P. F., WHYTE, H. M. Epidemiological studies in a total highland population, Tukisenta, New Guinea. Cardiovascular disease and relevant clinical, electrocardiographic, radiological and biochemical findings. Journal of Chronic Diseases 26(5): 265-290, May 1973.
- SPAIN, D. M., SIEGEL, H., BRADESS, V. A. Women smokers and sudden death. The relationship of cigarette smoking to coronary disease. Journal of the American Medical Association 224(7) : 1005-1007, May 14, 1973.
- 31. STAMLER, J. BERKSON, D. M., LINDBERG, H. A. Risk factors: Their role in the etiology and pathogenesis of the atherosclerotic diseases. IN: Wissler, R. W. Geer, J. C. (Editors). The Pathogenesis of Athero-
  - 21

sclerosis. American Association of Pathologists and Bacteriologists, Williams and Wilkins, Baltimore, 1972. pp. 41-119.

- TOMATIS, L. A., FIERENS, E. E., VERBRUGGE, G. P. Evaluation of surgical risk in peripheral vascular disease by coronary artiography: A series of 100 cases. Surgery 71(3): 429-435, March 1972.
- VAN HOUTE, O., KESTELOOT, H. An epidemiological survey of risk factors for ischemic heart disease in 42,804 men. I. Serum cholesterol value. Acta Cardiologica 27(5) : 527-564, 1972.
- WALD, N., HOWARD, S., SMITH, P. G., KJELDSEN, K. Association between atherosclerotic diseases and carboxyhaemoglobin levels in tobacco smokers. British Medical Journal 1(5856) : 761-765, March 31, 1973.
- WINK, K., HAGER, W. Myokardinfarkt bei menstruierenden Frauen. (Myocardial infarction in pre-menopausal women.) Medizinische Klinik 67(11) : 364-372, March 17, 1972.

# CARDIOVASCULAR DISEASE SUPPLEMENTAL REFERENCES

#### Part I

(Articles which were reviewed but not discussed in the text, providing data confirming well-established relationships between smoking and cardiovascular disease.)

- 73-0400. ADAMS, J. D., ERICKSON, H. H., STONE, H. L. Myocardial metabolism during exposure to carbon monoxide in the conscious dog. Journal of Applied Physiology 34(2) : 238-242, February 1973.
- 72-1061. ALAUFOVIC, P. ET AL. Distribution of arteriosclerosis in various populations. IN : Wolf, S. (Editor). The Artery and the Process of Arteriosclerosis: Measurement and Modification. The second half of the proceedings of an interdisciplinary conference on fundamental data on reactions of vascular tissue in man. Lindau, West Germany, April 19-25. 1970. New York, Plenum Press, 1972. pp. 21-76.
- 73-0068. BADRAN, A. M., SOROUR, A. H. A retrospective study of some risk factors in the epidemiology of myocardial infarction in Egypt. Journal of the Egyptian Public Health Association 47(4) : 221-231, 1972.
- 73-0656. BARBADO HERNANDEZ, F. J., JADRAQUE, L. M., JIMENEZ, D. L., SIEBERT, M. F., ORTIZ VAZQUEZ, J. El infarto de miocardio juvenil. Revision de nuestra experiencia en la unidad coronaria. (Myocardial infarction among young people. A review of new results in a coronary unit.) Revista Clinica Espanola 129(2): 157-168, April 30, 1973.
- 72-0780. BARBORIAK, J. J., RIMM, A., TRISTANI, F. E., WALKER, J. R., LEPLEY, D., JR. Risk factors in patients undergoing aortocoronary bypass surgery. Journal of Thoracic and Cardiovascular Surgery 64(1): 92-97, July 1972.
- 73-0508. BOLLINGER, A., LICHTLEN, P., KAINDL, F., MANNHEIMER, E. Koinzidenzuntersuchungen bezüglich peripherer Arteriopathie und Koronarsklerose. (Coincidence study on peripheral arteriopathy

and coronary sclerosis.) Wiener Zeitschrift für Innere Medizin und ihre Grenzgebiete 53(9) : 455-456, 458-462, 1972.

- 73\_0071. Bötttiger, L. E., CARLSON, L. A. Stockholm Prospective Study II— Nio ars uppföljning. (Stockholm Prospective Study II—Nine year follow-up.) Lakartidningen 69(41): 4640-4644, October 4,
- 73-0072. BRÜCKERNOVÁ, O. Kuoření u dlouhodobě sledovanych nemocnych s is chemickou chorobou dolních končetin. (Smoking in a long-term follow-up study in patients with ischemic disease of the lower extremities.) Vnitřni Lékarství 18(6) : 537-541, 1972.
- 71-0362. CANO, J. P., CATALIN, J., BADRE, R., DUMAS, C., VIALA, A., GUIL-LERME, R. Détermination de la nicotine par chromatography en phase gazeuse. II. Application. (Determination of nicotine by chromatography in gaseous phase. II. Applications.) Annales Pharmaceutiques Francaises 28(11) : 633-640, 1970.
- 73-0319. CORELLI, F. Buerger's disease: Cigarette smoker disease may always be cured by medical therapy alone. Uselessness of operative treatment. Journal of Cardiovascular Surgery 14(1): 28-36, 1973.
- 73-0073. DAMM, G., TRAUMANN, K. J. Risikofaktoren und Arteriosklerosezeichen bei Diabetes mellitus. Rheographische Untersuchungen an 100 Diabetikern. (Risk factors and signs of arteriosclerosis in patients with diabetes mellitus. Rheographic examination of 100 diabetics.) Medizinische Klinik 67 (16) : 587-591, April 21, 1972.
- 73-0182. DELAHAYE, J. P., BESSET, C., TOUBOUL, P. Evolution spontanée et pronostic des arteriopathies athéroscléreuses des membres inférieurs. (Spontaneous evolution and prognosis of atherosclerotic arterial diseases of the lower limbs.) Archives des Maladies du Coeur et des Vaisseaux 63 (12, Supplement 1) : 64-78, 1970.
- 73-0323. DICK, T. B. S., STONE, M. C. Prevalence of three cardinal risk factors in a random sample of men and in patients with ischaemic heart disease. British Heart Journal 35(4): 381-385, April 1973.
- 72-0785. DÖRKEN, H. Zur Epidemiologie und Klinik des Herzinfarktes. (Epidemiology and clinical aspects of myocardial infarct.) Internist 13(8): 310-317, August 1972.
- 73-0513. EKBLOM, B., HUOT, R. Response to submaximal and maximal exercise at different levels of carboxyhemoglobin. Acta Physiologica Scandinavica 86(4): 474-482, 1972.
- 73-0325. FINGERLAND, A. Eliminace kouření v prevenci chorob kardiovaskulárních. (Elimination of smoking in the prevention of cardiovascular diseases.) Ceskoslovenské Zdravotnictví 29(8) : 312-320, 1972.
- 73-0342. GREEN, P. W. B., HAWKINS, B. S., IRVINE, W. T., JAMIESON, C. W. An assessment of above- and through-knee amputations. British Journal of Surgery 59(11): 873-875, November 1972.
- 72-0966. HALL, G. H. Effects of nicotine, carbon monoxide and tobacco smoke on regional blood flow in the cerebral cortex. European Journal of Pharmacology 19(3): 385-388, September 1972.
- 72-1110. HANSTEEN, V., LORENTSEN, E. Induced hypertension in the treatment of severe ischemia of the foot. Circulation 46(5): 976-982, November 1972.

- 73-0669. HIGGINS, I. T. T., LOCKSHIN, J. D., GILSON, J. C., COCHRANE, A. L., CAMPBELL, H., WATERS, W. E., FERRIS, B. G., JR., OH, M., HIGGINS, M. W. Coronary disease in Staveley, Derbyshire, with an international comparison with three towns in Marion County, West Virginia. Journal of Chronic Diseases 25 (10/11) : 567-580, November 1972.
- 73-0839. HILTGEN, M., GUERMONPREZ, J. L., BARRILLON, A., MAURICE, P., LENÈGRE, J. Relations entre le degré des lésions artérielles coronaires, la douleur cardique et les facteurs de risque dans 100 cardiopathies ischémiques explorées par cinéangiographie coronaire sélective. (Relationship between the degree of coronary artery lesions, cardiac pain and risk factors in 100 cases of ischaemic heart disease explored by selective coronary cineangiography.) Coeur et Médecine Interne 11(3). 521-533, July-September 1972.
- 73-0670. ISACSSON, S.-O. Calf blood flow and smoking. IN: TIBBLIN, G., Keys, A., Werkö, L. (Editors). Preventive Cardiology. Proceedings of an International Symposium, Skovde, Sweden, August 21, 1971. New York, John Wiley and Sons, 1972. pp. 171-179.
- 72-0668. JOUVE, A., SOMMER, A., AVIERINOS, C. Épidémiologie de l'atherosclérose coronarienne. Les enquêtes prospectives. (Epidemiology of coronary atherosclerosis. Prospective studies.) Gazette Médicale de France 79 (13) : 2045, 2046, 2049, 2050, April 7, 1972.
- 72-1112. KARVONEN, M. J. Sydän-ja verisuonitaudit—ehkäisy ja varhainen toteaminen. (Coronary heart disease—prevention and early diagnosis.) Suomen Lääkärilehti 27(1) : 76-82, 1972.
- 72-0535. KEYS, A., ARAVANIS, C., BLACKBURN, H., VAN BUCHEM, F. S. P., BUZINA, R., DJORDJEVIC, B. S., FIDANZA, F., KARVONEN, M. J., MENOTTI, A., PUDDU, V., TAYLOR, H. L. Coronary heart disease: Overweight and obesity as risk factors. Annals of Internal Medicine 77(1): 15-27, July 1972.
- 73-0081. KHACHADURIAN, A. K., RUBEIZ, G. A., SAWAYA, J. I. Coronary artery disease in the young. A study of risk factors in 100 consecutive cases in Lebanon. Lebanese Medical Journal 25(4): 253-267, 1972.
- 73-0329. KLENSCH, H., RANFT, C., HARRO, W. Die diagnostische Valenz einiger Risikofaktoren-Tests zur Früherkennung koronarer Erkrankungen. (The diagnostic value of several risk factor tests for early diagnosis of coronary diseases.) Zeitschrift für Kreislaufforschung 61(11) : 995-1003, November 1972.
- 73-0331. KYI, K. M., MING, C. K. An epidemiological study of ischaemic heart disease in the Rangoon General Hospital. Union of Burma Journal of Life Sciences 3(3): 337-341, 1970.
- 72-1116. LIGHTFOOT, N. F. Chronic carbon monoxide exposure. Proceedings of the Royal Society of Medicine 65(9): 16-17, September 1972.
- 73-0843. LITTLE, J. M., PETRITSI-JONES, D., ZYLSTRA, P., WILLIAMS, R., KERR, C. A survey of amputations for degenerative vascular disease. Medical Journal of Australia 1(7): 329-334, February 17, 1973.
- 72-0970. MARTELLI, A., PINELLI, G., MARIGNANI, A., RIMONDINI, S. L'Infarto del miocardio al di sotto dei 40 anni. (Studio clinico-elettrocardiografico su 22 casi). (Myocardial infarct in people under forty [Clinico-electrocardiographic study of 22 cases.]) Acta Gerontologica 22(3): 3-18, 1972.
- 24

- 72-1296. MIHAIL, A., POPESCU, P., RIZESCU, M., CARUNTU, M., BALAUTA, S. Influenta factorilor de risc si de agravare asupra evolutiei infarctului miocardic acut. (Risk factors that aggravate the evolution of acute myocardial infarction.) Medicina Interna 24(3): 291-303, March 1972.
- 73-0519. NEUFELD, H. N., MEDALIE, J. H., RISS, E., GOLDBOURDT, U. Selected findings of the Israeli ischemic heart disease study. Geriatrics 28 (2): 134-136, February 1973.
- 72-0387. NIMALASURIYA, A., WIMALARATNE, K. D. P. A clinico-pathological study of coronary heart disease in Ceylon. Ceylon Medical Journal 17(1): 86-90, June 1971.
- 72-1118. NUSSEL, E., HEHL, F. J. Rauchen und koronare Herzkrankheit. (Smoking and coronary heart disease.) Rehabilitation, Präventivmedizin, Physikalische Medizin, Sozialmedizin 25(1/2): 12-15, 1972.
- 72-1135. OSTAPOWICZ, G. Das sogenannte Raucherbein. (The so-called "smokers' leg".) Rehabilitation, Präventivmedizin, Physikalische Medizin, Sozialmedizin 25 (1/2): 20-21, 1972.
- 73-0848. PAULSON, O. B., PARVING, H. H., OLESEN, J., SKINHOJ, E. Influence of carbon monoxide and of hemodilution on cerebral blood flow and blood gases in man. Journal of Applied Physiology 35(1): 111-116, July 1973.
- 73-0162. PERNOT, C. L'infarctus du myocarde en milieu ferroviaire. Aspects médico-professionnels à propos de 100 cas. (Myocardial infarction in railway men. Medico-professional aspects concerning 100 cases.) Archives des Maladies Professionnelles de Médecine du Travail et de Sécurité Sociale 33(12) : 611-620, December 1972.
- 73-0087. PREIMATE, E. Y. Rasprostranene nekotorykh faktorov riska i ikh sochetanii pri ishemicheskoy bolezni serdtsa v Rige. (Frequency of some risk factors and their combination in ischemic heart disease in the city of Riga. Epidemiological study.) Terapevticheskii Arkhiv 44(9): 35-38, 1972.
- 73-0089. RICORDEAU, G. Traitement médical de l'atherosclérose obliterante des membres inférieurs. (Medical treatment of arteriosclerosis obliterans of the lower limbs.) Revue du Praticien 22(29): 4037-4038, 4041-4042, 4045-4046, November 11, 1972.
- 73-0191. RIOS-MOZO, M. Arteriosclerosis femoro-poplitea. Clinica y diagnostico. (Femoro-Popliteal arteriosclerosis. Clinical symptoms and diagnosis.) Angiologia 24(5) : 186-195, September-October 1972.
- 72-0792. RISSANEN, V., PYORALA, K., HEINONEN, O. P. Cigarette smoking in relation to coronary and aortic atherosclerosis. Acta Pathologica et Microbiologica Scandinavica. Section A 80(4): 491-500, 1972.
- 73-0677. ROSEN, A. J., DEPALMA, R. G., VICTOR, Y. Risk factors in peripheral atherosclerosis. Archives of Surgery 107(2) : 303-308, August 1973.
- 72-0391. SERAFIMOVA, J. Koronarnata bolest i pusenjeto niz iskustvata na kardioloskoto oddelenie na internata. (Coronary disease and smoking--experience of the cardiologic department.) Godisen Zbornik na Medicinskiot Fakultet vo Skopje 17: 709-715, 1971.
  - 25

- 72-0974. STAMLER, J., BERKSON, D. M. Prospects with multifactorial approaches emphasizing improvement in life style. Advances in Experimental Medicine and Biology 26: 213-243, 1972.
- 72-1123. STOCKSMEIER, U. Vergleich physiologischer Parameter bei zigarettenrauchenden und nichtrauchenden Infarktpatienten. (A comparison of physiological parameters in cigarette smoking and nonsmoking infarct patients.) Rehabilitation, Präventivmedizin, Physikalische Medizin, Sozialmedizin 25(1/2): 59-60, 1972.
- 72-0795. SWIATKOWSKA, K. Szansa wyksztalcenia sie miazdzycy naczyn wiencowych u osob palacych. Znaczenie tego czynnika u chorych z przewlekla patoligia układu oddechowego i u chorych na miazdzyce naczyn wiencowych. (The probability of development of coronary atherosclerosis in smokers. The significance of this factor in patients with chronic respiratory diseases and in patients with coronary atherosclerosis.) Polski Tygodnik Lekarski 27(24): 911-913, June 12, 1972.
- 72-0939. SZACHOWSKI, J., ARTIUCHA, Z., WIDZGOWSKI, H., PAWLISZEWSKA, J., SZYMANSKI, W., BRZDZOWSKI, R., WYDRZYNSKI, L. Palenie tytoniu a zawal serca. (Smoking and myocardial infarction.) Polski Tygodnik Lekarski 27(29): 1126-1129, July 17, 1972.
- 72-0975. TECULESCU, D., LILIS, R., HILT, M., ROVENTA, A. Cercetari epidemiologice privind cardiopatia ischemica in industrie. Efectul incordarii psihice si al efortului intelectual. (Epidemiological studies in ischemic heart disease in industry. Effect of physical strain and intellectual work.) Studii si Cercetari de Medicina Interna 13(3): 259-274, 1972.
- 73-0194. THIEL, H. G., PARKER, D., BRUCE, T. A. Stress factors and the risk of myocardial infarction. Journal of Psychosomatic Research 17(10): 43-57, January 1973.
- 72-0677. THORSTEINSSON, S. B., HARDHARSON, T., SAMÚELSSON, S. 151 sjúklingur medh kransaedhastiflu á lyflaeknisdeild Landspítalans 1966-1968. (One hundred and fifty-one patients with myocardial infarct at the University Hospital of Iceland 1966-1968). Laeklabladid 57(6): 255-275, December 1971.
- 73-0684. TIBBLIN, G. Risk factors for developing myocardial infarction and other diseases. The "Men Born in 1913" study. IN: Tibblin, G. Keys, A., Werkö, L. (Editors). Preventive Cardiology. Proceedings of an International Symposium, Skovde, Sweden, August 21, 1971. New York, John Wiley & Sons, 1972. pp. 33-42.
- 73-0092. VALGMA, K. A. Faktory, sposobstvuyushchie vozniknoveniyu ishemicheskoi bolezni serdtsa. (Factors provoking ischemic heart disease.) Terapevticheskii Arkhiv 44(9): 38-40, 1972.
- 73-0686. VAN DER STRICHT, J., GOLDSTEIN, M., FLAMAND, J. P., BELENGER, J. Evolution and prognosis of thromboangeitis obliterans. Journal of Cardiovascular Surgery 14(1): 9-16 January-February 1973.
- 72-0797. WIDMER, L. K., MADAR, G. Risikofaktoren der Atherosklerose. (Risk factors for atherosclerosis.) Therapiewoche 22(9): 653-656, 1972.
- 73-0687. YAMAZAKI, N. Effects of hereditary and environmental factors on development of myocardial infarction. Japanese Circulation Journal 37(1): 69-77, January 1973.
- 26

#### Part II

(Additional articles which were reviewed but not discussed in the text.)

- 73-0239. ALVAREZ, J. P., CLAMAGIRAND, C. P., ALONSO, J. M. A., MARTÍN, A. V. Action of tobacco on lipolysis and its modification by insulin. Experientia 28 (12): 1453-1454, December 15, 1972.
- 72-1096. ALVAREZ DE LUGO, F. A. Metodo microcolorimetrico rapido para la valoracion de la carboxihemoglobina en la sangre. (Rapid microcolorimetric method for determination of the carboxyhemoglobin level in blood.) Revista de la Facultad de la Universitad Central de Venezuela 12(25): 80-102, 1970.
- 73-0823. ANDERSON, T. W. Nutritional muscular dystrophy and human myocardial infarction. Lancet 2(7824): 298-302, August 11, 1973.
- 73-0504. BIERENBAUM, M. L., FLEISCHMAN, A. I., RAICHELSON, R. I., HAYTON, T. WATSON, P. B. Ten-year experience of modified-fat diets on younger men with coronary heart-disease. Lancet 1(7817): 1404-1407, June 23, 1973.
- 72-1102. BIORCK, G. ET AL. Sudden cardiac death. IN: Wolf, S. (Editor). The Artery and the Process of Arteriosclerosis: Measurement and Modification. The second half of the proceedings of an interdisciplinary conference on fundamental data on reactions of vascular tissue in man. Lindau, West Germany, April 19-25, 1970. New York, Plenum Press, 1972. pp. 213-275.
- 72-1103. BRANTNER F. Bestehen Zusammenlänge zwischen konstitutioneller Hypotoine und Nikotinmissbrauch? (Are there correlations between constitutional hypotension and nicotine abuse?) Rehabilitation. Präventivmedizin, Physikalische Medizin. Sozialmedizin 25 (1/2) 31-32, 1972.
- 73-0320. CORONARY DRUG PROJECT RESEARCH GROUP. The Coronary Drug Project. Design, methods and baseline results. Circulation 47(3, Supplement 1): I-1-I-50, March 1973.
  - DAMM, K. H., GERHARDT, T., MARSCHALL, F., MALORNY, G. Blutzuckerverhalten bei Kaninchen nach akuter Kohlenoxidvergiftung unter atmosphärischem Druck und unter Überdruck. (Level of blood sugar in rabbits investigated under atmospheric pressure and high pressure after acute carbon monoxide intoxication.) Archiv für Toxikologie 29(2): 159-171, 1972.
- 73-0830. DAWBER, T. R., THOMAS, H. E., JR., MCNAMARA, P. M. Characteristics of the dicrotic notch of the arterial plus wave in coronary heart disease. Angiology 24(4): 244-255, April 1973.
- 73-0324. DODU, S. R. A. Clinical aspects of ischaemic heart disease (IHD) in Ghanaians. Ghana Medical Journal 11(3): 203-214, September 1972.
- 72-1107. Dower, G. E., OSBORNE, J. A. Polarcardiographic study of hospital staff-abnormalities found in smokers. Journal of Electrocardiology 5(3): 273-280, 1972.
- 73-0408. GINZEL, K. H. Muscle relaxation by drugs which stimulate sensory nerve endings. II. The effect of nicotinic agents. Neuropharmacology 12(2): 149-164, February 1973.
  - 27

- 73-0326. GOULD, L., VENKATARAMAN, K., GOSWAMI, M., GOMPRECHT, R. F. Cardiac effects of two cigarettes. Journal of Clinical Pharmacology and New Drugs 13(3) : 76-82, February-March 1973.
- 72-1236. JUCHAU, M. R., LEE, Q. H., BLAKE, P. H. Inverse correlation between aryl hydrocarbon hydroxylase activity and conversion of cholesterol to pregnenolone in human placentas at term. Life Sciences; Part II: Biochemistry, General and Molecular Biology 11 (19): 949-956, October 8, 1972.
- 72-0910. KJELDSEN, K., ASTRUP, P., WANSTRUP, J. Ultrastructural intimal changes in the rabbit aorta after a moderate carbon monoxide exposure. Atherosclerosis 16(1) 67-82, July-August 1972.
- 72-0154. KUPKE, I. R. Biosynthesis of lipids in perfused dog aorta and coronary artery. II. Incorporation of [2-<sup>14</sup>C] acetate into lipids of two aortic layers and of the coronary artery under the influence of nicotine. Journal of Molecular and Cellular Cardiology 4(1): 27-38, February 1972.
- 73-0186. LEHR, I., MESSINGER, H. B., ROSENMAN, R. H. A sociobiological approach to the study of coronary heart disease. Journal of Chronic Diseases 26(1): 13-30, January 1973.
- 72-1114. LEON, A. S., ABRAMS, W. B. The role of catecholamines in producing arrhythmias. American Journal of the Medical Sciences 262(1): 9-13, July 1971.
- 72-1115. LEVENE, D. L. Management of heart disease in the elderly. Canadian Family Physician 18(9): 76-77, September 1972.
- 73-0844. LOH, H. S. Cigarette smoking and the pathogenesis of atherosclerosis—a hypothesis. Irish Journal of Medical Science 142(4): 174-178, July 1973.
- 73-0421. MITKOV, V., HADZIPETROVA, E., MADZIROVA, N. The effect of tobacco smoking upon the blood supply of the brain in healthy persons. Folia Medica 13(6): 332-338, 1971.
- 73-0599. MITKOV, D., MILENKOV, H., KANTAREV, N. Influence of nicotine on the activity of lipoprotein lipase. Folia Medica 13(6): 328-331, 1971.
- 72-0915. MORITA, T., BING, R. J. Lipid metabolism in perfused human coronary arteries. Proceedings of the Society for Experimental Biology and Medicine 140(2): 617-622, June 1972.
- 73-0264. RICHARDSON, D. R. Effects of "smoking" doses of nicotine on RBC velocity in mesenteric capillaries. Microvascular Research 5(2): 145-147, 1973.
- 73-0268. SCOTT, R. A., HENSON, D. E., LESAK, A., TURNER, R. J., MALIKOVA, S., HASS, G. M. Relations between metabolic increase of plasma free fatty acids and the occurrence of arteriosclerotic thromboarteritis in rabbits. American Journal of Pathology 70(2): 209-233, February 1973.
- 73-0439. SEIGEL, D. G., GREENHOUSE, S. W. Multiple relative risk functions in case---control studies. American Journal of Epidemiology 97(5): 324-331, May 1973.
- 73-0031. SLAVEN, B., JACKSON, A. F., PAPACOSTAS, C. A. The role of angiotensin II in a pressor response to nicotine after phenoxybenzamine. Proceedings of the Society for Experimental Biology and Medicine 142(1): 303-306, January 1973.
- 28

- 73-0313. STEBBINGS, J. H., JR. Two observed associations between respiratory allergies and hypertension in nonsmokers. American Journal of Epidemiology 97(1): 4-15, January 1973.
- 72-0627. TSUJIMOTO, A., KOJIMA, S., IKEDA, M., DOHI, T. Excretion of nicotin and its metabolites in dog and monkey saliva Toxicology and Applied Pharmacology 22(3): 365-374, 1972.
- 73-0526. WALTON, K. W., CRAIG, G. M., PRIOR, P., WATERHOUSE, J. A. H., SKILTON, J. Double-blind crossover clinical trial of pyridinolcarbamate in peripheral arterial disease (arterio-sclerosis obliterans). British Heart Journal 35(2): 211-219, February 1973.

# CHAPTER 2

# CANCER

Page

LUNG CANCER	35
Introduction	
Lung Cancer in Men	37 37
Enidemiologic Studies	38
Histopathologic Studies	39
Lung Cancer in Women Histopathologic Studies	39 39
Relationships Between Pipe and/or Cigar Smoking and Lung Cancer	39
Secular Trends of Lung Cancer in Women	40
Factors Involved in Reducing the Risk of Lang Cancer in Cigarette Smokers	40
Occupational Risks Contributing to the Develop-	41
ment of Lung Cancer Experimental Studies	43
Experiments on Humans and Autopsy Material	43
Respiratory Tract Carcinogenesis in Ani- mals	46
The Role of Infection in the Development	47
The Immune System and Lung Cancer	48
Aryl Hydrocarbon Hydroxylase Activity and the Role of Metabolites of Polyaromatic Hydro-	
carbons in the Development of Lung Cuncer	49
Studies in Humans	49 49
Studies in Animals	45
ORAL CANCER	50
Introduction	52 52
Epidemiologic Studies	53
	31

	Page
CANCER OF THE ESOPHAGUS	55
PANCREATIC AND GASTRIC CANCER	55
CANCER OF THE LARYNX	57
CANCER OF THE GENITOURINARY SYSTEM	57
Introduction	57
Epidemiologic Study	58
Experimental Studies	58
Humans	58
Animals	58
SUMMARY OF RECENT FINDINGS ON THE	
RELATIONSHIP OF SMOKING AND CANCER	58
CANCER REFERENCES	59
CANCER SUPPLEMENTAL REFERENCES	62

## List of Figures

1
12
13
4
15
16
50
51
52
53

Page
------

33

Figure 11.—The relationship between lung benzo(a)		
Figure 11.—The Telationship 20th duration of exposure pyrene-hydroxylase activity and the duration of exposure to cigarette smoke in the rat	54	
Figure 12.—Relative risk of pancreatic cancer by number of cigarettes smoked in males	56	

# List of Tables

Table 1Sites of origin of bronchial carcinoma and	
deposition efficiency for particles in the segmental bronchi	45
Table 2.—Relative risk of oral cancer according to level	
of exposure to smoking and alcohol	54

# CHAPTER 2 CANCER

## LUNG CANCER

#### Introduction

An estimated 72,000 people died of lung cancer in the United States in 1973 (CA 28). For males in the age groups 35 to 54 and 55 to 74, cancer is the second leading cause of death, and the lung is the most common site of cancer in these age groups. For men over 75, cancer is the third leading cause of death, and lung cancer trails only cancer of the prostate as the most common cancer in this age group. For women of all ages, lung cancer is now the fourth leading cause of death from cancer, and for both sexes combined, cancer is the second leading cause of death death overall.

Cigarette smoking has been identified as the major cause of lung cancer. Epidemiologic, autopsy, and experimental data reviewed in the original Surgeon General's Report and in previous editions of The Health Consequences of Smoking (1967, 1968, 1969, 1971, 1972, 1973) strongly support this causal relationship and are summarized below:

1. A strong relationship between cigarette smoking and lung cancer mortality in men has been demonstrated in numerous prospective and retrospective studies with risks for all smokers as a group ranging from 7.61 to 14.20 times those of nonsmokers.

2. A dose-response relationship between cigarette consumption and the risk of development of lung cancer for both men and women has been demonstrated in numerous studies, with risks in men for heavy smokers ranging from 4.9 to 23.9 times those of nonsmokers.

3. Many investigators in the past have utilized Kreyberg's system of classification of the histopathologic types of lung cancer

(Group I—Epidermoid and oat cell carcinoma; Group II—Adenocarcinoma, bronchio-alveolar cell carcinoma, carcinoid tumor, and mucous gland tumor). The results from many studies in the past have shown a strong association between Group I tumors and cigarette smoking and data from some of these and other studies have revealed an association between adenocarcinoma (Group II tumors) and smoking. However, the association between adenocarcinoma and smoking is not as strong as that demonstrated for Group I tumors, and not all data consistently demonstrate such an association.

4. Although the incidence of lung cancer in women is lower than that for men and data on lung cancer in women are sparse, results from prospective and retrospective studies have demonstrated an association between cigarette smoking and lung cancer mortality in females.<sup>1</sup>

5. The relationships described above have been shown for Caucasian, Negro, Japanese, and Arabic populations.

6. Mortality from lung cancer directly attributable to cigarette smoking is increased in the presence of the "urban factor" and occupational hazards, including uranium mining and exposure to asbestos.

7. The combination of cigarette smoking and occupational exposures to radon daughters in uranium mining or to asbestos have been shown to produce additive and/or synergistic increases in the risk of development of lung cancer.

8. Data from prospective and retrospective studies reveal an increased risk of development of lung cancer in pipe and cigar smokers compared to nonsmokers, but the risk is less than that of cigarette smokers. The differences in mortality from lung cancer between cigarette smokers and pipe and cigar smokers are consistent for differences in inhalation patterns of these two groups of smokers.

9. Dose-response relationships for amount smoked have been demonstrated for pipe and cigar smokers.

10. Evidence has been presented which indicates that cessation of smoking results in a lowered risk of mortality from lung cancer in comparison with the risk of continuing smoking.

<sup>&</sup>lt;sup>1</sup>Differences in the incidence in lung cancer of men and women may be explained, at least in part, by differences in numbers of cigarette smokers, amount of daily consumption of tobacco, inhalation patterns, use of filter vs. nonfilter cigarettes, occupational exposure, as well as biologic differences in susceptibility to lung cancer.



11. Results from autopsy studies have shown that changes in the bronchial mucosa which are thought to precede development of frank bronchogenic carcinoma are found more commonly in smokers than in nonsmokers. Many of the studies demonstrated dose-response relationships for these changes.

12. Experimental studies have demonstrated that dogs which chronically inhale cigarette smoke may develop lung tumors. Intratracheal instillation of several fractions of cigarette smoke have resulted in the production of lung tumors in hamsters. Numerous subfractions of tobacco and tobacco smoke have been shown to have skin-tumor promoting activity in mice.

13. Cell and tissue culture studies have demonstrated that constitutents found in tobacco and cigarette smoke condensate (CSC) may produce malignant transformation of tissues, as well as nonspecific changes in cells.

14. Numerous complete carcinogens and cocarcinogens (tumor promoters) have been isolated from and identified in cigarette smoke condensate.

Most of the studies reviewed in the last year confirmed the knowledge of the relationship between cigarette smoking and cancer. A listing of these studies appears in a separate section of the Supplemental Bibliography. A number of studies extended the knowledge of the association between cigarette smoking and cancer, but several studies presented data which were either partially or wholly inconsistent with the known relationships; these two types of studies are reviewed below.

# Lung Cancer in Men

# **Epidemiologic Studies**

Tokuhata (CA 32) collected data on the families of 270 lung cancer patients and noted familial aggregations for both lung cancer mortality and the cigarette smoking habit. He postulated an autosomal recessive inheritance model for susceptibility to development of lung cancer. However, when the familial aggregation of lung cancer (familial host factor) was controlled for, cigarette smokers still had approximately 5.3 times greater mortality from lung cancer than nonsmokers.

Jha, et al.  $(CA \ 11)$  reviewed 25 histologically proven cases of lung cancer in India and found that only 48 percent of the

patients were regular smokers (6 heavy and 6 light smokers). A total of 36 percent of the tumors were adenocarcinoma and large cell undifferentiated carcinoma.

# Histopathologic Studies

In an analysis of the 10-year follow-up data from the Philadelphia Pulmonary Neoplasm Research Project, Weiss, et al. (CA 35) followed 6,027 men prospectively, including 830 nonsmokers, with semiannual photofluorograms and observed the development of lung cancer in 121 men, 94 cases being proved histologically. All cases of lung cancer occurred among smokers. Analysis of the 67 cases of lung cancer occurring among the 2,580 men who were current smokers at the time of initial observation revealed dose-response relationships for number of cigarettes smoked per day (P <.01). Utilizing the WHO criteria for classification of histologic types of lung cancer, the authors found dose-response relationships for smoking and squamous cell carcinoma in toto (P <.01), well-differentiated squamous cell carcinoma (P <.01), small cell (oat cell) carcinoma (P <.05,) and adenocarcinoma (P <.05). No dose-response relationship was demonstrated for poorly differentiated squamous cell or large cell carcinoma. The dose-response curve for adenocarcinoma was based on only 14 cases, and for oat cell carcinoma on only 8 cases.

Yesner, et al. (CA 42) reviewed 449 biopsies of autopsyproven cases of lung cancer seen at the Yale-New Haven and West Haven Veterans Administration Hospitals between 1953 and 1959. By utilizing the current WHO criteria for classification of lung cancer, the authors found a considerable number of discrepancies in interpretation and classification of the histologic material between the time of initial diagnosis and the present review of the material. A total of 90 percent of the cases of lung cancer occurred among cigarette smokers; 62.4 percent of the cigarette smokers with lung cancer had either epidermoid or oat cell carcinoma, as compared with 19 percent of the nonsmokers (P <.001). A strong relationship was demonstrated between smoking and the development of epidermoid and oat cell carcinomas, but dose-response relationships could not be demonstrated for epidermoid carcinoma. The authors suggested that a reappraisal of associations between specific histopathologic features of lung cancer and smoking may be warranted.

# Lung Cancer in Women

# Histopathologic Studies

Kennedy (CA 12) reviewed 168 cases of lung cancer in women at the Sheffield Royal Infirmary diagnosed from 1955 to 1971. Smoking information was obtained from 112 charts. In each 4-year interval, there was an increased number of cases of lung cancer compared with the preceding interval, with increases in squamous cell and adenocarcinomas predominating. Unfortunately, changes in the incidence of lung cancer at the Sheffield Royal Infirmary cannot be determined, since the total number of women autopsied during the different time periods was not given. Kreyberg Group I tumors were about 4 times more frequent than Group II tumors in smokers, but only 2.2 times more frequent in nonsmokers. This difference was not statistically significant. After combining the results of this study with those of three other British studies, the author concluded that cigarette consumption ". . . has little influence on the histological appearance of lung cancer in British women." Limitations in the analysis of the data restrict the conclusions which may be drawn from this study, because of confusion in the histologic classification of the cases of lung cancer cited in this article.

## Relationships Between Pipe and/or Cigar Smoking and Lung Cancer

Wynder and Mabuchi (CA 39) reported on a retrospective study of 30 male patients with lung cancer who smoked exclusively cigars and/or pipes. A control group of current smokers of pipes and/or cigars without smoking-related cancers was matched with the cases for age. The authors found a 2.75 times higher prevalence of Kreyberg Group I tumors than Group II tumors in the lung cancer group. The average age of the pipe or cigar smoking lung cancer patients with Group I tumors was approximately 9 years greater than cigarette smoking lung cancer Group I patients; however, the cigar and pipe smokers began smoking about one decade later than the cigarette smokers. Among pipe and cigar smokers, the lung cancer patients inhaled more frequently than the age-matched controls, but the numbers were too small to draw statistically significant conclusions. The lung cancer group contained relatively fewer individuals who smoked both cigars and pipes (P <.025). A doseresponse relationship was demonstrated; there was a significantly greater percentage of heavy cigar smokers (greater than 4 cigars per day, P <.005) and heavy pipe smokers (greater than 10

pipefuls per day, P < .05) within the lung cancer group than among the controls.

Tidings and Bross (CA 31) studied 71 white male cigar/pipe smokers with lung cancer from the Roswell Park Memorial Institute and found no dose-response relationship for cigars, and although the authors stated that no such relationship existed for pipes either, there was a trend toward greater amounts of pipe tobacco consumed in the lung cancer group, especially for more than 10 pipefuls. In neither study did "occasional" cigar smokers appear in the lung cancer group (P < .05).

# Secular Trends of Lung Cancer in Women

In an analysis of The U.S. Vital Statistics, Silverberg and Holleb (CA 28) projected an 18 percent increase in deaths due to lung cancer in males in 1973 and a 34 percent increase in deaths from lung cancer in 1973 for females compared with 1968 statistics.

Analysis of recent data from Alameda County, California  $(CA \ 1)$ , confirms this increase in lung cancer incidence among women (figures 1 and 2).

In a review of the national and worldwide statistics on mortality from lung cancer, Schneiderman and Levin (CA 25) observed that the mortality rate from lung cancer in men continues to rise, although the rate of rise has diminished over the past decade (figure 3), in concordance with the downward trend in smoking being observed in men (figure 4). On the other hand, the rate of rise in the incidence of lung cancer in women continues to go up (figure 5), resulting in a narrowing of the sex ratio from a high in 1960 to 6.8:1 to a level of approximately 5.8:1 in 1967 (figure 6). The increase in the percentage of women who smoke correlates well with this rising incidence of lung cancer. The male: female mortality ratio is expected to narrow still further, mostly due to the rising incidence of lung cancer in women. The authors stated that the epidemic of lung cancer in women has not yet reached its peak, and if women continue to smoke, the incidence of lung cancer can be expected to rise still further.

## Factors Involved in Reducing the Risk of Lung Cancer in Cigarette Smokers

In a series of 88 lung cancer patients, Wynder and Hoffmann  $(CA \ 37, \ 38)$  found that 73 percent of filter smokers and 65 percent of nonfilter smokers with lung cancer smoked more than

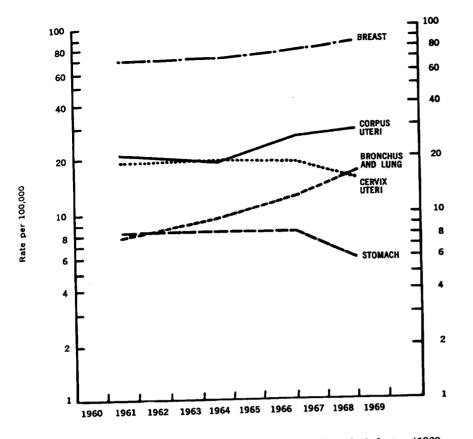


FIGURE 1.—Trends in age-adjusted cancer incidence rates for selected sites (1960– 69). White females.

SOURCE : Arellano, M. G., et al. (CA 1).

20 cigarettes per day compared to 50 percent of lung cancer patients who smoked similar amounts in 1950. The authors attributed these findings to the reduced amount of carcinogens contained in today's nonfilter cigarettes compared with 20 years ago, and then concluded that the long-term smoker of today's nonfilter cigarettes has a lesser risk of developing lung cancer than the smokers of the nonfilter cigarettes of 1950 (all other measurements of cigarette smoking dosage being equal). Methods of selection of patients were not presented.

# Occupational Risks Contributing to the Development of

### Lung Cancer

In a recent prospective study of 11,656 male members of the Insulation Workers Union in the United States and Canada

whose smoking habits were known (CA 15), a dramatic difference was found between the observed and expected incidences of lung cancer among smokers. Among 2,066 men with no history of cigarette use, 2 lung cancer deaths occurred where 5.98 deaths were expected. Among the 9,590 cigarette smokers, 134 deaths due to lung cancer were observed and only 25.09 were expected. These results confirm the synergistic effect of asbestos exposure and cigarette smoking on the risk of development of lung cancer.

In a retrospective study of mortality among 93 female asbestos workers who died between 1960 and 1970 and whose smoking habits were known, Newhouse, et al. (CA 17) reported that 16 women died of lung cancer. Fourteen of these women had a history of smoking (87.5 percent), whereas only 65 percent of the total number of deceased women were smokers. This difference is statistically significant (P <.05). In a separate publication

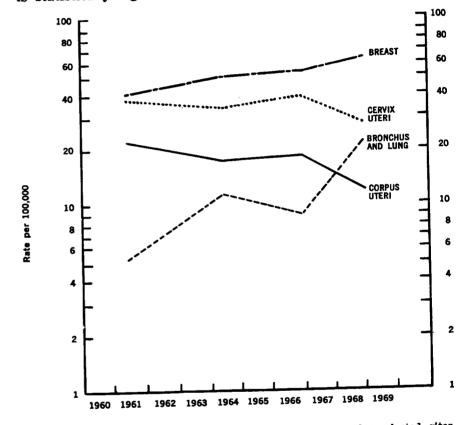


FIGURE 2.—Trends in age-adjusted cancer incidence rates for selected sites (1960-69). Negro females.

SOURCE : Arellano, M. G., et al. (CA 1).

 $(CA \ 2)$ , these workers reported that the interaction of cigarette smoking and asbestos exposure in women, as well as in men, appeared to be multiplicative.

# Experimental Studies

Experiments on Humans and Autopsy Material

Heidendal, et al.  $(CA \ 8)$  used the Xenon-133 washout technique to detect and localize a clinically and radiographically occult bronchogenic malignancy in one man by observing decreased pulmonary clearance of the radioisotope in the region of the tumor. They then used the same procedure on 10 long-term smokers with chronic coughs but no clinical signs of severe COPD

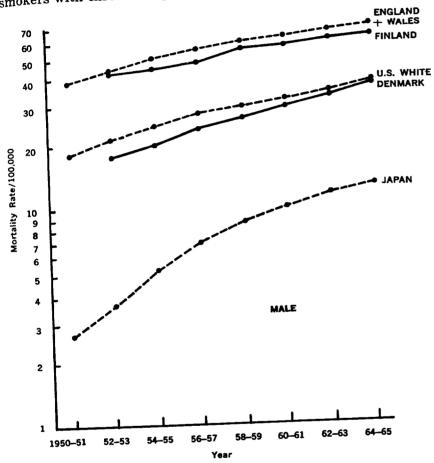


FIGURE 3.—Time trend: Age-adjusted mortality rates from lung cancer (ICD 162 and 163) for men.

SOURCE : Schneiderman, M. A., Levin, D. L. (OA 25).

and 10 non or ex-smokers and found no differences in their pulmonary clearance of the radionuclide. The authors felt that the Xenon washout scintiscan may be of use in high risk individuals for the detection and localization of occult lung carcinomas. This technique may be of special benefit to patients with positive or highly suspicious sputum cytologies and negative chest roentgenograms and bronchoscopies.

In an experimental study using silastic casts of the human tracheobronchial tree, Schlesinger and Lippmann (CA 24) were able to show that for particles of varying sizes, the mean deposition efficiency of the segmental bronchi corresponded very closely to the distribution of bronchogenic carcinoma in those segments (table 1). The limitations of this experimental model are discussed in detail by the authors.

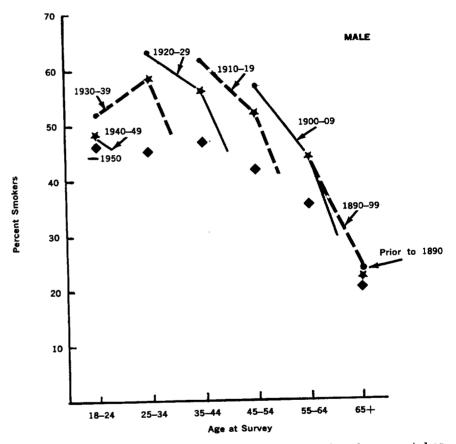


FIGURE 4.—Trends in smoking for U.S. men. Percentage of smokers reported as "currently smoking cigarettes" on surveys taken in 1955 ( $\bullet$ ), 1966 ( $\clubsuit$ ), and 1970 ( $\blacklozenge$ ), plotted by age at survey and year of birth cohorts.

SOURCE : Schneiderman, M. A., Levin, D. L. (CA 25).

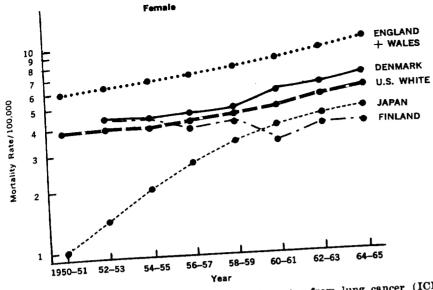


FIGURE 5.---Time trend: Age-adjusted mortality rates from lung cancer (ICD 162 and 163) for women.

SOURCE : Schneiderman, M. A., Levin, D. L. (CA 25).

Hoffmann (CA 10) has calculated that a heavy cigarette smoker (greater than 30 cigarettes per day) living in a pollutant free environment will inhale from his cigarettes approximately 800 times as much particulate matter (by weight), and approximately 20 times as much benzo(a)pyrene (by weight), as a nonsmoker living in a polluted city environment. The author stated that as much as 95 percent of the pollutant particles and benzo(a)pyrene will be retained within the lungs

Lobe BronchusMean Percentage of Total Carcinomas Originating in Lobar Generation which Originate in Each BranchRight upper33.5Right middle7.5	Mean Efficiency (a)
Right upper 33.5	of Each Lobe Bronchus as Percentage of Total Efficiency of Lobar Generation
Right induce19.4Right lower26.0Left upper13.6	31.4 6.2 18.6 29.6 14.2

TABLE 1.-Sites of origin of bronchial carcinoma and deposition efficiency for particles in the segmental bronchi

• Mean values for deposition efficiency were used because of the range of particle sizes of Left lower environmental contaminants which could possibly cause the production of lesions on the respira-

SOURCE: Schlesinger, R. B., Lippmann, M. (CA 24). tory epithelium.

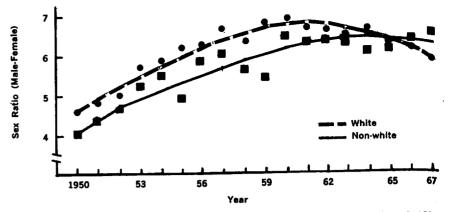


FIGURE 6.—Sex ratio of mortality rates from lung cancer (ICD 162 and 163) for United States.

SOURCE : Schneiderman, M. A., Levin, D. L. (CA 25).

of the smoker, while the city dweller retains a smaller fraction of the inhaled material.

## **Respiratory Tract Carcinogenesis in Animals**

In a follow-up study of carcinogenesis of the respiratory tract induced by benzo(a) pyrene and ferric oxide in hamsters, Saffiotti, et al. (CA 22) found dose-response relationships for number of tumors per tumor-bearing animal when varying doses of the carcinogen were given in weekly doses intratracheally. Again, the bronchus was the most affected site, and squamous cell carcinoma the most common tumor induced. The latency period for deaths of tumor-bearing animals varied inversely with the tumor dose.

Sellakumar, et al. (CA 27), using the same animal model, maintained the concentration of intratracheal benzo(a) pyrene at a constant level, but increased the amount of ferric oxide carrier two and threefold and found no change in the rate of tumor production. Although ferric oxide appears to be necessary for the production of lung tumors in hamsters, particularly when small doses of benzo(a) pyrene are used (the mechanism involves increasing the duration of contact with and the degree of penetration of benzo(a) pyrene into the bronchial and pulmonary tissue), the ferric oxide does not appear to be exerting an independent carcinogenic effect, since no dose-response relationship was noted when the amount of Fe<sub>2</sub>O<sub>3</sub> was varied.

In experiments in which benzo(a) pyrene was injected intratracheally into Syrian Golden hamsters weekly for 52 weeks, Feron, et al. (CA 4) found dose-response relationships for the

development of respiratory tract tumors, including squamous cell carcinomas of the trachea, bronchi, and bronchiole-alveolar regions. No ferric oxide carriers were employed in this set of experiments. Although squamous cell carcinomas were not the most common tumors produced, they appeared only in those animals receiving the two highest concentrations of benzo(a)pyrene and in a dose-response relationship. When these results are compared with those from experiments in which ferric oxide was used as a carrier for benzo(a) pyrene, a lower yield of tumors and a longer latency period for the development of tumors were observed. These experiments suggest that ferric oxide need not be present for benzo(a) pyrene to produce lung tumors in the Syrian Golden hamster.

the Syrian Gouen nameter. Stanton, et al.  $(CA \ 29)$  described a new animal model for the induction of epidermoid carcinomas of the lung. They injected beeswaxtricaprylin pellets intrathoracically in rats and observed that those pellets which contained cigarette smoke condensate (CSC) or the heptane soluble fraction (HSF) of CSC produced epidermoid carcinomas of the lung in 31 of 106 CSC produced epidermoid carcinomas of the lung in 31 of 106 rats. Neither the pellets by themselves nor inclusion of unsmoked tobacco or tobacco ash within the pellets produced this carcinomatous change. The authors concluded that this animal model will be useful for detecting particular carcinogens found in cigarette smoke condensate. The authors stated that, on the basis of their findings, the pulmonary carcinogen(s) found in cigarettes "must be formed and contained in the smoke of the

burning cigarette." Mohr, et al. (CA 14) described experiments performed on 10 common European hamsters in which weekly subcutaneous injections of N-diethylnitrosamine resulted in tumors of the nasal cavities, larynx, trachea, and bronchi, including two squamous cell carcinomas of the lung. "Most" bronchi showed metaplastic changes. The two cases of lung cancer were found in the animals who survived to 25 weeks. The authors postulated that if longer survivals were achieved in some of the other animals, more bronchogenic tumors may have been produced.

The Role of Infection in the Development of Lung Cancer Cigarette smokers have a higher incidence of chronic pulmonary infections than nonsmokers. Cigarette smoking has been shown to be the major cause of chronic bronchitis. However, the possible role of pulmonary infections in the development of lung cancer is less clear, since cigarette smoking is the major cause of chronic bronchitis and lung cancer. The ability of cigarette smoking to contribute to the development of pulmonary infections may also be responsible for some of the effect of

smoking on pulmonary carcinogenesis. Postulated mechanisms include enhancing the repair processes of bronchial epithelial cells, increasing the size of the transformation-susceptible population of cells, disturbing pulmonary clearance of inhaled carcinogens, inhibiting pulmonary immune mechanisms, and enhancing or inhibiting metabolism of carcinogens ( $CA \ 16, 26$ ).

Nettesheim, et al. (CA 16, 26) conducted experiments on the possible influence of pulmonary infection in the development of lung cancer, utilizing several animal models and different infectious agents. They reported that mice exposed to influenza virus in conjunction with smog or CaCrO \* had a reduced incidence of pulmonary adenomas and adenocarcinomas compared to that of mice exposed solely to the pollutants. The acute inflammatory response of the animal to this particular virus may have been responsible for the decreased incidence of tumors in these animals. In a study of rats with chronic murine pneumonia (CMP) (CA 26), addition of N-nitrosoheptamethyleneimine (a cyclic nitrosamine) to the rats' drinking water resulted in an increased incidence of squamous cell carcinomas of the lung in male rats, as well as a higher number of tumors per animal in those with CMP compared with uninfected male rats (P <.005). For female rats, the dose of carcinogen administered was very high, which may have unintentionally obscured possible differences between infected and uninfected rats. In studies designed to assess pulmonary clearance, these authors found that animals exposed to influenza virus had impaired lower respiratory tract pulmonary clearance. This impairment of clearance was observed acutely and chronically, and may have resulted from entrapment in the inflammatory tissue (acute effect), and from scarring (chronic effect).

## The Immune System and Lung Cancer

Pinkerton (CA 19) investigated the effect of an experimental animal's immunocompetence on the carcinogenicity of benzo(a)pyrene. After the subcutaneous administration of an adjuvant (Freund's complete, incomplete, BCG, or pertussis vaccine) to pregnant hamsters, there was an enhancement of carcinogenicity of benzo(a) pyrene in the progeny as measured by frequency of skin tumor development and weight of tumor. On the other hand, prior administration of adjuvant to pregnant and nonpregnant female hamsters resulted in diminution of tumorigenesis induced by benzo(a) pyrene in those same animals. The author postulated that induction of tumors by benzo(a) pyrene is influenced by T and B cell activity; in the pregnant and nonpregnant hamsters in which tumor formation was reduced by treatment with adjuvant, the adjuvant elicited heightened T cell response (cell-mediated antibody) and thus suppressed tumor formation and growth. However, since T cells cannot cross the placenta, a hypothetical humoral substance proliferated by the activated T cells of the pregnant mothers may have crossed the placenta, entered the fetus, and elicited a B cell response (humoral antibody). The author suggested that this humoral antibody may have resulted in increased susceptibility to tumor formation and growth.

## Aryl Hydrocarbon Hydroxylase Activity and the Role of Metabolities of Polyaromatic Hydrocarbons in the Development of Lung Cancer

## Studies in Humans

Cantrell, et al. (CA 3) studied differences in aryl hydrocarbon hydroxylase (AHH) activity of pulmonary alveolar macrophages (PAMs) obtained from 9 healthy smokers and 5 healthy nonsmokers. These investigators found a highly significant increase in AHH activity in the PAMs from the current smokers compared to those of the nonsmokers (P <.001). The mean ages and age ranges of the two groups of volunteers were not described, nor were their places of residence (urban vs. rural) stated. In one volunteer, AHH activity within PAMs was observed over a period of time in which he began smoking 10 to 15 cigarettes per day; AHH activity was temporally related to the presence, absence, and duration of smoking in this individual (figure 7). The authors speculated on the role of AHH as a protective mechanism against or, in contrast, as a promoter of carcinogenicity of the inhaled polyaromatic hydrocarbons of tobacco smoke.

## Studies in Animals

Welch, et at. (CA 36) studied the effect of cigarette smoke inhalation on pulmonary BP hydroxylase (AHH) activity in rats, and reported the following: (1) When rats were exposed to the smoke from 5 cigarettes per hour for 1 to 4 hours, an initial decrease in AHH activity at 1 hour was observed, followed by a substantial increase at 2, 3, and 4 hours (figure 8). (2) This effect was blocked by actinomycin D and puromycin (inhibitors of RNA and protein synthesis) (figure 9). (3) After

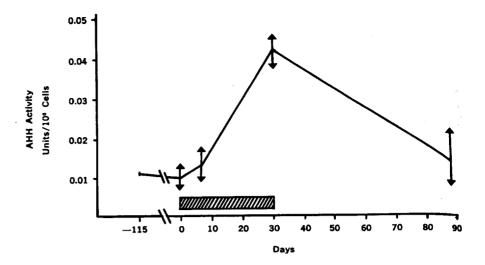


FIGURE 7.—Response of pulmonary macrophages in an individual to cigarette smoking. The shaded bar indicates duration of smoking. The vertical lines indicate the range of duplicate determinations at each time period.

SOURCE : Cantrell, E. T., et al. (OA 3).

4 hours of exposure to cigarette smoke, maximal AHH activity was observed at 24 hours (28-fold increase); AHH activity then dropped markedly at 6 days post-exposure, probably owing to the rapid turnover of this enzyme (figure 10) when the inducing hydrocarbons were removed from the lung. (4) In experiments in which the duration of exposure to cigarette smoke was altered, AHH activity increased with increased duration of exposure (figure 11); with as little as a 30-second exposure, at 24 hours a twofold increase in AHH activity was observed. This is in agreement with the observations of Miller and Gelboin, in Gelboin, et al. (CA 7), who utilized hamster embryo cells and noted that short exposure to benzo(a)anthracene (2 minutes) resulted in elevations of AHH activity for at least 12 hours. If the metabolites of polyaromatic hydrocarbons are important in pulmonary carcinogenesis, the results of these experiments lend evidence to support the hypothesis that these metabolites would be formed in increased concentrations in the lungs of smokers, and thus would lead to increased risk of tumor formation in smokers. If, on the other hand, the metabolites were noncarcinogenic, the increase in AHH activity may be looked on as a protective device against untoward effects on the parent compound (CA 34).

The relationship between pulmonary infection and AHH activity was investigated by Nettesheim, et al.  $(CA \ 16)$  who found that at 10 days post-inoculation of influenza virus, AHH activity was reduced in mouse lung tissue to 20 percent of control levels.

Flesher and Sydnor  $(CA \ 6)$  reported the synthesis of 6hydroxymethylbenzo (a) pyrene by incubation of benzo (a) pyrene with rat liver homogenates as a result of enhanced AHH activity. This metabolite was carcinogenic; it produced sarcomas in rats when injected subcutaneously, as did injection of benzo-(a) pyrene and 6-methylbenzo (a) pyrene. No control rats were utilized. The authors postulated that methylation and/or hydroxymethylation may be a key step in the metabolism of benzo(a) pyrene, and that the products thus formed may be potent carcinogenic agents in vivo. The fact that 100 percent of the injected rats developed sarcomas, and that no sham treated or solvent injected rats (controls) were utilized, limit the conclusions which may be drawn from this study.

Flaks, et al. (CA 5) demonstrated that the 7-hydroxymethyl-12-methyl and 12-hydroxymethyl-7-methyl derivatives of 7,12dimethylbenz(a)anthracene showed similar carcinogenic potencies to the parent compound. In testing for the carcinogenicity

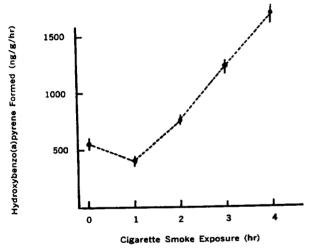


FIGURE 8.—Effect of cigarette smoke on benzo(a)pyrene-hydroxylase activity in rat lung. Four rats were placed in a chamber and exposed continuously to smoke from 5 cigarettes per hour for various time periods. After exposure, the rats were killed and the lungs were examined for benzo(a)pyrene-hydroxylase activity. The data are representative of 4-5 experiments (mean  $\pm$  SE).

SOURCE : Welch, R. M., et al. (CA 36).

of these compounds, these investigators utilized the mouse lung explant experimental model.

Nitrogen dioxide is a known component of cigarette smoke. Palmer, et al. (CA 18) found no change in AHH activity of tracheobronchial mucosa of rabbits after exposure to 5, 20, and 50 p.p.m. of NO<sub>2</sub>.

#### **ORAL CANCER**

#### Introduction

In the United States, oral cancers comprise approximately 2.5 percent of all cancers reported. These include cancer of the oropharynx, lip, tongue, hard and soft palate, floor of the mouth, gingiva, alveolar mucosa, and buccal mucosa. The relationships of cigarette and pipe/cigar smoking to the development of oral cancer are summarized below:

1. Prospective and retrospective studies have shown an association between mortality for oral cancer and tobacco usage in men and women.

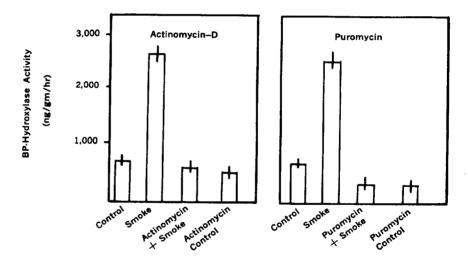


FIGURE 9.—Effect of actinomycin and puromycin pretreatment on the induction of benzo(a)pyrene-hydroxylase by cigarette smoke in the rat. Rats were treated with actinomycin or puromycin and exposed to cigarette smoke for 4 hours. Benzo(a)pyrene-hydroxylase was measured in lung immediately after exposure. Results represent the mean  $\pm$  SE from 4 rats.

SOURCE : Welch, R. M., et al. (CA 36).

2. This association has been demonstrated for all different modes of tobacco usage—cigarette and pipe/cigar smoking, tobacco and snuff chewing, reverse smoking, and "pan" chewing.

3. Several studies have shown that the development of recurrent oral cancers has a highly significant correlation with continued smoking.

4. Tobacco usage may act in concert with alcohol consumption to increase the risk of development of oral cancer.

5. The association between tobacco use and oral cancer in both men and women has been demonstrated for Caucasian, Indian, and Asian populations.

6. Epidemiologic data suggest that premalignant lesions in the oral cavity (e.g., leukoplakia) are associated with tobacco usage.

7. Results from experimental studies indicate that cigarette smoke may contain tumor promoters active in oral carcinogenesis and is a promoting agent in the hamster cheek pouch.

## Epidemiologic Studies

In a study of 483 patients with cancer of the mouth and pharynx selected from three New York City VA hospitals, Rothman and Keller (CA 21) found that the relative risks of development of

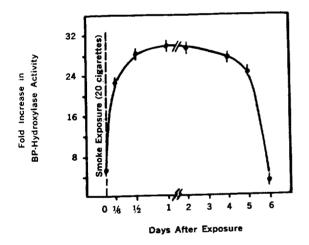


FIGURE 10.—Time course for maximum induction of benzo(a) pyrene-hydroxylase in lung after exposure of rats to cigarette smoke. Rats were exposed to cigarette smoke from 20 cigarettes (4 hours) and killed at various times after exposure. The activity of benzo(a) pyrene-hydroxylase was determined at various intervals after exposure. Each point represents the mean  $\pm$  SE from 3 rats.

SOURCE : Welch, R. M., et al. (CA 36).

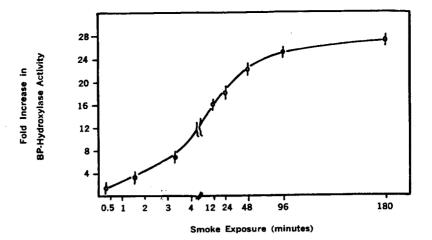


FIGURE 11.—The relationship between lung benzo(a)pyrene-hydroxylase activity and the duration of exposure to cigarette smoke in the rat. Rats were exposed to cigarette smoke from 30 seconds to 180 minutes and killed 24 hours after exposure; the lung benzo(a)pyrene-hydroxylase was measured. Each result represents the mean  $\pm$  SE from 3 rats.

SOURCE : Welch, R. M., et al. (CA 36).

these cancers were higher for men who consumed either tobacco or alcohol than for nonsmokers and nondrinkers. When both tobacco and alcohol consumption were present, dose-response relationships for combinations of the two were demonstrated (table 2). The data presented strongly suggest that both independent and additive effects of tobacco and alcohol consumption were operative in the development of these oral cancers. The authors concluded that the increases in the relative risks of development of these oral cancers produced by smoking and alcohol consumption were additive and, therefore, independent.

Ramanathan, et al. (CA 20) examined 407 medical attendants and health workers in Malaysia for evidence of oral precancerous lesions. The authors found significant relations between

TABLE 2.—Relative risk*	of oral	cancer	according	τo	ievei	oj	ex-
posure							

Town I af an

		0	(cigaret <20	Smoking te equivalents/ds 20-39	1y) 40+
Alcohol	0	1.00	1.52	1.43	2.43
(oz./day)	< 0.4	1.40	1.67	3.18	3.25
(0207 4043)	0.4-1.5	1.60	4.36	4.46	8.21
	1.6+	2.33	4.13	9.59	15.5

•Risks are expressed relative to a risk of 1.00 for persons who neither smoked nor drank. SOURCE: Rothman, K., Keller, A. (CA \$1). tobacco smoking (P <.05) and mixed habit (smoking, chewing, and/or drinking) (P <.001), and the prevalence of oral precancerous lesions in Malay men. Significant differences in the prevalence of oral precancerous lesions were also observed between Indian men with smoking, chewing, and mixed habit and those without these habits. Many oral precancerous lesions were found among women who used tobacco, but the control group of women was too small to make statistically significant comparisons.

Was too small CA 13) retrospectively studied 356 men with squamous cell carcinoma of the oral cavity, matching 316 of these patients with controls of similar age and smoking habits. They concluded that alcohol consumption was significantly correlated with development of oral cancer. They then took 96 of the matched pairs who had similar drinking habits and found no differences in smoking habits.

# CANCER OF THE ESOPHAGUS

1. Prospective and retrospective studies have shown a relationship between cigarette smoking and mortality from esophageal carcinoma in men and women.

agear carcinoma in mon una sub-2. Dose-response relationships have been demonstrated for this association.

3. These relationships have been observed in Caucasian, Asian, and American Indian populations.

4. The effect of cigarette smoking on esophageal cancer mortality rates has been shown to be independent of and synergistic with the effect of alcohol consumption.

5. Experimental data show that benzo(a) pyrene can induce esophageal cancer in mice.

# PANCREATIC AND GASTRIC CANCER

1. Data from prospective and retrospective studies of men and women have demonstrated an association between smoking and mortality from pancreatic cancer.

2. Dose-response relationships have been shown for this association.

3. No firm relationship between stomach cancer and cigarette smoking has been established.

Smoking has been established. Wynder, et al. (CA 40, 41), in a retrospective study of 100 men and 42 women with adenocarcinoma of the pancreas, found a significantly higher percentage of male cigarette smokers (P

<.025), female cigarette smokers (P <.05), male cigarette and pipe/cigar smokers (P < .025), and male cigar smokers (P < .025) in the pancreatic cancer group than in the age, sex, and racematched controls. For male cigarette smokers, a dose-response relationship was demonstrated for numbers of cigarettes consumed in the pancreatic cancer group (figure 12). The number of cases of women smokers with pancreatic cancer was too small to draw statistically significant conclusions with regard to dose-response relationships. Patients who smoked cigars only had a relative risk of 3.1 compared to nonsmokers, and this was also statistically significant (P <.025). (Although the association between cigarette smoking and pancreatic cancer was significant, it was not as strong as the association between cigarette smoking and lung cancer.) Patients who smoked pipes predominantly did not demonstrate a significantly higher risk of development of pancreatic cancer than nonsmokers.

Hirayama (CA 9) reported on several previous studies done on Japanese populations. In a retrospective study of 454 patients

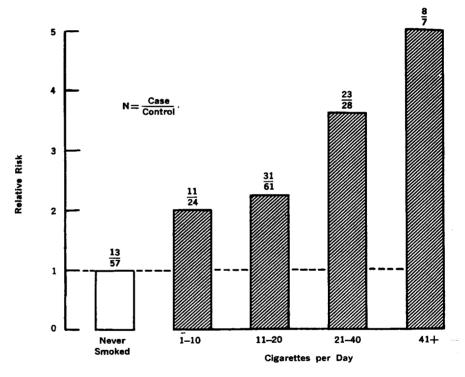


FIGURE 12.—Relative risk of pancreatic cancer by number of cigarettes smoked in males.

SOURCE : Wynder, E. L., et al. (CA 41).



with gastric cancer in Kanagawa prefecture from 1960 to 1961, he noted no association between smoking habits and gastric cancer. However, 67 percent of the cases were diagnosed either by X-ray or "clinical methods". In 1963, he studied six prefectures; in 1,524 patients with gastric cancer, there was "no striking association" between smoking habit and gastric cancer. In 1965, Hirayama began his prospective study of 265,118 adults. Analysis of the 3-year follow-up data revealed a higher death rate from gastric carcinoma for males who smoked cigarettes and drank hot green tea. In addition, the age-standardized death rate from gastric carcinoma for male smokers was 128 per 100,000 compared to 85 for nonsmokers; mortality ratios for male smokers:nonsmokers were 1.51. Differences between female smokers and nonsmokers were minimal. The author suggested that, in future studies, a detailed examination of the possible relationships between cigarette smoking and gastric cancer be performed.

## CANCER OF THE LARYNX

1. The epidemiologic, autopsy, and experimental data which suggest a strong association between cancer of the larynx and smoking habits have been reviewed in past editions of this report. No new data have been presented within the past year which significantly add to our knowledge of the association between smoking and laryngeal cancer.

# CANCER OF THE GENITOURINARY SYSTEM

### Introduction

1. The association between cancer of the urinary bladder and kidney and cigarette smoking has been reviewed in previous editions of this report. No new epidemiologic data has been published within the last 12 months which amplifies our knowledge of this association.

2. Data from experimental studies dealing with tryptophan metabolism have demonstrated that metabolites of tryptophan can be carcinogenic in the bladders of mice. These metabolites are found in increased amounts in the urine of patients with non-occupational bladder carcinomas. Some data show an effect of cigarette smoking on tryptophan metabolism, while other data have not shown such an effect.

#### Epidemiologic Study

Thomas (CA 30), in a retrospective study on cytologic and histologic abnormalities of the uterine cervix, reported a significant association between current smoking habits and the incidence of carcinoma in situ (P <.05), with a relative risk for smokers being 1.71 (P <.05). The "adjusted" risk for smokers was 1.47 times that of the nonsmokers. Intensity and duration of smoking were not analyzed; ex-smokers were also not accounted for. The controls consisted of a hospitalized group of patients with normal cervical smears and may have contained a higher percentage of smokers than the population as a whole. Further epidemiologic studies are needed for full investigation of the relationship between cigarette smoking and development of carcinoma in situ of the uterine cervix, as suggested by this study.

#### **Experimental Studies**

#### Humans

Schievelbein, et al. (CA 23) reported no significant differences in the excretion of various urinary metabolites of tryptophan between smokers and nonsmokers, nor between patients with bladder carcinoma (also smokers) and those without this carcinoma. Problems in the design of this study limit the conclusions which may be drawn from the data.

### Animals

Wagle and Lee (CA 33) found a 2 percent incidence of transitional cell bladder tumors in rats whose bladders were implanted with pellets of cigarette smoke condensate. A total of 23 percent of the rats developed squamous metaplasia.

## SUMMARY OF RECENT FINDINGS ON THE RELATIONSHIP OF SMOKING AND CANCER

- 1. Recent epidemiologic evidence confirms the finding that cigarette smoking is the major cause of lung cancer for both men and women.
- 2. Current evidence suggests that, even in the presence of a possible genetic susceptibility to the development of lung cancer, cigarette smoking remains the major cause of lung cancer.
- 58

- 3. Results from several studies demonstrated a dose-response relationship between smoking and oat cell carcinoma; a major prospective study demonstrated such a relationship for well-differentiated squamous cell carcinoma, oat cell carcinoma, and adenocarcinoma.
- 4. The current epidemiologic data suggest that the incidence of lung cancer in women continues to rise. The rising incidence of lung cancer in women correlates well with the increasing trends in smoking among women.
- 5. Present data are conflicting with regard to dose-response relationships for cigar and pipe smokers and the development of lung cancer; the data are consistent for the fact that light cigar smokers are at a low risk of developing lung cancer.
- 6. Recent data confirm the synergistic effect of asbestos and smoking exposure on the risk of developing lung cancer in both men and women.
- 7. Results from experimental studies in hamsters continue to demonstrate that exposure to benzo(a)pyrene results in the production of respiratory tract malignancies, especially squamous cell carcinomas.
- 8. Data from experimental studies in animals suggest that chronic respiratory infections may enhance the carcinogenicity of components of cigarette smoke, as may alterations in the immune system.
- 9. Current evidence suggests that components of cigarette smoke induce AHH activity in pulmonary macrophages in humans and in pulmonary parenchymal tissue and embryo cells in animals. The role of AHH in tumorigenesis and/or as a host defense mechanism against potential carcinogens is presently unclear.
- 10. Recent epidemiologic data strongly indicate that cigarette smoking plays an independent role in the development of oral cancer.
- 11. Recent epidemiologic data confirm the association between smoking and pancreatic cancer.

## CANCER REFERENCES

- 1. ARELLANO, M. G., LINDEN, G., DUNN, J. E., JR. Cancer patterns in Alameda County California. British Journal of Cancer 26(6):473-482, December 1972.
  - 59

- BERRY, G., NEWHOUSE, M. L., TUROK, M. Combined effect of asbestos exposure and smoking on mortality from lung cancer in factory workers. Lancet 2(7775) : 476-479, September 2, 1972.
- CANTRELL, E. T., WARR, G. A., BUSBEE, D. L., MARTIN, R. R. Induction of aryl hydrocarbon hydroxylase in human pulmonary alveolar macrophages by cigarette smoking. Journal of Clinical Investigation 52(8) : 1881-1884, August 1973.
- FERON, V. J., DE JONG, D., EMMELOT, P. Dose-response correlation for the induction of respiratory-tract tumours in Syrian Golden hamsters by intratracheal instillations of benzo(a)pyrene. (Letter). European Journal of Cancer 9(3): 387-390, May 1973.
- FLAKS, A., HAMILTON, J. M., CLAYSON, D. B., SIMS, P. Evaluation of the carcinogenic activity of the hydroxymethyl derivatives of 7,12dimethylbenz(a) anthracene by an *in vitro-in vivo* technique. International Journal of Cancer 10(3): 548-551, November 15, 1972.
- FLESHER, J. W., SYDNOR, K. L. Possible role of 6-hydroxymethylbenzo(a)pyrene as a proximate carcinogen of benzo(a) pyrene and 6-methylbenzo(a) pyrene. International Journal of Cancer 11(2) : 433-437, March 15, 1973.
- GELBOIN, H. V., WIEBEL, F. J., KINOSHITA, N. Microsomal aryl hydrocarbon hydroxylases: On their role in polycyclic hydrocarbon carcinogenesis and toxicity and the mechanism of enzyme induction. IN: Boyd, G. S., Smellie, R. M. S. (Editors). Biological Hydroxylation Mechanisms. Biochemical Society Symposia No. 34:103-133, 1972.
- HEIDENDAL, G.-K., FONTANA, R. S., TAUXE, W. N. Radioactive xenon pulmonary studies in the smoker. Cancer 30(5) : 1358-1367, November 1972.
- 9. HIRAYAMA, T. Epidemiology of stomach cancer. GANN Monograph on Cancer Research 11 : 3-19, 1971.
- HOFFMANN, D. Benzo(a) pyrene in polluted air. Preventive Medicine 1(3): 450-451, August 1972.
- 11. JHA, V. K., ROY, D. C., RAVINDRAN, P. Bronchogenic carcinoma—a clinico-pathological study. Indian Journal of Chest Diseases 14(2): 78-85, April 1972.
- 12. KENNEDY, A. Relationship between cigarette smoking and histological type of lung cancer in women. Thorax 28(2) : 204-208, March 1973.
- LEE, W. Y., TERRIS, M., KELLER, A. Z. Relation of alcohol and tobacco to cancer of the mouth and pharynx. Paper presented to the Epidemiology Section at the Annual Meeting of the American Public Health Association, Atlantic City, N. J., November 14, 1972. 10 pp.
- MOHR, U., ALTHOFF, J., PAGE, N. Tumors of the respiratory system induced in the common European hamster by N-diethylnitrosamine. Journal of the National Cancer Institute 49(2) : 595-597, August 1972.
- NATIONAL INSTITUTE OF ENVIRONMENTAL HEALTH SCIENCES. Rall, D. (Moderator), Selikoff, I. J. (Chairman). Biological effects of asbestos. National Institutes of Health Combined Clinical Staff Conference, Bethesda, U.S. Department of Health, Education, and Welfare, February 1, 1973. 36 pp.
- 60

- 16. NETTESHEIM, P., SCHREIBER, H., CREASIA, D. A., RICHTER, C. B. Respiratory infections and the pathogenesis of lung cancer. Recent Results in Cancer Research In Press, 1973.
- 17. NEWHOUSE, M. L., BERRY, G., WAGNER, J. C., TUROK, M. E. A study of the mortality of female asbestos workers. British Journal of Industrial Medicine 29(2) : 134-141, April 1972.
- 18. PALMER, M. S., EXLEY, R. W., COFFIN, D. L. Influence of pollutant gases on benzpyrene hydroxylase activity. Archives of Environmental
- Health 25(6): 439-442, December 1972. 19. PINKERTON, H. Effects of adjuvants on benzpyrene tumorigenesis in hamsters. Proceedings of the Society for Experimental Biology and
- Medicine 141(3) : 1089-1091, December 1972. 20. RAMANATHAN, K., KEAT, T. C., CANAGANAYAGAM, A., RETNANESAN, A. Frequency of oral precancerous conditions in 407 Malaysians-with correlation to oral habits. Medical Journal of Malaysia 27(3) : 173-
- 181, March 1973. 21. ROTHMAN, K., KELLER, A. The effect of joint exposure to alcohol and tobacco on risk of cancer of the mouth and pharynx. Journal of Chronic Diseases 25(12) : 711-716, December 1972.
- 22. SAFFIOTTI, U., MONTESANO, R., SELLAKUMAR, A. R., KAUFMAN, D. G.
- Respiratory tract carcinogenesis induced in hamsters by different dose levels of benzo(a) pyrene and ferric oxide. Journal of the National Cancer Institute 49(4) : 1199-1204, October 1972.
- 23. SCHIEVELBEIN, H., LOSCHENKOHL, K., KUNTZE, I., RAHLFS, V. Tryptophane metabolism, cancer of the urinary bladder and smoking habits. Zeitschrift für Klinische Chemie und Klinische Biochemie 10(10) : 445-449, 1972.
- 24. SCHLESINGER, R. B., LIPPMANN, M. Particle deposition in casts of the human upper tracheobronchial tree. American Industrial Hygiene Association Journal 33(4) : 237-251, April 1972.
- 25. SCHNEIDERMAN, M. A., LEVIN, D. L. Trends in lung cancer. Mortality, incidence, diagnosis, treatment, smoking, and urbanization. Cancer 30(5) : 1320-1325, November 1972.
- 26. SCHREIBER, H., NETTESHEIM, P., LIJINSKY, W., RICHTER, C. B., WALBURG, H. E., JR. Induction of lung cancer in germfree, specific-pathogenfree, and infected rats by N-nitrosoheptamethyleneimine: Enhancement by respiratory infection. Journal of the National Cancer Institute 49(4) : 1107-1114, October 1972.
- 27. SELLAKUMAR, A. R., MONTESANO, R., SAFFIOTTI, U., KAUFMAN, D. G. Hamster respiratory carcinogenesis induced by benzo(a) pyrene and different dose levels of ferric oxide. Journal of the National Cancer Institute 50(2) : 507-510, February 1973.
- 28. SILVERBERG, E., HOLLEB, A. K. Cancer statistics 1973. A Cancer Journal for Clinicians 23(1) : 2-27, January-February 1973.
- 29. STANTON, M. F., MILLER, E., WRENCH, C., BLACKWELL, R. Experimental induction of epidermoid carcinoma in the lungs of rats by cigarette smoke condensate. Journal of the National Cancer Institute 49(3): 867-877, September 1972.
- 30. THOMAS, D. B. An epidemiologic study of carcinoma in situ and squamous dysplasia of the uterine cervix. American Journal of Epidemiology 98(1) : 10-28, July 1973.
  - 61

- TIDINGS, J., BROSS, I. D. J. Note on lung cancer among cigar and pipe smokers. Preventive Medicine 1(4): 543-546, December 1972.
- TOKUHATA, G. K. Cancer of the Lung: Host and Environmental Interaction. Pennsylvania Department of Health, Harrisburg, Pennsylvania, September 1972. 48 pp.
- WAGLE, D. G., LEE, J. Experimental bladder carcinogenesis.—Using cigarette smoke condensate in the rat bladder. Journal of Surgical Oncology 5(3):197-203, 1973.
- WATTENBERG, L. W. Dietary modification of intestinal and pulmonary aryl hydrocarbon hydroxylase activity. Toxicology and Applied Pharmacology 23(4): 741-748, December 1972.
- WEISS, W., BOUCOT, K. R., SEIDMAN, H., CARNAHAN, W. J. Risk of lung cancer according to histologic type and cigarette dosage. Journal of the American Medical Association 222(7) : 799-801, November 13, 1972.
- WELCH, R. M., CAVALLITO, J., LOH, A. Effect of exposure to cigarette smoke on the metabolism of benzo(a)pyrene and acetophenetidin by lung and intestine of rats. Toxicology and Applied Pharmacology 23(4): 749-758, December 1972.
- 37. WYNDER, E. L. Etiology of lung cancer. Reflections on two decades of research. Cancer 30(5): 1332-1339, November 1972.
- WYNDER, E. L., HOFFMANN, D. Less harmful ways of smoking. Journal of the National Cancer Institute 48(6) : 1749-1758, June 1972.
- WYNDER, E. L., MABUCHI, K. Lung cancer among cigar and pipe smokers. Preventive Medicine 1(4): 529-542, December 1972.
- WYNDER, E. L., MABUCHI, K., MARUCHI, N., FORTNER, J. G. A case control study of the pancreas. Cancer 31(3) : 641-648, March 1973.
- WYNDER, E. L., MABUCHI, K., MARUCHI, N., FORTNER, J. G. Epidemiology of cancer of the pancreas. Journal of the National Cancer Institute 50(3): 645-667, March 1973.
- 42. YESNER, R., GELFMAN, N. A., FEINSTEIN, A. R. A reappraisal of histopathology in lung cancer and correlation of cell types with antecedent cigarette smoking. American Review of Respiratory Disease 107(5): 790-797, May 1973.

#### **CANCER SUPPLEMENTAL REFERENCES**

#### Part I

(Articles which were reviewed but not discussed in the text, providing data confirming well-established relationships between smoking and cancer.)

- 73-0039. ANDERSSON, L. Aktuella framsteg inom urologisk kirurgi. (Current progress in urological surgery.) Lakartidningen 69(18) : 2178-2183, April 26, 1972.
- 72-0933. ASAL, N. R., ANDERSON, P. S., JR. The etiology of lung cancer in northeastern Oklahoma. Health Services Report 87(8) : 743-748, October 1972.
- 62

- 72-0634. AZHAR KHAN, M., JAFAREY, N. A. Oral exfoliative cytology for diagnosis of oral lesions. Journal of the Pakistan Medical Association 22(1): 3-6, January 1972.
- sociation 22(1): 3-0, January 1972.
   73-0283. BARNES, R. Asbestos and malignant diseases. Medical Journal of Australia 2(20) : 1107-1112, November 11, 1972.
- Australia 2(20). 1101-1112, attraction of the upper aero-digestive tract. Study of 100 cases.) Ouest Medical 25(16) 1543-1548, September 10, 1972.
- 73-0284. BEDROSSIAN, C. W. M. Coexistent emphysema and bronchogenic carcinoma. Cancer Bulletin 24(6) : 102-107, November-December 1972.
- 73-0151. BIBUS, B. Die papillaren Tumoren der Hamwege. (Papillary tumors of the urinary tract.) Wiener Medizinische Wochenschrift 122(37) : 511-514, September 9, 1972.
- 73-0787. BILGIC, I. Primary bronchial carcinoma. A clinical study of 100 cases. Hacettepe Bulletin of Medical Surgery 3(3-4) : 192-208,
- 1970. 72-1070. CECILIONI, V. A. Lung cancer in a steel city: Its possible relation to fluoride emissions. Fluoride 5(4) : 172-181, October 1972.
- 72-0730. CHARDOT, C., DARTOIS, D. De l'importance des tares associées dans la survie à long terme des malades atteints d'epithéliomas aérodigestifs supérieurs. (The importance of associated physical defects in the long term survival of carcinoma of the upper air and food passages.) Bulletin du Cancer 59(1) : 87-100, January-March 1972.
- 72-1267. CHAUDHURI, M. R. Primary mixed carcinomas of the bronchus. Acta Pathologica Japonica 22(3) : 555-564, August 1972.
- 73-0620. CHAUDHURI, M. R. Primary pulmonary cavitating carcinomas. Thorax 28(3) : 354-366, May 1973.
- 72-0637. CHAWLA, T. N., MATHUR, M. N., MISRA, R. K. Oral environmental influence in the causation of leukoplakia. (A study of tobacco, quid and betal chewing.) Journal of the Indian Dental Association 41(3): 65-68, 1969.
- 73-0152. CLEMMESEN, J., NIELSEN, A. Age-adjusted mortality rates for lung cancer plotted against national cigarette consumption. Acta Pathologica et Microbiologica Scandinavica, Section A 81(1) : 95-96, 1973.
- 72-0489. COLE, P., MACMAHON, B. Attributable risk percent in case-control studies. British Journal of Preventive and Social Medicine 25(4): 242-244, November 1971.
- 72-0935. COUNCIL OF EUROPE. Lung Cancer in Western Europe. Council of Europe. Second Edition, Strasbourg, 1972. 218 pp.
- 73-0445. DARGENT, M., NOEL, P., PIERLUCA, P. Résultats d'une étude nécropsique de la muqueuse oesophagienne chez des sujets ayant présenté des cancers de la sphère oto-pharyngolaryngée. (Results of a necropsy study of esophageal mucus in subjects with cancer of the otopharyngolaryngeal region.) Bulletin de l'Académie Nationale de Médecine 156 (12/13): 408-415, 1972.
  - 63

- 73-0153. DE CORRAL SALETA, F. J. Clinica de los tumores vesicales. (Clinical signs of bladder tumors.) Archivos Espanoles de Urologia 25(2): 209-224, 1972.
- 72-0490. DOLGINTSEV, V. I. Matematicheskiye metody v epidemiologii zlokachestvennykh opykholey. (Mathematical methods in the epidemiology of malignant tumors.) Voprosy Onkologii 17(8): 95-101, 1971.
- 73-0403. DONTENWILL, W., ELMENHORST, H., HARKE, H.-P., RECKZEH, G., WEBER, K. H., MISFELD, J., TIMM, J. Experimentelle Untersuchungen über die tumorerzeugende Wirkung von Zigarettenrauch-Kondensaten an der Mäusehaut. III. Miteilung: Untersuchungen zur Identifizierung und Anreicherung tumorauslösender Fraktionen. (Experimental studies on tumorigenic activity of cigarette smoke condensate on mouse-skin. Third communication. Investigations with regard to identifying and enriching the tumor-inducing fraction.) Zeitschrift für Krebsforschung 73(3): 305-314, January 29, 1970.
- 72-0733. DROGENDIJK, A. C. De vrouw en het roken-longkankervraagstuk. (Women and the smoking-lung cancer problem.) Nederlands Tijdschrift voor Geneeskunde 116(23) : 957-960, June 3, 1972.
- 73-0446. ESTEVEZ VALDEZ, R. Analisis e informacion estadistica de 435 historias clinicas de los pacientes egresados del Servicio de Neumologia desde el lo de Marzo hasta el 31 de Agosto de 1970. (Analysis and statistical information on 435 clinical histories of discharged patients from the Pneumological Service from March 1 to August 31, 1970.) Revista Cubana de Medicina 11(2): 153-162, March-April 1972.
- 72-0736. FARR, H. W., ARTHUR, K. Epidermoid carcinoma of the mouth and pharynx 1960-1964. Journal of Laryngology and Otology 86(3): 243-253, March 1972.
- 72-0941. FERON, V. J., EMMELOT, P., VOSSENAAR, T. Lower respiratory tract tumours in Syrian golden hamsters after intratracheal instillations of diethylnitrosamine alone and with ferric oxide. European Journal of Cancer 8(4): 445-449, August 1972.
- 73-0407. GIACOBBE, E., CARUSO, P. L. Cytologic changes in the oral cavity of reverse smokers. Acta Cytologica 17(1): 49-50, January-February 1973.
- 72-0492. GSELL, O. R., ABELIN, T. Cigar and pipe smoking in relation to lung cancer and excess mortality. Journal of the National Cancer Institute 48(6): 1795-1803, June 1972.
- 72-0907. HAMNER, J. E., III. Betel quid inducement of epithelial atypia in the buccal mucosa of baboons. Cancer 30(4): 1001-1005, October 1972.
- 72-0714. HAPPERT, J. L., ENGEL, J. C. Le role nocif du tabac vu par l'expérimentateur. (The noxious effects of smoking in experimental pathology.) Revue de Tuberculose et de Pneumologie 36(2): 209-224, March 1972.
- 72-0638. HEALY, T. M. Carcinoma of the lung: 325 cases. Irish Journal of Medical Sciences 140: 564-571, 1971.
- 72-0493. JAYANT, K., BALAKRISHNAN, V., SANGHVI, L. D. A note on the distribution of cancer in some endogamous groups in Western India. British Journal of Cancer 25(6): 611-619, December 1971.
- 64

- 72-0494. KANNERSTEIN, M., CHURG, J. Pathology of carcinoma of the lung associated with asbestos exposure. Cancer 30(1): 14-21, July
- 72-0495. KENNEDY, A. Lung cancer in young adults. British Journal of Diseases of the Chest 66(2): 147-154, April 1972.
- 73-0448. KHAN, M. A., JARAREY, N. A. Oral exfoliative cytology for diagnosis or oral lesions. Journal of the Pakistan Medical Association 22(1) : 3-6, January 1972.
- 73-0449. KISSIN, B., KALEY, M. M., SU, W. H., LERNER, R. Head and neck cancer in alcoholics. The relationship to drinking, smoking, and dietary patterns. Journal of the American Medical Association 224(8): 1174-1175 May 21, 1973.
- 72-0496. Koszarpwski, T. Rak pluca. (Lung cancer.) Polski Przeglad Chirurgiczny 44(1): 9-13, 1972.
- 72-1078. LEMOINE, J. M. Tabac et cancers bronchiques des femmes. (Tobacco and bronchial cancers in women.) Rehabilitation, Präventivmedizin, Physikalische Medizin, Sozialmedizin 25 (1/2): 39-40, 1972.
- 72-0738. LEMOINE, J. M., FAUVET, J. Cancers bronchiques des femmes et tabac. (Bronchial carcinoma and smoking in women.) Revue de Tuberculose et de Pneumologie 36(2): 297-300, March 1972.
- 72-1079. MEHTA, F. S., GUPTA, P. C., DAFTARY, D. K., PINDBORG, J. J., CHOKSI, S. K. An epidemiologic study of oral cancer and precancerous conditions among 101,761 villagers in Maharashtra, India. International Journal of Cancer 10(1): 134-141, July 15, 1972.
- 72-0739. MEHTA, F. S., SAHLAR, B. E., DAFTARY, D. K., GUPTA, P. C., PIND-BORG, J. J. A correlative histocytological study of carcinoma and epithelial atypia of the palate among Indian reverse smokers. British Journal of Cancer 26(3) : 230-233, September 1972.
- 73-0985. MEHTA, F. S., SHROFF, B. C., GUPTA, P. C., DAFTARY, D. K. Oral leukoplakia in relation to tobacco habits. A ten-year follow-up study of Bombay policemen. Oral Surgery, Oral Medicine, and Oral Pathology 34(3): 426-433, September 1972.
- 72-0642. MERRICK, D. K., CARR, D. T., PAYNE, W. S., WOOLNER, L. B. Multiple primary cancer of the lung. Geriatrics 27(6): 71-79, June 1972.
- 72-0740. MEYER, A., ROCHEMAURE, J., NADJAR-FOSSÉ, G., BIENTZ, M. Cancers primitifs épidermoïdes des bronches et tabac. (Primary epidermoid carcinoma of the bronchi and smoking.) Revue de Tuberculose et de Pneumologie 36(2): 312-316, March 1972.
- 73-0059. MICIETA, I., VAGAC, M., BADALÍK, L., ČECHVALOVA, A. Úvaha o niektorych príznakoch pri diagnostike bronchogénneho karcinómu. (Certain symptoms to be taken into consideration in the diagnosis of bronchogenic carcinoma.) Bratislavské Lekárske Listy 58(3): 353-359, September 1972.
- 72-0771. OKAMOTO, T., CHAN, P. C., SO, B. T. Effect of tobacco, marihuana and benzo(a) pyrene on aryl hydrocarbon hydroxylase in hamster lung. Life Sciences 11(15, Part II): 733-741, 1972.
- 72-0742. PINDBORG, J. J., MEHTA, F. S., DAFTARY, D. K., GUPTA, P. C., BHONSLE, R. B. Prevalence of oral lichen planus among 7,639 Indian villagers in Kerala, South India. Acta Dermato-Venereologica 52(3): 216-220, 1972.

- 73-0044. PUTNEY, F. J., CHAPMAN, C. E. Carcinoma of the larynx: Analysis of 311 cases treated surgically. Annals of Otology, Rhinology and Laryngology 81(4): 455-464, August 1972.
- 72-1273. RAMANATHAN, K. Oral carcinoma in the first three decades of life. Medical Journal of Malaysia 27(1): 20-26, September 1972.
- 73-0630. RAMULU, C., RAJU, M. V. S., VENKATARATHNAM, G., REDDY, C. R. R. M. Nicotine stomatitis and its relation to carcinoma of the hard palate in reverse smokers of chuttas. Journal of Dental Research 52(4): 711-718, July-August 1973.
- 72-0743. RAMULU, C., REDDY, C. R. R. M. Carcinoma of the hard palate and its relation to reverse smoking. International Surgery 57(8): 636-641, August 1972.
- 72-1265. REDDY, C. R. R. M., RAMULU, C., RAJU, M. V. S., REDDY, P. G. Relation of reverse smoking and other habits to the development of stomatitis nicotina. Indian Journal of Cancer 9(3): 223-230, September 1972.
- 72-1306. ROED-PETERSEN, B., GUPTA, P. C., PINDBORG, J. J., SINGH, B. Association between oral leukoplakia and sex, age, and tobacco habits. Bulletin of the World Health Organization 47(1): 13-19, 1972.
- 72-0745. SILVERMAN, S., JR., GRIFFITH, M. Smoking characteristics of patients with oral carcinoma and the risk for second oral primary carcinoma. Journal of the American Dental Association 85(3): 637-640, September 1972.
- 72-0193. STELL, P. M. Smoking and laryngeal cancer. Lancet 1(7751): 617-618, March 18, 1972.
- 72-0746. WAGNER, J. C. Current opinions on the asbestos cancer problem. Annals of Occupation Hygiene 15 (1): 61-64, April 1972.
- 73-0454. WAPNICK, S., CASTLE, W., NICHOLLE, D., ZANAMWE, L. N. D., GELFAND, M. Cigarette smoking alcohol and cancer of the oesophagus. South African Medical Journal 46(51): 2023-2026, December 23, 1972.
- 73-0634. WEISS, W. Cigarette smoke as a carcinogen. American Review of Respiratory Disease 108(2): 364-366, August 1973.
- 73-0616. WEISS, W., LANGSTON, H. T. Lung cancer-future projection. (Letters). Journal of Thoracic and Cardiovascular Surgery 65(2): 332-334, February 1973.
- 72-0953. WYNDER, E. L., MABUCHI, K. Etiological and preventive aspects of human cancer. Preventive Medicine 1(3): 300-334, August 1972.

#### Part II

## (Additional articles which were reviewed but not discussed in the text.)

- 73-0281. ABBEY SMITH, R., NIGAM, B. K., THOMPSON, J. M. Influence of parental age on survival after resection for lung carcinoma. Lancet 1(7808): 843-845, April 21, 1973.
- 72-0727. ABSE, D. W., WILKINS, M. M., KIRSCHNER, G., WESTON, D. L., BROWN, R. S., BUXTON, W. D. Self-frustration, nighttime smoking and lung cancer. Psychosomatic Medicine 34(5): 395-404, September-October 1972.
- 66

- 72-0900. AITIO, A., VAINIO, H., HANNINEN, O. Enhancement of drug oxidation and conjugation by carcinogens in different rat tissues.
- FEBS Letters 24(3): 237-240, August 15, 1972. 73-0011. ALAM, B. S., JARAMILLO, F. E., SCHLEGEL, J. U., DEROUEN, T. A. The effect of ascorbic acid upon bladder uptake of  $\beta$ -naphthylamine metabolites. Proceedings of the Society for Experimental
- Biology and Medicine 141(3): 1008-1013, December 1972. 72-0901. ALEXANDROV, K., FRAYSSINET, C. The effect of cigarette-smoke condensate on the in vitro fixation of benzo (a) pyrene on DNA.
- Experientia 28(8): 932-933, August 15, 1972. 73-0240. AMES, B. N., SIMS, P., GROVER, P. L. Epoxides of carcinogenic polycyclic hydrocarbons are frameshift mutagens. Science 176
- (4030) : 47-49, April 7, 1972. 73-0442. ARCHER, V. E., WAGONER, J. K., LUNDIN, F. E., JR. Uranium mining and cigarette smoking effects on man. Journal of Oc
  - cupational Medicine 15(3): 204-211, March 1973. BAUER, F. W., ROBBINS, S. L. An autopsy study of cancer patients. I. Accuracy of the clinical diagnosis (1955 to 1965), Boston City Hospital. Journal of the American Medical Association 221(13): 1471-1474, September 25, 1972.
- 72-0707. BENEDICT, W. F. Early changes in chromosomal number and structure after treatment of fetal hamster cultures with transforming doses of polycyclic hydrocarbons. Journal of the National Cancer Institute 49(2): 585-589, August 1972.
- 72-0698. BOCK, F. G., SWAIN, A. P., STEDMAN, R. L. Carcinogenesis assay of subfractions of cigarette smoke condensate prepared by solvent-solvent separation of the neutral fraction. Journal of the National Cancer Institute 49(2): 477-483, August 1972.
- 73-0618. BOUCOT, K. R., WEISS, W. Is curable lung cancer detected by semiannual screening? Journal of the American Medical Associa-
- tion 224(10): 1361-1365, June 4, 1973. 73-0243. BRIGGS, M. H., BRIGGS, M. Induction by topical corticosteroids of skin enzymes metabolizing carcinogenic hydrocarbons. British
- Journal of Dermatology 88(1): 75-81, January 1973. 72-1069. BROWN, R. R., FRIEDELL, G. H. LEKLEM, J. E. Tryptophan metabo-
- lism in patients with bladder cancer of occupational etiology. American Industrial Hygiene Association Journal 33(4): 217-222, April 1972.
- 72-1063. BURBANK, F. U.S. Lung cancer death rates begin to rise proportionately more rapidly for females than for males: A dose response effect? Journal of Chronic Diseases 25(8): 473-479,
- 72-1303. BURTNER, D., GOODMAN, M., MONTGOMERY, W. Elastic cartilaginous metaplasia of vocal cord nodules. Annals of Otology, Rhinology
- and Laryngology 81(6): 844-847, December 1972. 73-0040. CASEY, A. E., GRAVLEE, J. F., DOWNEY, E., COPELAND, H. A template of serum chemistries in cancer of the lung. Alabama
- Journal of Medical Sciences 9(4): 376-382, October 1972. 73-0621. CLEMMESEN, J., BREMERSKOV, V. Parallel morbidity age-curves for neoplasms of lung and bladder. Biomedicine 19(5): 198-199,
  - May 20, 1973.

- 73-0401. CROCKER, T. T., O'DONNELL, T. V., NUNES, L. L. Toxicity of benzo(a) pyrene and air pollution composite for adult human bronchial mucosa in organ culture. Cancer Research 33(1): 88-93, January 1973.
- 73-0758. DALE, M. M., EASTY, G. C., TCHAO, R., DESAI, H., ANDJARGHOLI, M. The induction of tumours in the guinea-pig with methylcholanthrene and diethylnitrosamine and their propagation in vivo and in vitro. British Journal of Cancer 27(6): 445-450, June 1973.
- 72-1268. DIPAOLO, J. A., TAKANO, K., POPESCU, N. C. Quantitation of chemically induced neoplastic transformation of BALB/3T3 cloned cell lines. Cancer Research 32(12): 2686-2695, December 1972.
- 73-0583. ESBER, H. J., MENNINGER, F. F., JR., BOGDEN, A. E., MASON, M. M. Immunological deficiency associated with cigarette smoke inhalation by mice. Archives of Environmental Health 27(2): 99-104, August 1973.
- 73-0447. FIGUEROA, W. G., RASZKOWSKI, R., WEISS, W. Lung cancer in chloromethyl methyl ether workers. New England Journal of Medicine 288(21): 1096-1097, May 24, 1973.
- 72-0491. GANGADHARAN, P., PAYMASTER, J. C. Leukoplakia—An epidemiological study of 1504 cases observed at the Tata Memorial Hospital, Bombay, India. British Journal of Cancer 25(4): 657-668, December 1971.
- 73-0252. GAUDIN, D., GREGG, R. S., YIELDING, K. L. Inhibition of DNA repair by cocarcinogens. Biochemical and Biophysical Research Communications 48(4): 945-949, 1972.
- 73-0022. GULLINO, P. M., GRANTHAM, F. H., LOSONCZY, I., BERGHOFFER, B. Mammary tumor regression. III. Uptake and loss of substrates by regressing tumors. Journal of the National Cancer Institute 49(6): 1675-1684, December 1972.
- 73-0288. HENSCKE, U. K., LEFFALL, L. D., JR., MASON, C. H., REINHOLD, A. W., SCHNEIDER, R. L., WHITE, J. E. Alarming increase of the cancer mortality in the U.S. black population (1950-1967). Cancer 31(4): 763-768, April 1973.
  - HICKS, R. M., WAKEFIELD, J. ST. J., CHOWANIEC, J. Co-carcinogenic action of saccarin in the chemical induction of bladder cancer. Nature 243(5406): 347-349, June 8, 1973.
- 73-0154. KOVI, J., HESHMAT, M. Y. Incidence of cancer in Negroes in Washington, D.C., and selected African cities. American Journal of Epidemiology 96(6): 401-413, December 1972.
- 72-1272. KRAIN, L. S. Cancer incidence. The crossing of the curves for stomach and pancreatic cancer. Digestion 6(6): 356-366, 1972.
- 73-0534. KRAIN, L. S. Why is pancreatic cancer incidence up; stomach cancer down? Geriatrics 28(4): 140-145, April 1973.
- 73-0986. LANGSTON, H. T. Lung cancer-future projection. Journal of Thoracic and Cardiovascular Surgery 63(3): 412-415, March 1972.
- 73-0418. LASNITZKI, I. Effects of carcinogenic agents on organ cultures. Oncology 25(1): 263-268, 1971.
- 72-0641. LINDEN, G., DUNN, J. E., JR., HOM, P. H., MANN, M. Effect of smoking on the survival of patients with lung cancer. Cancer 30(2): 325-328 August 1972.
- 68

- 73-0769. LOUIS, C. J., BLUNCK, J. M., RICHMOND, L. M. Agarose-gel electrophoresis of soluble proteins from bronchial mucosa and bronchogenic carcinoma. Oncology 27(4): 324-335, 1973.
- 72-0497. MACDONALD, W. C. Clinical and pathologic features of adenocarcinoma of the gastric cardia. Cancer 29(3): 724-732, March
- 72-0948. MADEY, J., LACHOWICZ, E., OSSOWSKA, K., SZYMANSKA, D., ZAJACZ-KOWSKA, J. Rak oskrzela wspólistnejacy z gruzlica pluc. (Bron-
- chial carcinoma associated with pulmonary tuberculosis.) Gruzlica i Choroby Pluc 40(4): 285-296 1972.
- 73-0625. MANDEL, M. A., DVORAK, K., DECOSSE, J. J. Salivary immunoglobulins in patients with oropharyngeal and bronchopulmonary carcinoma. Cancer 31(6): 1408-1413, June 1973.
  - MITELMAN, F., MARK, J., LEVAN, G. Chromosomes of six primary sarcomas induced in the Chinese hamster by 7,12-dimethylbenz-(a) anthracene. Hereditas 72(2): 311-318, 1972.
- 73-0451. O'DONNELL, T. V., CROCKER, T. T., NUNES, L. L. Maintenance of
- normal, metaplastic and dysplastic states of adult human bronchial mucosa in organ culture. Cancer Research 33(1): 78-87,
- January 1973. 73-0775. POUND, A. W., LAWSON, T. A., HORN, L. Increased carcinogenic action of dimethylnitrosamine after prior administration of carbon tetrachloride. British Journal of Cancer 27(6): 451-459,
- 72-0920. RANDERIA, J. D. Tobacco induced changes in the bladder buccal and vaginal mucosae. Indian Journal of Medical Research 60(5): 694-698, May 5, 1972.
- 73-0263. RHIM, J. S., CHO, H. Y., JOGLEKAR, M. H., HUEBNER, R. J. Comparison of the transforming effect of benzo(a) pyrene in mammalian cell lines in vitro. Journal of the National Cancer Institute 48(4): 949-957, April 1972.
- 73-0424. RHIM, J. S., HUEBNER, R. J. In vitro transformation assay of major fractions of cigarette smoke condensate (CSC) in mammalian cell lines. Proceedings of the Society for Experimental Biology and Medicine 142(3): 1003-1007, March 1973.
- 73-0425. RHIM, J. S., HUEBNER, R. J. Transformation of rat embryo cells invitro by chemical carcinogens. Cancer Research 33(4): 695-700, April 1973.
- 72-1274. ROTH, D., HAYES, R. L., ROSS, N. M., GITMAN, L., KISSIN, B. Effectiveness of acridine-binding method in screening for oral, pharyngeal, and laryngeal cancer. Cancer 29(6): 1579-1583,
  - SMITH, R. A., NIGAM, B. K., THOMPSON, J. M. Influence of parental age on survival after resection for lung carcinoma. Lancet 1(7808): 843-845, April 21, 1973.
- 72-1254. SPENCER, T. A comparison of aryl hydrocarbon and estrogen microsomal hydroxylases of rat liver. Enzymologia 43(5): 301-310, November 30, 1972.
- 73-0610. THOMAS, W., HOLT, P. G., KEAST, D. Effect of cigarette smoking on primary and secondary humoral responses of mice. Nature 243 (5404) : 240-241, May 25, 1973.
  - 69

- 73-0277. WIEBEL, F. J., LEUTZ, J. C., GELBOIN, H. V. Aryl hydrocarbon (benzo[a]pyrene) hydroxylase: Inducible in extrahepatic tissues of mouse strains not inducible in liver. Archives of Biochemistry and Biophysics 154(1): 292-294, January 1973.
- 73-0010. WILK, M., GIRKE, W. Reactions between benzo(a) pyrene and nucleobases by one-electron oxidation. Journal of the National Cancer Institute 49(6): 1585-1597, December 1972.
- 73-0436. WÜNSCHMANN-HENDERSON, B., ASTRUP, T. Relation of fibrinolytic activity in human oral epithelial cells to cellular maturation: The influence of smoking. Journal of Pathology 108(4): 293-301, December 1972.
- 73-0293. ZACHO, A., CEDERQVIST, C., NIELSEN, J., LARSEN, V. Duration of smoking and quantity of tobacco used by patients with gastric cancer. Acta Medica Scandinavica 193 (1/2): 45-48, January-February 1973.
- 72-0748. ZAKRZEWSKI, A., DURSKA-ZAKRZEWSKA, A., SKONIECZNY, J., KON-CZEWSKA, Z., LISSOWSKA, B. The content of some trace elements in blood serum of patients with larynx cancer. Acta Oto-Laryngologica 73(2/3) : 227-229, February-March 1972.

# CHAPTER 3

NON-NEOPLASTIC BRONCHOPULMONARY DISEASES	
	Page 75
INTRODUCTION	10
TRIDEMIOLOGIC STUDIES	78
Swolving and COPD	10
Smoking and COLD and The Effects of Smoking on Pulmonary Function in Patients with COPD	80
The Effects of Smoking on Pulmonary Function in	80
The Roles of Smoking and Pollution in the Development of COPD	82
The Relationship Between Cigarette Smoking and Small Airways Disease	84
The Interactions Between Cigarette Smoking and the Compting Suscentibility to the Development of COPD_	87
The Effect of Smoking on the Development of Bullous Disease of the Lungs	90
Smoking and Post-Operative Complications	92
The Influence of Cigarette Smoking on the Develop- ment of Pulmonary Disease Associated with Rheu- matoid Arthritis	92
Occupational Diseases and Smoking	93
Byssinosis	95
Asbestosis Chronic Bronchitis and Pulmonary Symptoms in Cement and Rubber Industry Workers	95
AUTOPSY STUDIES The Effect of Smoking on the Prematurity of De velopment and Severity of COPD	
	71

	Page
Smoking and Mucous Gland Abnormalities	97
Abnormalities of the Small Airways	97
EXPERIMENTAL STUDIES	
Studies in Humans	99
Studies in Animals	102
CYTOLOGIC AND HISTOLOGIC STUDIES	104
SUMMARY OF RECENT NON-NEOPLASTIC BRON- CHOPULMONARY FINDINGS	106
BRONCHOPULMONARY DISEASE REFERENCES	107
BRONCHOPULMONARY DISEASE SUPPLEMENTAL REFERENCES	112

## List of Figures

Figure 1.—Prevalence of chronic nonspecific respiratory disease by cigarette smoking habits and traffic exposure	82
Figure 2.—Relationship between "closing volume" and age in 39 smokers	85
Figure 3.—Prevalence of abnormal closing volume/vital capacity ratios in nonsmokers, cigarette smokers, and ex-smokers by age decades	86
Figure 4.—Comparison of the prevalence of respiratory symptoms and pulmonary function abnormalities in male smokers according to their daily cigarette consumption	87
Figure 5.—Comparison of the prevalence of respiratory symptoms and pulmonary function abnormalities in fe- male smokers according to their daily cigarette con- sumption	88
Figure 6.—The distribution of smoking histories in men with bronchitis and/or emphysema	89
Figure 7.—Chronic bronchitis in female wool and cotton textile workers	93
Figure 8.—Chronic bronchitis in male wool and cotton textile workers	94
Figure 9.—Effect of smoking on pulmonary ventilation at different levels of time-weighted dust exposure	95
Figure 10.—Effect of smoking on prevalence of byssinosis at different time-weighted dust exposure levels	96

# List of Tables

79
83
91
91
92

# **CHAPTER 3**

# NON-NEOPLASTIC BRONCHOPULMONARY DISEASES

## INTRODUCTION

Chronic obstructive pulmonary disease (COPD) (defined here as chronic bronchitis and emphysema) accounted for approximately 25,000 deaths in the United States in 1969. In 1970, in the U.S., the combined prevalence of chronic bronchitis for members of both sexes over age 17 was 29.5 per 1,000 population, and for emphysema was 9.8 per 1,000 population. In 1970, persons with chronic bronchitis lost, on the average, 1.4 workdays per year, and those with emphysema lost greater than 5 workdays per year due to disability from these diseases.

Epidemiologic, autopsy, and experimental data presented in previous editions of this report (1964, 1967, 1968, 1969, 1971, 1972, 1973) indicate that cigarette smoking is the primary cause of chronic bronchitis and emphysema. A summary of that evidence is presented below:

1. Results from numerous prospective studies show a markedly increased mortality from COPD for male smokers compared to nonsmokers. There is a limited amount of data dealing with the relationship between cigarette smoking and COPD mortality in women.

2. Dose-response relationships between cigarette smoking and mortality from chronic bronchitis and emphysema were demonstrated in all studies in which dose-specific mortality rates were evaluated. Heavy cigarette smokers ran relative risks of mortality from chronic bronchitis ranging from 3.6 to 21.2 times those of nonsmokers, and relative risks of mortality from emphysema ranging from 6.9 to 25.3 times those of nonsmokers.

3. Data from many studies demonstrate that male and female smokers suffer from symptoms of COPD (including cough, sputum production, and dyspnea) more frequently than do nonsmokers.

4. Of the studies in which dose-specific prevalence rates were examined, strong dose-response relationships between cigarette smoking and symptoms of COPD were generally demonstrated.

5. The relationship between cigarette smoking and COPD mortality has been demonstrated in the United States, Canada, Great Britain, and Ireland; strong associations between cigarette smoking and COPD morbidity have been shown in the United States, Canada, England, Australia, Finland, Sweden, France, Belgium, Hungary, and Japan.

6. Epidemiologic evidence from many countries indicates that, for both sexes, symptomatic and asymptomatic cigarette smokers have greater impairment of pulmonary function than do nonsmokers.<sup>1</sup>

7. Previous evidence indicates that cessation of smoking results in lower death rates from COPD, improved pulmonary function, and a decrease in the prevalence of pulmonary symptoms.

8. Prospective and cross-sectional analyses of data reveal that pipe and cigar smokers have higher mortality rates from chronic bronchitis and emphysema than do nonsmokers, but lower rates than those of cigarette smokers. Pipe and cigar smokers have a higher prevalence of respiratory symptoms than do nonsmokers. The limited data on pulmonary function studies in pipe and cigar smokers are, thus far, inconclusive.

9. Available data suggest that although air pollution may contribute to the prevalence of symptoms of respiratory disease, cigarette smoking is far more important in producing respiratory disease. Cigarette smoking and air pollution may interact to produce higher rates of pulmonary disease than are seen with either factor alone.

10. Certain occupational exposures result in an increased incidence of COPD, but the relationship is not as strong as for cigarette smoking. The combination of certain occupational hazards and cigarette smoking has been observed, in many studies, to result in additive effects on morbidity from COPD. Exposures to cotton fiber, asbestos, and coal dust, in particular, appear to act in concert with cigarette smoking in the development of pulmonary disease. The role cigarette smoking plays in the development of coal workers' pneumoconiosis is unclear at present.

<sup>&</sup>lt;sup>1</sup> In these studies, the degree of the relationship between smoking and impaired pulmonary function was found to be dependent on the sensitivity of the particular pulmonary function test utilized to detect pulmonary obstruction and/or small airways disease, the age, sex, occupation, place of residence, general state of health, and intensity of the smoking habit of the population examined.



11. A genetically determined protease-deficiency (alpha<sub>1</sub>antitrypsin deficiency), inherited as an autosomal recessive trait, is found as a homozygous deficiency in approximately 1 in 3,600 people and as a heterozygous deficiency in approximately 5 to 8 people and as a heterozygous deficiency in approximately 5 to 8 percent of the population. Those with the homozygous deficiency have an increased prevalence of pulmonary emphysema. It is not clear whether cigarette smoking is an important contributor to the premature development of emphysema in people with the homozygous or heterozygous deficiency states. It is also unknown whether nonsmoking heterozygotes are at a greater risk of developing emphysema than nonsmokers or smokers with normal

alpha<sub>1</sub>-antitrypsin activity. 12. Data from most studies implicate cigarette smoking as an important factor in increasing the risk of developing postimportant factor in increasing the risk of developing post-

operative pulmonary complications. 13. Some data suggest that cigarette smoking may increase the

risk of development of spontaneous pneumothorax. 14. Data from pathologic and autopsy studies have demonstrated a dose-response effect of cigarette smoking on the severity strated a dose-response effect of cigarette smoking on the severity

of emphysema; pipe and cigar smokers have degrees of emphysema intermediate between those of nonsmokers and cigarette

smokers. 15. Goblet cell density and distention, alveolar septal rupture, thickened bronchial epithelium, and mucous gland hypertrophy have been shown at autopsy to be more common in cigarette smokers than in nonsmokers.

16. Experimental data on humans have demonstrated that inhalation of cigarette smoke results in acute impairment of certain parameters of pulmonary function. Overall pulmonary clearance, ciliary function, and alveolar macrophage function have been found to be impaired in smokers as compared to nonsmokers. Some recent data suggest that acute heavy cigarette smoking with deep inhalation may result in increased pulmonary clear-

ance. 17. In animal studies, in vivo and in vitro exposures to whole cigarette smoke (CWS) and several of its components have resulted in impairment in overall pulmonary clearance, ciliary function, and alveolar macrophage function.

function, and alveolar macrophage resented in 18. Experimental data on humans and animals presented in the past suggest that cigarette smoke may impair the function of

the pulmonary surfactant system. Most of the studies reviewed in the last year confirmed the knowledge of the relationship between cigarette smoking and bronchopulmonary disease. A listing of these studies appears in a

separate section of the Supplemental Bibliography. A number of studies extended the knowledge of the association between cigarette smoking and bronchopulmonary disease, but several studies presented data which were either partially or wholly inconsistent with the known relationships; these two types of studies are reviewed below.

### **EPIDEMIOLOGIC STUDIES**

### Smoking and COPD

There have been relatively few studies designed to evaluate the association between cigarette consumption and the prevalence of chronic obstructive pulmonary disease (COPD) in elderly populations. In a random cross-sectional study of 487 men and women between the ages of 62 and 90, living in Edinburgh and registered with a practicing physician, Milne and Williamson  $(BP \ 45, \ 46)$ reported that over 73 percent of the women had never smoked compared with 7.9 percent of the men; 62 percent of the men were current smokers (71 percent of whom inhaled), while only 18 percent of the women were current smokers (50 percent inhalers). In both men and women, a higher percentage of smokers had persistent cough and sputum production than nonsmokers (P < .001 for men and P < .01 for women), but twice the proportion of male smokers had these symptoms than women smokers. A dose-response relationship was demonstrated, since a higher percentage of heavy smokers had these symptoms than lighter smokers (P <.01). In men, 12.4 percent of the smokers had persistent cough, sputum, and a recent chest illness; none of the nonsmokers had this combination. For men, significant differences in histories of wheezing and dyspnea were found between smokers and nonsmokers. For women, a significant difference between smokers and nonsmokers was demonstrated only for wheezing (P <.05). The authors found that the FEV% (FEV/VC) was below 60 in 32 percent of the men who smoked compared to 6.7 percent of the nonsmokers (P <.05). For women, the figures were 9.4 percent and 3.9 percent. This difference was not statistically significant.

In a cross-sectional study of 300 men and women aged 65 and over in Glasgow, Scotland, Caird and Akhtar  $(BP \ 6)$  found that among women chronic bronchitis was reported by 11 percent of nonsmokers, 13 percent of light smokers, and 50 percent of heavy smokers. For men, a dose-response relationship was shown for light and heavy smokers, but the small numbers of non-

smokers (5 nonsmokers; 2 with chronic bronchitis) limit the conclusions which can be drawn from the data.

In a retrospective study of 5,438 men aged 40 and over who were current smokers, Rimington (BP 55) examined the relationship between the pattern of smoking and the prevalence of chronic bronchitis. He found that for each level of daily consumption of cigarettes, chronic bronchitis was more prevalent among those smokers who kept their cigarettes in their mouths during the entire period of smoking ("droopers") than among those smokers who removed their cigarettes from their mouths between puffs (normals) (table 1). For all levels of consumption, there was a significantly higher prevalence of chronic bronchitis among "droopers" than among normal smokers (P <.001). When these values were age-standardized (this was necessary because there was both a higher incidence of bronchitis and a higher percentage of droopers in men over 60 years of age), there was still a higher prevalence of chronic bronchitis among the "droopers" than among the normals, but the statistical significance of this difference was not presented, nor could it be calculated from the data given.

In an analysis of data from Bosnia and Hercegovina in Yugoslavia, Zarkovic (BP 73) reported dose-response relationships between depth of cigarette smoke inhalation and prevalence rates for chronic bronchitis, pulmonary emphysema, asthma, cor pulmonale, and clinical and laboratory signs of obstructive lung disease.

TABLE 1.—Number, percentage, and age-standardized percentage of chronic bronchitics among 5,438 cigarette smoking male volunteers for mass radiography, aged 40 and older, by amount and method of smoking

		Ciga	rettes pe	r day				A 11
	<u> </u>		_	0-19	20+		A11	
	I·	-9			D.	N.	D.	N.
	D.	N	D.	N				
Number of volunteers	60	581	134	1,839	266	2,558	<b>46</b> 0	4,978
Number of chronic bronchitics	22	150	56	<b>552</b>	113	971	191	1,673
Percentage chronic bronchitics	36.6	25.8	41.8	30.0	42.4	37.5	41.5*	33.6'
Age-standardized percentage of chronic bronchitics	33.9	26.0	41.1	32.1	44.1	41.1	41.6	35.1

D. = "drooping" cigarette smokers. N. = normal cigarette smokers.

SOURCE: Rimington, J. (BP 55).

Olziihutag, et al. (BP 50) studied the prevalance of chronic bronchitis in Mongolia and found no association between cigarette smoking and chronic bronchitis in urban women, and a negative association in rural women. These authors found close associations between chronic bronchitis and smoking in men. The authors pointed out that chronic bronchitis increased in frequency with age.

Sherman, et al. (*BP 58*) conducted a study in Detroit on 489 working men and women, among whom 459 were employed in the auto industry. All subjects were referred to one physician for evaluation for workmen's compensation. The authors concluded that their data challenged "the traditional view (held) by . . . much of the medical profession that workers' lung and heart diseases are largely caused by cigarettes rather than by workplace poisons." These investigators studied various occupational exposures within the auto industry and found that both in exposed and unexposed working populations, approximately the same percentages of cigarette smokers and nonsmokers suffered from bronchitis, emphysema, and heart disease. Imprecise smoking histories and the absence of adjustment for several potentially confounding variables limit the conclusions which can be drawn from these data.

## The Effects of Smoking on Pulmonary Function in Patients with COPD

In a retrospective study of 41 hospitalized cigarette smokers with a diagnosis of pulmonary emphysema, Lepine and Myre (BP 37) found dose-response relationships between number of daily cigarettes smoked and years of dyspnea, years of cough, and impairment of the maximum expiratory flow rate (MEF). No dose-response relationships were found for the presence of cor pulmonale by ECG, X-ray evidence of cardiomegaly, impairment of carbon monoxide diffusion, functional residual capacity, arterial blood gas abnormalities, or the ratio of residual volume to total lung capacity (RV/TLC).

In a retrospective analysis of pulmonary function tests (PFTs) of 140 patients with emphysema, chronic bronchitis, or both, Kass, et al. (BP 31) found no correlation between the severity of impairment of pulmonary function tests and the amount or duration of cigarette smoking.

## The Effects of Smoking on Pulmonary Function in Healthy Populations

Grimes and Hanes  $(BP\ 24)$  studied 1,059 employees of a large insurance company and found that cigarette smoking was associ-

ated with decreases in FVC and FEV<sub>1</sub> for all age groups in men. In women, the younger ex-smokers had higher values on pulmonary function testing than the nonsmokers. Higgins and Keller (*BP 26*), utilizing data obtained from the Tecumseh Study, did note differences in FVC, FEV<sub>1</sub>, FEV<sub>1</sub>/VC, and MEF<sub>50%</sub> between smokers and nonsmokers for both sexes and between smokers of greater than and less than 20 cigarettes per day. In this study, smokers of either sex had lower mean FVC, FEV<sub>1</sub>, FEV<sub>1</sub>/FVC, MEF<sub>50%</sub>, average flow during the middle half of expiration (MMEF<sub>25'75%</sub>), average flow between 0.2 and 1.2 liters of expiration (MMEF<sub>0.2'2L</sub>), and peak expiratory flow rate (PEF) than nonsmokers, and all these values decreased with increasing tobacco consumption.

Krumholz and Hedrick (*BP 33*) studied pulmonary function in 91 cigarette smoking and 136 nonsmoking "healthy" male executives, aged 35 to 64. They found significant impairment in the smokers for VC (P <.01), FEV<sub>1</sub> (P <.001), FEV% (P <.001), FEV  $_{25-75\%}$  (P <.001), Raw (airway resistance) (P <.05), MVV (P <.05), RV/TLC (P <.05), CO diffusion (D<sub>L</sub>CO) (P <.001), and D<sub>L</sub>CO/TLC% (P <.001). Mean lung volumes were the same in the two groups except for RV/TLC. The methods of selection of patients for this study were not detailed.

Brooks and Waller  $(BP\ 2)$ , in a study of 2,703 people attending a public health exhibition, found a nonsignificant difference in peak flow rates between smokers and nonsmokers age 45 and over; no differences were demonstrated for the younger than 45 age groups. The authors pointed out a number of biases which limit the conclusions which may be drawn from these data.

Coleman, et al.  $(BP \ 11)$  investigated the maximal oxygen consumption (physical work capacity) of 78 members of the Texas Tech University faculty and found no difference in this value between smokers and nonsmokers. However, as the authors pointed out, the mean age of the smokers was seven years less than that of the nonsmokers, and the daily activity level of the smokers was also greater than that of the nonsmokers. The combination of these two effects may have partially accounted for the lack of difference in maximal physical work capacity between the smokers and nonsmokers in this study population.

In a cross-sectional study of men and women from the Western Highlands District and Trobriand Islands in New Guinea, Woolcock, et al. (*BP 70*) found a greater decrease of FVC, FEV<sub>1</sub>, and PEF with age in men who smoked compared to nonsmokers (no P value reported). No such differences were found for women for FEV<sub>1</sub> and PEF.

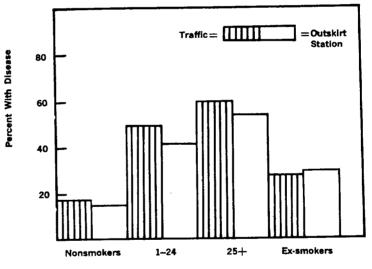
Woolcock, et al.  $(BP \ 69)$  also reported that in this same group

of New Guineans smoking was not strongly associated with cough on a single examination in the Western Highlands District (WHD) population, but was strongly associated in the Trobriand Islands (TI) population. The authors stated, though, that the TI population smoked western cigarettes, whereas the WHD population smoked predominantly home-grown tobacco rolled in newspaper and smoked as cigars.

### The Roles of Smoking and Pollution in the Development of COPD

Cigarette smoking is the predominant factor in the development of chronic nonspecific respiratory disease (CNRD), but there have been few prospective studies on the interaction between air pollution and cigarette consumption as risk factors in the development of chronic nonspecific respiratory diseases. In an analysis of the initial data from a prospective study of Boston policemen, Speizer and Ferris (*BP 61*) found that a higher percentage of men in three of four smoking categories who worked in areas of heavy traffic had chronic nonspecific respiratory disease compared with men who worked in the outskirts of Boston (figure 1).<sup>1</sup> In general, for each of the four traffic exposure

<sup>3</sup>Criteria for diagnosis of CNRD were those established by the British Medical Research Council Bronchitis Committee (1965).



Current Number of Cigarettes Smoked Daily

FIGURE 1.—Prevalence of chronic nonspecific respiratory disease by cigarette smoking habits and traffic exposure.

SOURCE : Speizer, F. E., Ferris, B. G., Jr. (BP 61).

categories, the prevalence of CNRD was greater among exsmokers than nonsmokers, and greater among current cigarette smokers than among either ex-smokers or nonsmokers (table 2). Conversely, the prevalence of CNRD in current smokers appeared to be related to the number of years of traffic exposure; those men with few years of such exposure had approximately the same incidence as those who worked in the outskirts. In the analysis of this relatively homogenous group of men, it appears that "traffic pollution" and cigarette smoking may be acting in concert to increase the risk of developing chronic respiratory disease.

TABLE 2.—Prevalence	of chron	nic nonspec	rific 🛛	respiratory	arsease
grouped by current	maarette	categories	and	traffic exp	osure
grouped by current	cigurette	Curre g e r r r r			

				In Traffic	
	Total No. Men	Never in Traffic	1-10	11-20 yr	20+
Never smoked		11.5	11.1	25.0	16.7
Ex-smoker	- 86	30.3	27.3	19.0	28.6
Current cigarette		49.2	44.1	57.7	64.3
 Total	_ 268	36.1	35.2	39.2	39.0

<sup>\*</sup> Never smoked category includes 12 men who have smoked pipe and cigars. SOURCE: Speizer, F. E., Ferris, B. G., Jr. (BP 61).

These authors also measured pulmonary function in this cohort of policemen  $(BP \ 62)$  and found correlations between impairment of  $FEV_1$  and lifetime cigarette smoking for all the men (P < .001). Statistically significant correlations between impairment of flow volume relationships at 50 and 25 percent lung volume and current cigarette consumption (P <.05 and <.001), and lifetime cigarette consumption (P <.01 and <.001) were found for the outskirt station officers, but not for the traffic officers, although the heavier smokers among them did demonstrate impairment of these parameters compared to the nonsmokers and ex-smokers. The data also revealed that the heavier smokers with the longest exposure to traffic had the greatest impairment of flow-volume relationships at 50 percent (and 25 percent) vital capacity, again suggesting the synergistic action of air pollution and cigarette smoking in producing obstructive pulmonary disease.

83

1 ......

## The Relationship Between Cigarette Smoking and Small Airways Disease

The role of small airways disease in the pathogenesis of COPD has come under close scrutiny in recent years. Results from several studies indicate that the resistance of airways less than 2 mm. internal diameter contributes little to the total measurable pulmonary resistance, and that considerable obstruction of these small airways may be present before changes in the total pulmonary resistance are recorded (BP 41). Several techniques have been developed to detect the presence of small airways disease. but some of these are technically difficult, expensive, and impractical for large-scale screening. The measurement of dynamic compliance was one of the first techniques used to demonstrate disease of the small airways (BP 71). Patients with small airways disease demonstrate frequency dependent decreases in dynamic compliance compared to controls. More recently, the measurement of closing volume (CV) has been used as a technically easier and less expensive method for the assessment of small airways function. The theoretical basis of these methods in the assessment of small airways disease is described in many recent publications (BP 3, 4, 5, 10, 20, 23, 25, 28, 34, 36, 40, 41, 42, 43, 63, 66, 71). It is currently unclear whether those subjects with evidence of small airways disease are particularly susceptible to the development of clinically identifiable forms of COPD.

McCarthy, et al. (BP 40) measured closing volumes in 112 subjects by the single-breath argon gas bolus method. Closing volume increased in a linear fashion with respect to age. Of the 66 nonsmokers, no subjects had closing volumes greater or less than 2 SDs from the mean normal values, whereas 26 of 39 cigarette smokers (7 smokers were excluded because of grossly abnormal ventilation distribution as measured by the argon technique) had closing volumes greater than 2 SDs above the mean (figure 2). This difference in closing volume was highly significant (P <.001) and indicated a higher prevalence of small airways disease in the group of smokers. Of 14 smokers with abnormalities of standard pulmonary function tests, 13 were symptomatic and all but one had abnormal closing volumes. Of note was that of 17 asymptomatic smokers, 9 had abnormally high closing volumes. Although none of the smokers had sought medical attention, 29 of the 46 smokers had chronic bronchitis, and had, on the whole, higher closing volumes than the asymptomatic smokers.

In a separate publication, McCarthy and Craig  $(BP\ 39)$  reported that 15 percent of a group of 91 asymptomatic female smokers in Manitoba had abnormally high closing volumes (CV),

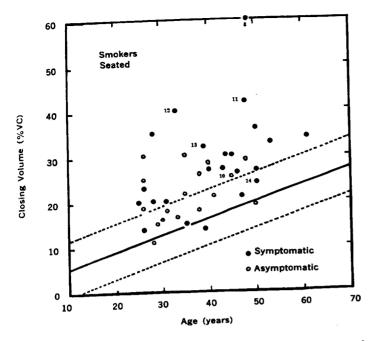


FIGURE 2.—Relationship between "closing volume" and age in 39 smokers. (Thirty-two smokers with normal conventional lung function data and seven smokers whose data are identified by numbers.) Average relationships  $\pm 2$  SD between "closing volume" and age in sixty-six nonsmokers are also shown. Solid circles indicate smokers who, according to the questionnaire used, had simple chronic bronchitis, and open circles indicate smokers who were asymptomatic. Note that in nine asymptomatic smokers the "closing volume" was above the normal limits.

SOURCE : McCarthy, D. S., et al. (BP 40).

in contrast to the 72 percent of 46 male smokers in London  $(BP \ 48)$  who had abnormally high closing volumes. None of the female nonsmokers had any CV abnormalities. The authors suggested that differences in pollution exposure of the London and Manitoba study groups might, in part, account for the differences in prevalence of the CV abnormalities.

ences in prevalence of the OV abnormalization. In a study of pulmonary function of subjects voluntarily reporting to an emphysema screening center, Buist ,et al.  $(BP\ 5)$ reported that 6 percent of the nonsmokers, 35 percent of the current cigarette smokers, and 23 percent of the ex-smokers had abnormal CV/VC ratios. In each decade from age 20 to 79, more smokers and ex-smokers had abnormal CV/VC ratios than nonsmokers (figure 3). The daily consumption of cigarettes was related to CV abnormalities in a dose-response relationship for men (figure 4). Among the women, those with a daily consumption of less than 10 cigarettes per day had significantly lower

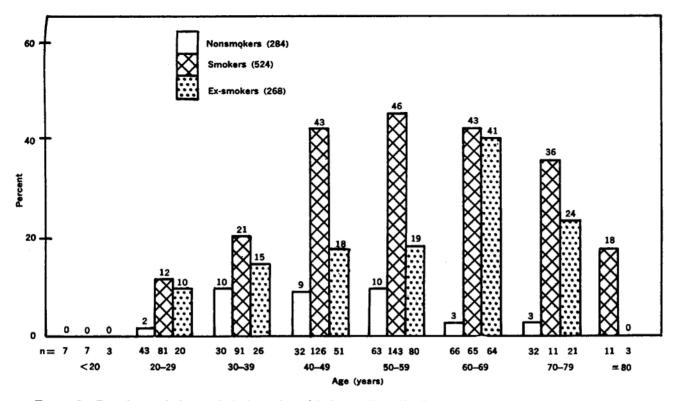


FIGURE 3.—Prevalence of abnormal closing volume/vital capacity ratios in nonsmokers, cigarette smokers, and ex-smokers by age decades.

SOURCE : Buist, A. S., et al. (BP 5).

CV/VC ratios than those smoking more than this amount (P <.05); but overall, no dose-response relationship was demonstrated (figure 5).

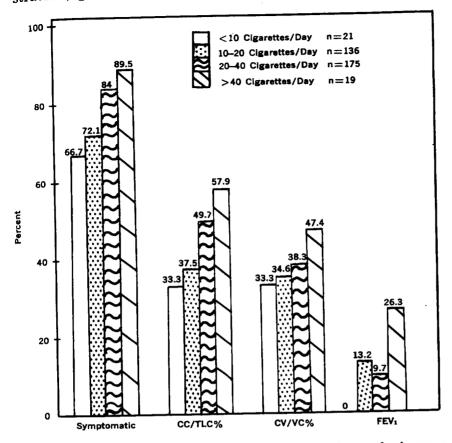


FIGURE 4.—Comparison of the prevalence of respiratory symptoms and pulmonary function abnormalities in male smokers according to their daily cigarette consumption.

- CC ---Closing capacity
- TLC —Total lung capacity
- CV —Closing volume VC —Vital capacity
- FEV<sub>1</sub> —One-second forced expiratory volume

SOURCE : Buist, A. S., et al. (BP 5).

## The Interactions Between Cigarette Smoking and the Genetic Susceptibility to the Development of COPD

Mittman, et al.  $(BP \ 47, \ 47, \ 49)$  reported on the interaction between cigarette smoking and the genetic susceptibility to development of chronic obstructive pulmonary disease (the alpha<sub>1</sub>antitrypsin deficiency state). These authors described the

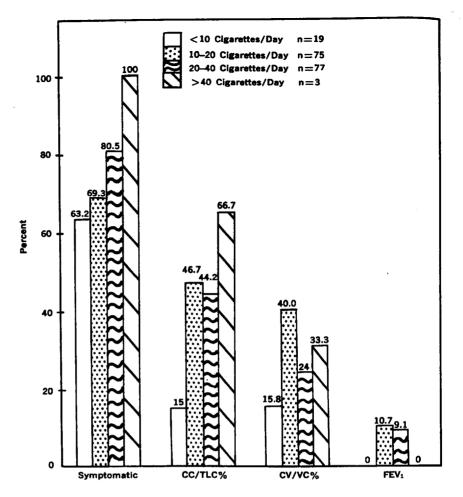


FIGURE 5.—Comparison of the prevalence of respiratory symptoms and pulmonary function abnormalities in female smokers according to their daily cigarette consumption.

- CC ---Closing capacity
- TLC ---- Total lung capacity
- CV —Closing volume VC —Vital capacity
- FEV1 -One-second forced expiratory volume

SOURCE: Buist, A. S., et al. (BP 5).

polymorphic (multiple gene) system of protease inhibition (Pi) by alpha<sub>1</sub>-antitrypsin (AAT), and listed some of the partial and severe deficiency states of this enzyme system. In a series of 170 consecutive patients with a diagnosis of COPD admitted to the City of Hope Medical Center who had no previously known history of AAT deficiency, 40 patients (24 percent) demonstrated some type of AAT deficiency. This was a significantly higher



percentage than was found in a control group of the Norwegian population, which is known to have a high incidence of this enzyme deficiency (P <.001). The lifetime cigarette consumption of the population of patients with emphysema who had an intermediate degree of AAT deficiency was significantly less than those emphysema patients with a normal phenotype (PiMM) (P <.05) (figure 6), suggesting a possible interaction between smoking and the genetic abnormality. The data imply that a greater degree of exposure to tobacco was required to produce

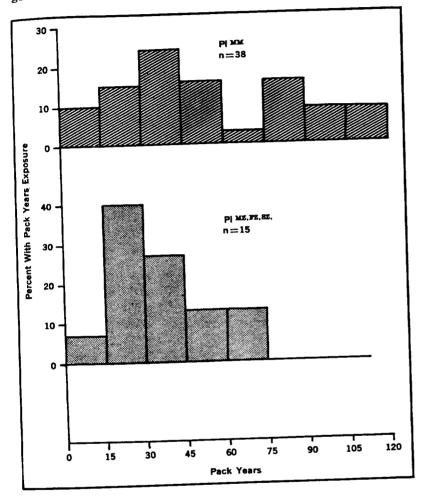


FIGURE 6.—The distribution of smoking histories in men with bronchitis and/or emphysema. Patients grouped by phenotype; Pi <sup>MM</sup> patients above, those with intermediate AAT deficiency below. Each bar depicts the fraction of patients reporting smoking histories in the ranges shown.

SOURCE : Mittman, C., et al. (BP 48).

emphysema in those patients who did not have a genetic predisposition than in those with the genetic defect. The authors concluded that any degree of AAT deficiency makes an individual more susceptible to the effects of smoking. The same authors have also examined 144 people with partial AAT deficiencies who were apparently healthy and compared them with 100 controls matched for age, sex, and smoking history (*BP 48*). They found that 25 of the 62 smokers with partial AAT deficiency (40 percent) had abnormalities of pulmonary function tests suggestive of obstruction, while 7 of 47 smokers in the control group (15 percent) demonstrated such abnormalities. This difference was statistically significant (P < .05).

Hutchison, et al.  $(BP\ 27)$  studied 28 patients with pulmonary emphysema, 8 of whom were homozygous deficient for alpha<sub>1</sub>antitrypsin. Although the annual consumption of tobacco up to the age of onset of dyspnea was equal in the deficient and nondeficient group of patients, total lifetime tobacco consumption was significantly less among the AAT deficient patients than among the nondeficients (P <.01). All 8 AAT deficient patients were smokers. Although there was no significant difference in the incidence or age of onset of chronic bronchitis between the two groups, the AAT deficient group of patients developed exertional dyspnea 12 years earlier than the nondeficients (P <.001). These data suggest a synergistic effect of cigarette smoking on the development of pulmonary emphysema in those patients with homozygous deficiency of alpha<sub>1</sub>-antitrypsin.

Colley, et al.  $(BP \ 12)$  analyzed a cohort of 3,899 persons born in the last week of March 1946 in England, Scotland, and Wales and found that irrespective of a history of lower respiratory tract illness before the age of two, the smokers had a greater prevalence of symptoms of winter cough at age 20 than the nonsmokers (table 3). The authors argued that cigarette smoking, by age 20, is a far more important factor in the development of respiratory disease than is a history of lower respiratory tract illness. The results of this study are suggestive evidence against the hypothesis of a purely constitutional susceptibility to the development of respiratory diseases independent of tobacco exposure.

## The Effect of Smoking on the Development of Bullous Disease of the Lungs

Stoloff and Victor (BP 64) reviewed 44,887 outpatient photofluorograms seen in the Philadelphia Central Mass X-ray Unit from 1969 to 1970, and found 59 men and one woman with bullous disease of the lung. Smoking information was available on

TABLE 3.—Prevalence (percent) of cough day or night in both sexes in winter by air pollution index, social class, cigarette smoking, and history of chest illness under two years of age.\* (Figures in parentheses are population.)

			Air pollutio	on index	
History of cigarette		7-1 Social 1+2	7 class 3 + 4	18 Social 1 + 2	28 class 8 + 4
smoking	2 years of age No chest illness -	$\frac{1+2}{4.7(344)}$	5.7 (369)	4.7 (277)	6.6 (212)
Never smoked	One or more chest illnesses	12.3 (57)	8.3 (108)	8.3 (84)	10.8 (102)
Present	No chest illness	11.2 (214)	12.6 (325)	14.1 (192)	15.7 (261)
smoker	One or more chest illnesses	16.4 (55)	11.8 (102)	12.3 (73)	22.2 (144)

\*Excluding 980 persons—that is, ex-smokers and those whose history of cigarette smoking, social class, air pollution index, chest illness under 2 years of age, and history of cough day or night not known.

SOURCE: Colley, J. R. T., et al. (BP 12).

51 of the men. There were no nonsmokers among the 51 cases (P <.001). In nonwhite and white men under age 45 and in nonwhites greater than 45 years old, the rates of this disease increased for each progressively higher level of daily cigarette consumption (table 4). When men without known possible or probable occupational hazards were studied, dose-response relationships were again demonstrated in the nonwhite population, inclusive of all age groups (table 5). The absence of dose-response relations in whites older than 45 may be at least partially explained by the small numbers of cases of bullous disease of the lung found in whites (19 of the 51 cases). The authors stated that the data "are consistent with the hypothesis that cigarette smoke is capable of causing alveolar septal rupture . . ." and, hence, bullous disease of the lung.

TABLE 4.—Estimated rates of bullous disease of the lung per 1,000 men by age, race, and cigarette smoking habits.

Race, Sex Age, yr	Nonsmoker	<1 Pack/Day	1 Pack+/Day
WM 25-44 45+	0 0	0 4.5	1.0 2. <del>9</del>
NWM 25+ 45+	0	<b>4.3</b> <b>4.1</b>	9.9 13.0

SOURCE: Stoloff, I. L., Victor, S. B. (BP 64).

Race, Sex Age, yr	Nonsmoker	<1 Pack/Day	1 Pack+/Day
WM 25-44	0	0	0
45+	0	4.0	2.2
NWM 25-44	0	2.0	5.4
45+	0	4.6	7.7
Total	0	5.2	4.9

TABLE 5.—Estimated rates of bullous disease of the lung per 1,000 men with no demonstrable occupational hazard (class 1).

SOURCE: Stoloff, I. L., Victor, S. B. (BP 64).

## Smoking and Post-Operative Complications

Laszlo, et al. (BP 35) studied the incidence of post-operative pulmonary complications in 52 bronchitic and 88 nonbronchitic patients undergoing elective surgery in London. They found that a significantly higher percentage of current nonbronchitic smokers (53 percent) developed post-operative pulmonary complications than nonbronchitic nonsmokers (22 percent) (P <.02). In patients with no history of chronic bronchitis, there was a dose-response gradient of post-operative bronchitis and/or pneumonia from nonsmokers through ex-, light, and heavy smokers. The presence of bronchitis did not seem to influence the effects of smoking; the bronchitic and nonbronchitic smokers had an equal incidence of pulmonary complications. Of the six cases of severe post-operative bronchitis, five occurred in smokers. The authors noted that each of the three patients who developed severe purulent bronchitis after minor surgery smoked more than one pack of cigarettes per day.

## The Influence of Cigarette Smoking on the Development of Pulmonary Disease Associated with Rheumatoid Arthritis

Frank, et al. (*BP 17*) investigated 14 men and 27 women with classical rheumatoid arthritis and evaluated the presence or absence of pulmonary dysfunction in this group. They reported the presence of pulmonary function abnormalities in 57 percent of the men and 33 percent of the women. The men with abnormal pulmonary function tests (spirometry and CO diffusion) had a higher mean lifetime consumption of cigarettes than men with normal pulmonary function tests (P < .05); however, the mean age of the abnormal group was 5 years greater than that of the normal group. The women with abnormal values of pulmonary function tests smoked more than those with normal values (14.44 vs. 9.72 pack years), but the difference was not statistically significant. The group of women with abnormal values was also slightly older than the normal group (by 1.12 years).

## Occupational Diseases and Smoking

### Byssinosis

Kilburn, et al.  $(BP \ 32)$  reported on the prevalence of chronic bronchitis in wool and cotton mill workers in North Carolina. These investigators found that in women the combination of cigarette smoking and cotton dust exposure was associated with a marked increase in the prevalence of chronic bronchitis (figure 7). Of the nonsmoking nonexposed employees, less than 1 percent had chronic bronchitis. Cotton dust exposure and cigarette smok-

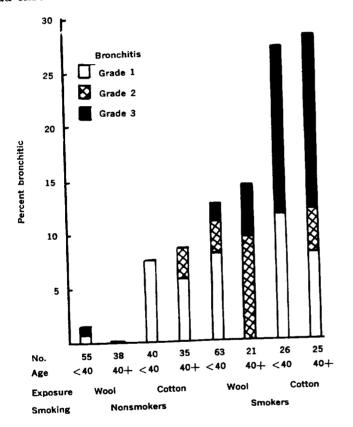


FIGURE 7.—Chronic bronchitis in female wool and cotton textile workers.

SOURCE : Kilburn, K. H., et al. (BP 32).

ing alone were associated with prevalence rates of 7 percent and 13 percent, respectively. Both exposures in combination resulted in a prevalence rate for chronic bronchitis of 27 percent. For men, a synergistic effect was demonstrated (figure 8), but it was not as striking as that for women. The authors suggested that the differences in prevalence of chronic bronchitis between men and women, and the differences in the effects of the two noxious exposures in combination may have been due to the fact that men were more heavily exposed to both cotton dust and cigarette smoke than women.

In a cross-sectional survey of 1,140 cotton workers in England, Fox, et al. (*BP 16*) found by regression analysis, that for each level of dust exposure (mg. yrs./m.<sup>3</sup>) smokers and ex-smokers had lower FEV<sub>1</sub> observed/predicted percent than nonsmokers. The differences in the slopes of these lines were not significant (figure

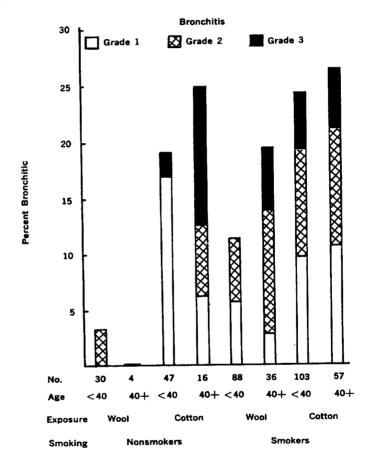
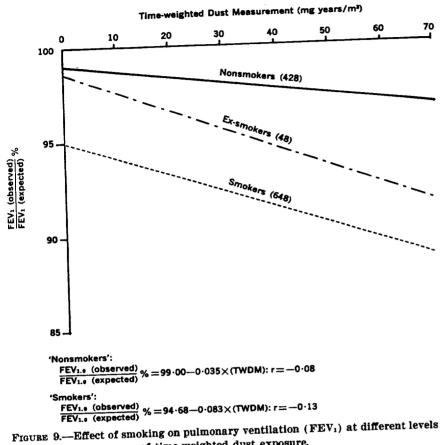


FIGURE 8.—Chronic bronchitis in male wool and cotton textile workers. SOURCE : Kilburn, K. H., et al. (BP 32).

9). The authors also reported that the percentage of smokers with byssinosis was higher than that for nonsmokers at each level of exposure, the slopes of the lines being significantly different (P <.001) (figure 10).



of time-weighted dust exposure.

SOURCE : Fox, A. J., et al. (BP 16).

## Asbestosis

Chew, et al. (BP 9) examined 112 asbestos workers in Singapore and found only slight differences in mean FEV<sub>1</sub>s between smokers and nonsmokers (2.73 L and 2.79 L, respectively).

## Chronic Bronchitis and Pulmonary Symptoms in Cement and Rubber Industry Workers

In a cross-sectional study of 847 cement workers in Yugoslavia, Kalacic (BP 29, 30) found that nonsmokers had a higher prevalence of cough, sputum production, exertional dyspnea, and

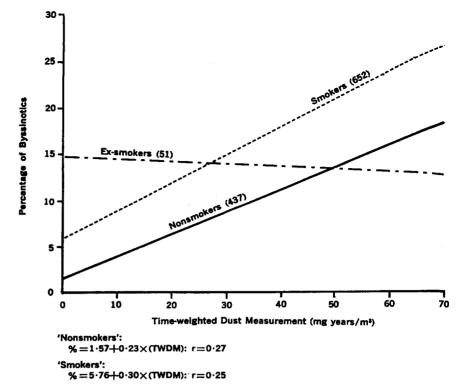


FIGURE 10.—Effect of smoking on prevalence of byssinosis at different timeweighted dust exposure levels.

SOURCE : Fox, A. J., et al. (BP 16).

chronic bronchitis than controls with other occupations. Within the group of cement workers, cigarette smokers had higher prevalence rates of cough, sputum production, exertional dyspnea, wheezing, and chronic bronchitis than nonsmokers regardless of the number of years of exposure in the cement plants. No significant differences in FVC or FEV% were observed between cigarette smoking and nonsmoking cement workers.

Osman, et al. (*BP 51*) studied 230 rubber industry employees in Egypt and found a higher prevalence of upper respiratory tract irritation, acute bronchitis, and chronic bronchitis in smokers compared to nonsmokers (NS). There was a lower prevalence of these three conditions among control smokers compared with smokers exposed to these industrial fumes, thereby suggesting a synergistic action of cigarette consumption and exposure to rubber industry fumes.

## AUTOPSY STUDIES

## The Effect of Smoking on the Prematurity of Development and Severity of COPD

Spain, et al.  $(BP \ 60)$  evaluated the degree of emphysema in whole lung mounts of 134 victims of accidents, suicide, homicide, or sudden coronary death autopsied at the office of the Medical Examiner of Westchester County (85 men and 49 women). Degree of emphysema was graded from 0 to 100. In men, 3 of 30 nonsmokers had grades of 20 or higher (10 percent), while 16 of 41 heavy smokers had grades of 20 or higher (39 percent). This difference was significant (P <.01). The highest grade which the nonsmokers reached was 20, whereas several of the heavy smokers reached grades of 50 (precise data not given). The mean ages of the nonsmokers, light smokers, and heavy smokers with grades 20 or greater were 66, 62, and 52, respectively. The mean grade of emphysema in all the heavy smokers was 14, compared to 11 in the lighter smokers and 8 in the nonsmokers. Among 21 nonsmoking women, there were no cases of grade 20 or greater, while in the heavy smokers 5 of 22 cases had grade 20 or greater. The mean age of this group of smokers was 40. For the women, as in the men, the mean grade of emphysema rose with the intensity of smoking. The authors attributed the differences in degrees of emphysema solely to smoking.

# Smoking and Mucous Gland Abnormalities

In an autopsy series in Glasgow of 149 men and women with known smoking histories, Scott (*BP 57*) studied the degree of mucous gland hypertrophy using the Reid index and point-counting technique. He found that the mean Reid index was significantly greater in smokers than nonsmokers (P < .01) and that fewer smokers had normal Reid indices than nonsmokers (P = .02). Although more smokers had an abnormally high Reid index compared to nonsmokers, the difference was not statistically significant. In this autopsy series, the Reid index was found to be higher in young subjects; also men were noted to have a significantly higher index than women (P < .05).

# Abnormalities of the Small Airways

Matsuba and Thurlbeck (BP 44), in a study of postmortem lung specimens, found that in patients with chronic bronchitis without emphysema who died of nonrespiratory causes, there

was significant narrowing of small airways compared to patients without either chronic bronchitis or emphysema, as measured by the smaller average diameter of the small airways (P <.001). These patients had an excess of airways with 0.2 to 0.6 mm. internal diameter and a deficit of airways with an internal diameter of 0.6 to 1.8 mm. (figure 11). In addition, these workers observed more mucus in the airways of the patients with chronic bronchitis without emphysema than in those patients without either disease. The authors concluded that both small airway narrowing and mucus plugging constitute the major morphologic lesions corresponding to the functional abnormalities of small airways seen in patients with chronic bronchitis.

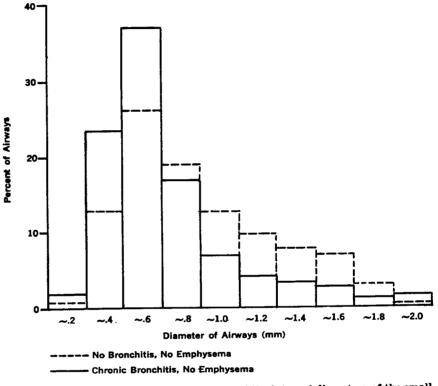


FIGURE 11.—A frequency distribution curve of the internal diameters of the small airways in an autopsy population of nonemphysematous patients with and without histories of chronic bronchitis.

SOURCE : Matsuba, K., Thurlbeck, W. M. (BP 11).

# EXPERIMENTAL STUDIES

## Studies in Humans

Paterson, et al. (BP 52) measured pulmonary function in a group of 16 nonsmokers and 10 heavy cigarette smokers before and after exercise. No significant differences in FVC, FEV<sub>1</sub>, MMEFR, and FRC were observed between these two groups before exercise. However, after exercise, the smokers exhibited a greater drop in MMEFR, FEV<sub>1</sub>, and specific airways conductance than the nonsmokers, thus demonstrating that post-exercise airways narrowing was greater in the smokers. The nonsmokers demonstrated a greater improvement in all these parameters measured after exercise following use of disodium chromoglycate (an anti-bronchoconstrictive agent) than the smokers. The authors suggested that the increase in airways resistance in nonsmokers was mostly due to bronchoconstriction; that seen in smokers was thought to be a combination of bronchoconstriction, mucosal edema, and accumulation of secretory debris.

Using simultaneous helium bolus and nitrogen dilution techniques on 9 subjects, Linn and Hackney (BP 38) showed that, with the He method, none of 4 nonsmokers had mean CV/VC % greater than 15.9, whereas both the current cigarette smokers and the one ex-smoker had CV/VC% greater than 21.3. The one pipe smoker had a ratio of 18.9. With the nitrogen dilution technique, the same pattern of abnormalities of the CV/ VC ratio in this group of subjects was demonstrated. The highest CV/VC% among the nonsmokers was 17.4, and the lowest among the current, ex-, and pipe smokers was 18.0.

Reintjes, et al. (BP 54) studied the acute effects of smoking one cigarette on large airway resistance in a group of 30 young healthy male volunteers (15 smokers and 15 non and exsmokers), and found that immediately after the smoking of one nonfilter cigarette there was a significant increase in mean airway resistance for both smokers and nonsmokers (P <.001). The FEV% did not vary after the smoking of the cigarette in either

Da Silva and Hamosh (BP 14) reported on pulmonary funcgroup of volunteers. tion tests performed on 21 volunteers before and after smoking one nonfilter cigarette, and found that total airway resistance (Raw) was significantly increased (P <.001 and MEF<sub>50%</sub> was significantly decreased after smoking (P <.001). Other measurements, including those used to assess small airways function, showed no significant changes from the control to the post-

Stone, et al. (BP 65) conducted experiments on 19 volunteers, smoking states.

4 of whom had chronic bronchitis. There were 11 cigarette smokers and 8 nonsmokers. These authors found that the infusion of isoproterenol increased specific airway conductance (SGaw) equally in smokers, nonsmokers, and patients with chronic bronchitis. Likewise, infusion of propranolol decreased SGaw equally in all these groups of subjects. Alpha-adrenergic stimulation and blockade had no effect on SGaw in any of the experimental groups.

In an experimental study evaluating pulmonary clearance in 79 elderly subjects, Thomson and Pavia (*BP 67*), utilizing Tc<sup>99m.</sup> labeled polysterene particles of  $5\mu$ m., found no statistically significant difference in pulmonary (mucociliary) clearance of these particles between smokers and nonsmokers with and without evidence of obstructive and restrictive pulmonary disease. The volume of inhaled particles was controlled in this group of experiments. There was a slight diminution in mucociliary clearance of the healthy smokers compared to the nonsmokers. The group of subjects with impaired pulmonary function had higher clearance rates than the normals, probably owing to the greater deposition of particles nearer the mouth. Among the subjects with subnormal pulmonary function, smokers had slower clearance rates from 1 to 5 hours after inhalation of the particles, but these differences were not statistically significant (figures 12 and

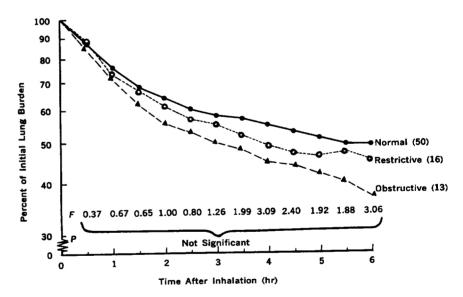


FIGURE 12.—Mean clearance curves for normal subjects, subjects with airway obstruction, and restrictive impairment of the lungs. F=Snedecor's F; the value required for significance here at the 5 percent level is 3.11.

SOURCE : Thomson, M. L., Pavia, D. (BP 67).

13). Camner, et al. (*BP 8*) reported on clearance rates in 17 young and middle-aged ex-smokers who had stopped smoking for 3 months. These workers noted that mucociliary clearance of 6  $\mu$ m. fluorinated ethylene propylene (Teflon 120) particles tagged with Tc<sup>39m.</sup> measured at 2 hours post-inhalation had improved at 3 months post-quitting in 11 of 17 patients. Mean retention of particles was significantly higher prior to stopping smoking than at 3 months (P <.05), and also was higher at 1 week postcessation compared to 3 months post-cessation (P =.005). In this study, the volume of inhaled aerosol was not controlled. In addition, coughing after inhalation of the particles was reported to be conspicuously absent or rare, whereas in the Thomson study (*BP 67*), the effect of coughing during the study was not discussed.

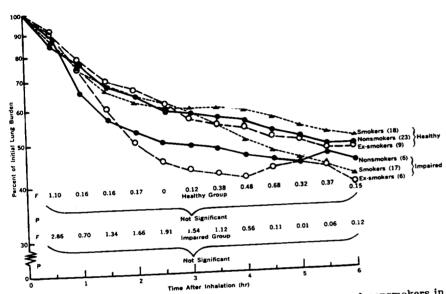


FIGURE 13.—Mean clearance curves for smokers, ex-smokers, and nonsmokers in the healthy group and the group with respiratory impairment. F=Snedecor's F; the values required for significance at the 5 percent level are 3.19 for the healthy group and 3.35 for the impaired group.

SOURCE : Thomson, M. L., Pavia, D. (BP 67).

The question of whether the short-term effect of cigarette smoking on enhancing mucociliary transport is specific to cigarette smoke, or is due to a nonspecific reaction of the tracheobronchial tree, was investigated by Camner, et al. (BP 7) who found that inhalation of inert carbon particles by 8 normal subjects (including 2 smokers) resulted in similar or enhanced

pulmonary clearance rates compared to the control states. These results suggest that the increased mucociliary transport effected by short-term exposure to cigarette smoke may be a nonspecific reaction.

Westergaard and Olsen  $(BP \ 68)$  studied ciliary activity in biopsy specimens from the larynx and carina in 20 patients and found that there was no ciliary activity in epithelial cells from these sites in the entire group of 16 moderate and heavy smokers, while in 3 nonsmokers and 1 cigar smoker normal ciliary activity was observed.

## Studies in Animals

Binns and Clark (BP 1) described a new experimental model for testing the short- and long-term effects of cigarette smoke on pulmonary physiology. By using male cynomolgus monkeys which were fitted with a specially designed smoking device, these authors demonstrated marked increases in total pulmonary resistance in animals smoking approximately 12 cigarettes per day, for 5 days per week. These changes stabilized at about 20 weeks of exposure and extended through the 6-month test period. The changes in pulmonary resistance were statistically significant (P < .001). After 6 months, no changes in tidal volume, respiratory rate, or dynamic compliance were noted. Histologic sections of lungs from smoking monkeys showed clumping of pulmonary alveolar macrophages containing pigmented granules and foamy cytoplasm. These nonspecific cytologic changes have been observed in other animals exposed to cigarette smoke.

Previous editions of this report (1972, 1973) have described experimental evidence concerning the production of emphysematous changes in rat and guinea pig lungs by exposure to nitrogen dioxide (NO<sub>2</sub>), one of the gaseous components, of cigarette smoke. Freeman, et al. (BP 18) described experiments whereby low (10 to 15 p.p.m.), intermittent doses of NO2 administered over the normal life span of rats resulted in more severe changes of the pulmonary parenchyma than those previously reported; these changes included fibroblastic proliferation, epithelial hypertrophy, loss of cilia in the respiratory bronchioles, fibrosis of alveolar ducts, destruction of alveolar walls, and enlargement of alveolar air spaces. These authors calculated a 29 percent loss of ventilatory surface in the NO<sub>2</sub>-exposed rats, occurring in a panlobular distribution. The lungs of the NO<sub>2</sub>-exposed rats had greater residual volumes than the controls, and these rats suffered from hypoxemia, hypercarbia, and acidosis, as well as a compensatory polycythemia. Thus, by administering lower doses of  $NO_2$  intermittently, survival of these rats was prolonged (compared with survival of rats receiving continuous NO<sub>2</sub>), and the

development of a full-blown picture of emphysema similar to that seen in humans was produced. The relative role of  $NO_2$  in the causation of emphysema in humans is still unknown.

causation of emphysema in numerics is sum uning the dimensional Morrow (BP In another series of experiments, Giordano and Morrow (BP 21) studied mucociliary clearance rates in female rats exposed continuously to low doses of NO<sub>2</sub> (6 p.p.m.) over a period of 6 weeks. They found a significantly decreased rate of clearance in rats exposed to NO<sub>2</sub> than in nonexposed rats (P <.02). In those animals with a decrease in mucociliary activity, the effect of NO<sub>2</sub> was reversible within 7 days following this long-term low

Goldstein, et al. (BP 22) reported on the effects of low level dose exposure.  $NO_2$  exposure on bactericidal activity of the mouse lung. They first infected mice with radioactively labelled Staphylococcus aureus and then exposed them to different concentrations of  $NO_2$ for 4 hours. The authors then measured pulmonary radioactivity and bacterial concentrations. They found that at concentrations of 7, 9.2, and 14.8 p.p.m.  $NO_2$  the level of radioactivity was unchanged, but bacterial counts were greater in the  $NO_2$ exposed mice (P <.05), and they concluded that the bactericidal activity of the NO2-exposed animals was significantly less than that of control animals at these concentrations of NO<sub>2</sub>. In a series of experiments where mice were first exposed to 1.0, 2.3, and 6.6 p.p.m. NO<sub>2</sub> for 17 hours and then infected with the labelled Staphylococcus aureus, pulmonary bactericidal activity was decreased in the mice exposed to the latter two concentrations of NO<sub>2</sub> (P <.05 and P <.01). In both sets of experiments, the physical removal rates of bacteria by the pulmonary tree (as measured by the degree of remaining radioactive label) was not influenced by NO<sub>2</sub>. These experiments suggest that the retardation of pulmonary bactericidal activity was due to dysfunction of the cellular elements of the pulmonary defense mechanism (i.e., pulmonary alveolar macrophages [PAMs]) in the  $NO_2$ -

exposed mice. Fenters, et al.  $(BP \ 15)$  exposed four monkeys to low dose NO<sub>2</sub> (1 p.p.m.) for 16 months and infected these animals with influenza virus. Three control monkeys were exposed to the virus, but not to the NO<sub>2</sub>. The NO<sub>2</sub>-exposed animals had higher hemagglutination-inhibition and serum neutralizing antibody responses against the virus than the nonexposed animals. Pathologic examination of the lungs of these animals demonstrated slight to moderate emphysema in the NO<sub>2</sub>-exposed and virus-infected monkeys, along with thickening of the bronchial and bronchiolar epithelium, and no such changes in those animals only infected with virus.

Dalhamn (*BP 13*) conducted experiments on 40 live rats, exposing them to cigarette smoke of different chemical compositions. The cigarette smoke was analyzed for "tar", nicotine, pH, acrolein, nitrogen oxides (NO), acetaldehyde, hydrogen cyanide (HCN), and carbon monoxide (CO). The author found an inverse correlation between the number of puffs required to produce ciliostasis of the tracheobronchial tree and the amount of acrolein, HCN, CO, "tar", and nicotine found in the cigarette smoke. The data appeared to indicate that the majority of the effect was caused by the "tar" and acrolein content of the cigarette smoke.

Gairola and Aleem (BP 19) studied the effect of the water soluble and insoluble fractions of tobacco smoke on rat liver mitochondrial function. These investigators found that both fractions were effective in inducing a decline in energy production by the mitochondria, but to differing degrees, thereby suggesting some difference in their mechanisms of action on mitochondria.

Snider, et al. (BP 59) exposed rats to 0.1 percent cadmium chloride solution by aerosol, and were able to demonstrate centrilobular emphysema in these animals after 10 days. Since cadmium has been found in cigarette smoke, and smokers and patients with emphysema have been shown to have elevated tissue levels of cadmium at postmortem, further studies defining the role of cadmium in the development of pulmonary emphysema in man would be useful. In Snider's experimental protocol, animals exposed to 1 percent of CdCl<sub>2</sub> developed a severe hemorrhagic necrotizing chemical pneumonia, and the lower dose of CdCl<sub>2</sub> also elicited a hemorrhagic response, although no evidence of such an inflammatory response was evident 10 days post-exposure.

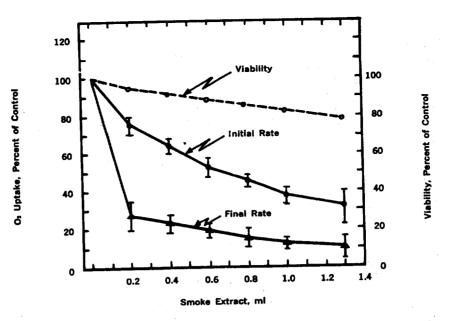
## CYTOLOGIC AND HISTOLOGIC STUDIES

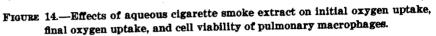
Experimental evidence indicates that cigarette smoke can impair the function of pulmonary alveolar macrophages (BP 53). Pulmonary macrophages appear to be the primary defense against bacterial invasion of the pulmonary parenchyma and also serve to remove particulate contaminants from inspired air. In recent experimental work, Powell and Green (BP 53) investigated the mechanism of action of cigarette smoke on macrophage function. By using histochemical staining techniques, these workers found that the filtered gas phase of cigarette smoke (FGP) inhibited aldehyde dehydrogenase activity in rabbit pul-

monary alveolar macrophages (PAMs). This effect of FGP was inhibited by prior addition of cysteine to the medium. The loss of enzyme activity correlated with the loss of macrophage phagocytic function (which was also prevented by the prior addition of cysteine). No other enzyme was inhibited by cigarette smoke (except for G6PD in those preparations of cells which adhered to glass). By using crystalline glyceraldehyde 3-phosphate dehydrogenase, the authors demonstrated that FGP inhibited activity of this enzyme, and the degree of inhibition was directly related to the period of incubation (most of the inhibition occurring within the first five minutes). This enzyme was not inhibited by FGP in the presence of cysteine. When enzyme activity was assayed in cell preparations, glyceraldehyde 3phosphate dehydrogenase activity was reduced by FGP. This inhibition was dose-related to FGP. FGP did not influence G6PD or LDH activity in the pulmonary alveolar macrophages. These experiments suggest that FGP inhibited the glycolytic pathway within the pulmonary alveolar macrophages concurrent with the impairment of phagocytic activity of these cells. The authors postulated that FGP may act as a sulfhydryl agent (thereby explaining the protective effect of cysteine) in the disruption of the activity of glyceraldehyde 3-phosphate dehydrogenase.

of the activity of glyceraldenyue s-phosphate any negative (BP 72) showed that incubation of sheep pulmonary macrophages with tobacco extract resulted in an initial stimulation, then inhibition of macrophage oxygen consumption. When cigarette smoke extract was incubated with the macrophages, a continuous decrease in oxygen consumption was observed, proportional to the incubation period and concentration of smoke extract (figure 14). The enzymatic mechanism of the inhibition of macrophage respiration was not examined in these

experiments. Invertase placed in a medium of calf's serum results in enhanced pinocytosis by sucrose-laden mouse peritoneal macrophages (monocytes). Schwartz, et al. (*BP 56*), utilizing this test system, reported that nicotine inhibited invertase-induced pinocytosis by sucrose-laden mouse peritoneal monocytes by 29 and 18 percent, depending on the concentration of nicotine added to the medium. The contribution of this type of pinocytosis to the bactericidal activity of these monocytes is unclear at present.





SOURCE : York, G. K., et al. (BP 72).

## SUMMARY OF RECENT NON-NEOPLASTIC BRONCHOPULMONARY FINDINGS

- 1. Results from epidemiologic studies on elderly populations demonstrate an increased prevalence of respiratory symptoms and impairment of pulmonary function among smokers of both sexes compared to nonsmokers.
- 2. Data from several recent studies indicate that standard pulmonary function tests and physical work capacity are impaired in apparently healthy smokers compared to nonsmokers.
- 3. Recent epidemiologic data suggest that smokers who retain their cigarettes in their mouths continuously while smoking ("droopers") have a higher prevalence of chronic bronchitis than those smokers who remove the cigarette from their mouths between puffs.
- 4. A recent epidemiologic study confirms the observation that cigarette smoke and air pollution act synergistically in the development of symptoms of respiratory disease.
- 5. Results from several recent studies indicate that cigarette smokers have a higher prevalence of functional abnormalities of the small airways than do nonsmokers.
- 106

- 6. Results from a recent study suggest that although a history of lower respiratory disease as an infant is related to the prevalence of cough at age 20, cigarette smoking is a far more important factor in the development of cough in young
- Data from a major retrospective study indicate that cigarette smoking is related to the development of bullous disease of
- Experimental studies in animals have shown that exposure to nitrogen dioxide, a constituent of the vapor phase of cigarette smoke, results in emphysema-like changes in the pulmonary parenchyma, diminished mucociliary clearance, and impairment of bactericidal activity of alveolar macrophages.
- 9. Data from experimental studies have demonstrated that the filtered gas phase of tobacco smoke may effect changes in pulmonary alveolar macrophage metabolism through inhibition of the glycolytic pathway; cigarette smoke may also impair oxygen consumption and pinocytic activity of pulmonary alveolar macrophages.

# BRONCHOPULMONARY DISEASE REFERENCES

- 1. BINNS, R., CLARK, G. C. An experimental model for the assessment of the effects of cigarette smoke inhalation on pulmonary physiology. Annals of Occupational Hygiene 15(2-4): 237-247, November 1972.
- BROOKS, A. G. F., WALLER, R. E. Peak flow measurements among visitors to a public health exhibition. Thorax 27(5): 557-562, September 1972.
- 3. BUIST, A. S., Ross, B. B. Closing volume as a simple, sensitive test for the detection of peripheral airway disease. Chest 63(4, Supplement):
- 29S-30S, April 1973.
   BUIST, A. S., Ross, B. B. Predicted values for closing volumes using a modified single breath nitrogen test. American Review of Respiratory modified single breath nitrogen test.
- Disease 107(5): 744-752, May 1973.
  5. BUIST, A. S., VAN FLEET, D. L., ROSS, B. B. A comparison of conventional spirometric tests and the test of closing volume in an emphysema screening center. American Review of Respiratory Di-
- sease 107(5): 735-743, May 1973. 6. CAIRD, F. I., AKHTAR, A. J. Chronic respiratory disease in the elderly.
- Thorax 27(6): 764-768, November 1972.
  7. CAMNER, P., HELSTRÖM, P.-Á., PHILIPSON, K. Carbon dust and mucociliary transport. Archives of Environmental Health 26(6): 294-296,
- June 1973.
  8. CAMNER, P., PHILIPSON, K., ARVIDSSON, T. Withdrawal of cigaretter smoking. A study on tracheobronchial clearance. Archives of Environmental Health 26(2): 90-92, February 1973.

- CHEW, P. K., CHIA, M., CHEW, S. F., SUPRAMANIAM, J. M. J., CHAN, W., CHEW, C. H., NG, Y. K., GANDEVIA, B. Asbestos workers in Singapore. A clinical, functional, and radiological survey. Archives of Environmental Health 26(6): 290-293, June 1973.
- CLARK, T. J. H. Assessment of airway closure using the closing volume method. Proceedings of the Royal Society of Medicine 64(12): 1245-1246, December 1971.
- COLEMAN, A. E., BURFORD, C. L., KREUZER, P. Aerobic capacity of relatively sedentary males. Journal of Occupational Medicine 15(8): 628-632, August 1973.
- COLLEY, J. R. T., DOUGLAS, J. W. B., REID, D. D. Respiratory disease in young adults: Influence of early childhood lower respiratory tract illness, social class, air pollution, and smoking. British Medical Journal 3(5873): 195-198, July 28, 1973.
- DALHAMN, T. Some factors influencing the respiratory toxicity of cigarette smoke. Journal of the National Cancer Institute 48(6): 1821-1824, June 1972.
- DA SILVA, A. M. T., HAMOSH, P. Effect of smoking a single cigarette on the "small airways". Journal of Applied Physiology 34(3) : 361-365, March 1973.
- FENTERS, J. D., FINDLAY, J. C., PORT, C. D., EHRLICH, R., COFFIN, D. L. Chronic exposure to nitrogen dioxide. Immunologic physiologic, and pathologic effects in virus-challenged squirrel monkeys. Archives of Environmental Health 27(2): 85-89, August 1973.
- FOX, A. J., TOMBLESON, J. B. L., WATT, A., WILKIE, A. G. A survey of respiratory disease in cotton operatives. Part II. Symptoms, dust estimations, and the effect of smoking habit. British Journal of Industrial Medicine 30(1): 48-53, January 1973.
- 17. FRANK, S. T., WEG, J. G., HARKLEROAD, L. E., FITCH, R. F. Pulmonary dysfunction in rheumatoid disease. Chest 63(1): 27-34, January 1973.
- FREEMAN, G., CRANE, S. C., FURIOSI, N. J., STEPHENS, R. J., EVANS, M. J., MOORE, W. D. Covert reduction in ventilatory surface in rats during prolonged exposure to subacute nitrogen dioxide. American Review of Respiratory Disease 106(4): 563-579, October 1972.
- GAIROLA, C., ALEEM, M. I. H. Cigarette smoke: Effect of aqueous and nonaqueous fractions on mitochondrial function. Nature 241(5387): 287-288, January 26, 1973.
- GELB, A. F., ZAMEL, N. Simplified diagnosis of small-airway obstruction. New England Journal of Medicine 288(8): 395-398, February 22, 1973.
- 21. GIORDANO, A. M., MORROW, P. E. Chronic low-level nitrogen dioxide exposure and mucociliary clearance. Archives of Environmental Health 25(6): 443-449, December 1972.
- GOLDSTEIN, E., EAGLE, M. C., HOEPRICH, P. D. Effect of nitrogen dioxide on pulmonary bacterial defense mechanisms. Archives of Environmental Health 26(4): 202-204, April 1973.
- GREEN, M., TRAVIS, D. M. A simplified closing-volume method suitable for field use. Lancet 2(7783): 905-906, October 28, 1972.
- 24. GRIMES, C. A., HANES, B. Influence of cigarette smoking on the spirometric evaluation of employees of a large insurance company. American Review of Respiratory Disease 108(2): 273-282, August 1973.

- 25. HEIDENAL, G.-K., FONTANA, R. S., TAUXE, W. N. Radioactive xenon pulmonary studies in the smoker. Cancer 30(5): 1358-1367, Novem-
- 26. HIGGINS, M. W., KELLER, J. B. Seven measures of ventilatory lung func-
- tion. Population values and a comparison of their ability to discriminate between persons with and without chronic respiratory symptoms and disease, Tecumseh, Michigan. American Review of Respiratory Disease 108(2): 258-272, August 1973.
- 27. HUTCHINSON, D. C. S., BARTER, C. E., COOK, P. J. L., LAWS, J. W., MARTELLI, N. A., HUGH-JONES, P. Severe pulmonary emphyseme. A comparison of patients with and without  $\alpha_1$ -antitrypsin deficiency. Quarterly Journal of Medicine 41(163): 301-315, July 1972.
- 28. INGRAM, R. H., JR., SCHILDER, D. P. Association of a decrease in dynamic compliance with a change in gas distribution. Journal of Applied Physiology 23(6): 911-916, December 1967.
- 29. KALACIC, I. Chronic nonspecific lung disease in cement workers. Archives of Environmental Health 26(2): 78-83, February 1973.
- 30. KALACIC, I. Ventilatory lung function in cement workers. Archives of
- Environmental Health 26(2): 84-85, February 1973. 31. KASS, I., O'BRIEN, L. E., ZAMEL, N., DYKSTERHUIS, J. E. Lack of correla-
- tion between clinical background and pulmonary function tests in patients with chronic obstructive pulmonary diseases. A retrospective study of 140 cases. American Review of Respiratory Disease 107(1): 64-69, January 1973.
- 32. KILBURN, K. H., MERCHANT, J., LUMSDEN, J., HAMILTON, J. Chronic bronchitis in cotton textile workers. Evidence for addition of effect of
- cigarette smoking and occupational exposure. IN: Brzezinski, Z., Kopczynski, J., Sawicki, F. (Editors.) Ecology of Chronic Nonspecific Respiratory Diseases. International Symposium, Warsaw, Poland, September 7-8, 1971. Warsaw, Panstwowy Zaklad Sydawnictw Lekarskich, 1972. pp 76-82.
- 33. KRUMHOLZ, R. A., HEDRICK, E. C. Pulmonary function differences in normal smoking and nonsmoking, middle-aged, white-collar workers. American Review of Respiratory Disease 107(2): 225-230, February
- 34. LANCET. Closing volume. Lancet 2(7783): 908-910, October 28, 1972.
- 35. LASZLO, G., ARCHER, G. G., DARRELL, J. H., DAWSON, J. M., FLETCHER, C. M. The diagnosis and prophylaxis of pulmonary complications of surgical operation. British Journal of Surgery 60(2): 129-134, February 1973.
- 36. LEBLANC, P., RUFF, F., MILIC-EMILI, J. Effects of age and body position on "airway closure" in man. Journal of Applied Physiology 28: 448-451, 1970.
- 37. LEPINE, C., MYRE, M. L. L'emphyseme pulmonaire. Confrontations cliniques et physiopathologiques, avec une reference speciale a l'usage de la cigarette. (Pulmonary emphysema. Clinical and physiopathological comparisons with a special reference to cigarette usage.) Medecine d'Afrique Noire 17(3): 261-267, March 1970.
- 38. LINN, W. S., HACKNEY, J. D. Nitrogen and helium "closing volumes" simultaneous measurement and reproducibility. Journal of Applied Physiology 34(3): 396-399, March 1973.

- 39. MCCARTHY, D. S., CRAIG, D. B. Why the difference in closing volume? (Letter). Lancet 2(7790): 1321, December 16, 1972.
- MCCARTHY, D. S., SPENCER, R., GREENE, R., MILIC-EMILI, J. Measurement of "closing volume" as a simple and sensitive test for early detection of small airway disease. American Journal of Medicine 52(6): 747-753, June 1972.
- MACKLEM, P. T. Obstruction in small airways—a challenge to medicine. American Journal of Medicine 52(6): 721-724, June 1972.
- MACKLEM, P. T., MEAD, J. Resistance of central and peripheral airways measured by a retrograde catheter. Journal of Applied Physiology 22(3): 395-401, 1967.
- MACKLEM, P. T., PROCTOR, D. F., HOGG, J. C. The stability of peripheral airways. Respiration Physiology 8: 191-203, 1970.
- MATSUBA, K., THURBECK, W. M. Disease of the small airways in chronic bronchitis. American Review of Respiratory Disease 107(4): 552-558, April 1973.
- 45. MILNE, J. S., WILLIAMSON, J. The relationship of respiratory function tests to respiratory symptoms and smoking in older people. Respiration 29(3): 206-213, 1972.
- MILNE, J. S., WILLIAMSON, J. Respiratory symptoms and smoking habits in older people with age and sex differences. Respiration 29(4): 359-370, 1972.
- MITTMAN, C. Chronic obstructive lung disease: The result of the interaction of genetic and environmental factors. Heart and Lung 2(2): 222-226, March-April 1973.
- MITTMAN, C., BARBELA, T., LIEBERMAN, J. Alpha-antitrypsin deficiency as an indicator of susceptibility to pulmonary disease. Journal of Occupational Medicine 15(1): 33-38, January 1973.
- MITTMAN, C., BARBELA, T., LIEBERMAN, J. Antitrypsin deficiency and abnormal protease inhibitor phenotypes. Archives of Environmental Health 27(3): 201-206, September 1973.
- 50. OLZIIHUTAG, A., DONDOG, H., BADAMTSEDEN, B., CHAGNAJAV, L. The prevalence of chronic bronchitis under the conditions of Mongolia. Sante Publique; Revue Internationale 15(2): 201-207, 1972.
- OSMAN, H. A., WAHDAN, M. H., NOWEIR, M. H. Health problems resulting from prolonged exposure to chemical agents in rubber industry. Journal of the Egyptian Public Health Association 47(5): 290-311, 1972.
- 52. PATERSON, N. A. M., AHMAD, D., LEFCOE, N. M. Airways narrowing in exercise in normal subjects and the effect of disodium cromoglycate. British Journal of Diseases of the Chest 67: 197-207, July 1973.
- POWELL, G. M., GREEN, G. M. Cigarette smoke—a proposed metabolic lesion in alveolar macrophages. Biochemical Pharmacology 21(13): 1785-1798, July 1, 1972.
- REINTJES, M., SWIERENGA, J., BOGAARD, J. M. Effect of smoking one cigarette on airway resistance. Scandinavian Journal of Respiratory Diseases 53(3): 129-134, 1972.
- RIMINGTON, J. Chronic bronchitis: Method of cigarette smoking. British Medical Journal 1(5856): 776-778, March 31, 1973.

- 56. SCHWARTZ, S. L., EVANS, D. E., LUNDIN, J. E., BOND, J. C. Inhibition of pinocytosis by nicotine. Journal of Pharmacology and Experimental Therapeutics 183(2): 370-377, November 1972.
- 57. SCOTT, K. W. M. An autopsy study of bronchial mucous gland hypertrophy in Glasgow. American Review of Respiratory Disease 107(2): 239-245, February 1973.
- 58. SHERMAN, J., WOLFE, S., HRICKO, A., METS, M. A Health Research Group Study on Disease Among Workers in the Auto Industry. Health Research Group, Washington, D.C. September 7, 1973. 43 pp.
- 59. SNIDER, G. L., HAYES, J. A., KORTHY, A. L., LEWIS, G. P. Centrilobular emphysema experimentally induced by cadmium chloride aerosol. American Review of Respiratory Disease 108(1): 40-48, July 1973.
- SPAIN, D. M., SIEGEL, H., BRADESS, V. A. Emphysema in apparently healthy adults. Smoking, age, and sex. Journal of the American Medical Association 224(3): 322-325, April 16, 1973.
- SPEIZER, F. E., FERRIS, B. G., JR. Exposure to automobile exhaust. I. Prevalence of respiratory symptoms and disease. Archives of Environmental Health 26(6): 313-318, June 1973.
- 62. SPEIZER, F. E., FERRIS, B. G., JR. Exposure to automobile exhaust. II. Pulmonary function measurements. Archives of Environmental Health 26(6): 319-324, June 1973.
- 63. STANESCU, D. C. Age and smoking dependency of the single-breath oxygen test in healthy subjects. Pneumonologie 147(1): 46-51, 1972.
- 64. STOLOFF, I. L., VICTOR, S. B. Another hazard of smoking: Bullous disease of the lung. Archives of Environmental Health 25(6): 415-419, December 1972.
- STONE, D. J., SARKAR, T. K., KELTZ, H. Effect of adrenergic stimulation and inhibition on human airways. Journal of Applied Physiology 34(5): 624-627, May 1973.
- SUSSKIND, H., RICHARDS, P., SKOLNICK, M., ATKINS, H. L. Detection of impaired pulmonary function with a mass-spectrographic tracer technique. 24th ACEMB, International Hotel, Las Vegas, October 31-November 4, 1971. 1 p.
- THOMSON, M. L., PAVIA, D. Long-term tobacco smoking and mucociliary clearance. Archives of Environmental Health 26(2): 86-89, February 1973.
- WESTERGAARD, O., OLSEN, P. Smoking and ciliary movement in the upper respiratory tract. Archiv fur Klinische und Experimentelle Ohren-Nasen- und Kehlkopfheilkunde 203(3): 179–183, 1973.
- WOOLCOCK, A. J., COLMAN, M. H., BLACKBURN, C. R. B. Chronic lung disease in Papua New Guinea and Australian populations. Papua New Guinea Medical Journal 16(1): 29-35, March 1973.
- WOOLCOCK, A. J., COLMAN, M. H., BLACKBURN, C. R. B. Factors affecting normal values for ventilatory lung function. American Review of Respiratory Disease 106(5): 692-709, November 1972.
- WOOLCOCK, A. J., VINCENT, N. J., MACKLEM, P. T. Frequency dependence of compliance as a test for obstruction in the small airways. Journal of Clinical Investigation 48: 1097-1106, 1969.

- 72. YORK, G. K., ARTH, C., STUMBO, J. A., CROSS, C. E., MUSTAFA, M. G. Pulmonary macrophage respiration as affected by cigarette smoke and tobacco extract. Archives of Environmental Health 27(2): 96-98, August 1973.
- 73. ZARKOVIC, G. Etiology of non-specific chronic respiratory illness and cor pulmonale in Bosnia and Hercegovina. International Journal of Epidemiology 1 (2): 167-176, 1972.

# BRONCHOPULMONARY DISEASE SUPPLEMENTAL REFERENCES

## Part I

(Articles which were reviewed but not discussed in the text, providing data confirming well-established relationships between smoking and bronchopulmonary disease.)

- 72-1082. ANDERSON, J. A., DUNNILL, M. S., RYDER, R. C. Dependence of the incidence of emphysema on smoking history, age, and sex. Thorax 27(5): 547-551, September 1972.
  - ANTHONISEN, N. R., DANSON, J., ROBERTSON, P. C., ROSS, W. R. D. Airway closure as a function of age. Respiration Physiology 8: 58-65, 1969-1970.
- 73-0048. BÉRARD, J., EMONOT, A. Enquête sur l'étiologie due pneumothorax spontané, dit idiopathique. (Survey on the etiology of so-called idiopathic spontaneous pneumothorax.) Journal de Médecine de Lyon 53: 281-284, 287-290, February 20, 1972.
- 73-0156. BOUDIK, F., ULRICH, J., SVEC, F., BOBAK, J., GOLDSMITH, J. R. Prevalence of respiratory symptoms in three areas of Bohemia with different air pollution. IN: Brzezinski, Z., Kopczynski, J., Sawicki, F. (Editors). Ecology of Chronic Nonspecific Respiratory Diseases, International Symposium, Warsaw, Poland, September 7-8, 1971. Warsaw, Panstowowy Zaklad Wydawnictw Lekarskich, 1972. pp. 34-42.
- 72-0934. BRILLE, D. Épidémiologie de la bronchite chronique données actuelles d'après les études statiques. (Epidemiology of chronic bronchitis current data according to static studies.) Evoluation Medicale 15(3-5): 287-299, 1971.
- 71-0611. BRILLE, D. Fréquence de la bronchite chronique chez la femme. Róle du tabac. (Incidence of chronic bronchitis in women. The role of tobacco.) Revue de Tuberculose et de Pneumologie 33(6): 794-797, 1969.
- 72-1083. BRINKMAN, G. L., BLOCK, D. L. Chronic bronchitis in a working population. Journal of Occupational Medicine 14(11): 825-827, November 1972.
- 72-0648. BRINKMAN, G. L., BLOCK, D. L., CRESS, C. Effects of bronchitis and occupation on pulmonary ventilation over an 11-year period. Journal of Occupational Medicine 14(8): 615-620, August 1972.
- 112

- 72-0979. CUNNINGHAM, D. A., MONTOYE, H. J., HIGGINS, M. W., KELLER, J. B. Smoking habits, chronic bronchitis and shortness of breath and physical fitness. Medicine and Science in Sports 4(3): 138-145, 1972.
- 73-0465. DELOFF, L., PUDELSKI, J., OKLEK, K., ROZANOWICZ, A., SEDLACZEK, A. Obraz epidemiologiczny przewleklych nieswoistych chorob pluc u mezczyzn miasta Zabrza. Wplyw palenia papierosow i pracy zawodowej. (Epidemiological picture of chronic nonspecific pulmonary diseases in men, at Zabrze. The effect of smoking and of professional work.) Gruzlica i Choroby Pluc 40(10): 889-896, October 1972.
- 72-0360. ELLEFSEN, P., Tos, M. Goblet cells in the human trachea. Quantitative studies of a pathological biopsy material. Archives of Otolaryngology 95(6): 547-555, June 1972.
- 73-0160. FELKEL, H., KUBIK, A., FEUEREISL, R., GALLAS, I., REIL, I. Chronic bronchitis in manual workers employed in the open air and in a factory hall. IN: Brzezinski, Z., Kopczynski, J., Sawicki, F. (Editors). Ecology of Chronic Nonspecific Respiratory Diseases, International Symposium, Warsaw, Poland, September 7-8, 1971. Warsaw, Panstwowy Zaklad Wydawnictw Lekarskich, 1972. pp. 114-116.
- 73-0037. FERRIS, B. G., Jr., HIGGINS, I. T. T., HIGGINS, M. W., PETERS, J. M. Chronic nonspecific respiratory disease in Berlin, New Hampshire 1961 to 1967. A follow-up study. American Review of Respiratory Disease 107(1): 110-122, January 1973.
- 74-0069. FERRIS, B. G., Jr., RANADIVE, M. V., PETERS, J. M., MURPHY, R. L. H., BURGESS, W. A., PENDERGRASS, H. P. Prevalence of chronic respiratory disease. Asbestosis in ship repair workers. Archives of Environmental Health 23(3): 220-225, September 1971.
- 72-1108. FEUEREISL, R., KRZHIVANEK, I., REIL, I., KUEIK, A., FELKEL, K. Deistvie Kureniya na Serdechno-Legochnuyu Funkktsiyu. (Effect of smoking on cardiopulmonary function.) Klinicheskaya Meditsina 50(7): 82-84, 1972.
- 73-0296. FOX, A. J., TOMBLESON, J. B. L., WATT, A., WILKIE, A. G. A survey of respiratory disease in cotton operatives. Part I. Symptoms and ventilation test results. British Journal of Industrial Medicine 30(1): 42-47, January 1973.
- 73-0643. FRAPPIER-DAVIGNON, L., ST.-PIERRE, J. Étude de l'effet combiné de la pollution atmosphérique, de l'exposition professionnelle et des habitudes de tabac dans les affections pulmonaires obstructives. 2. Firme d'alimentation: exposition professionnelle nulle. (A study of the combined effects of atmospheric pollution in occupational exposure and smoking habits on obstructive pulmonary diseases. II. The food industry: No occupational exposure). L'Union Médicale du Canada 102(7): 1542-1546, July 1973.
- 73-0299. GOTTLIEB, L. S., BALCHUM, O. J. Course of chronic obstructive pulmonary disease following first onset of respiratory failure. Chest 63 (1): 5-8, January 1973.
- 73-0807. GREGG, I., NUNN, A. J. Peak expiratory flow in normal subjects. British Medical Journal 3(5874): 282-284, August 4, 1973.
  - 113

- 72-1260. HAENSZEL, W., HOUGEN, A. Prevalence of respiratory symptoms in Norway. Journal of Chronic Diseases 25(9) : 519-544, September 1972.
- 72-1089. HÜTTEMANN, U., OSWALD, P., LODE, H., HUCKAUF, H. Über den Einfluss langjährigen Zigarettenrauchens auf die Lungenfunktion jugendlicher Normalpersonen. (Lung function studies in young apparently healthy cigarette smokers versus non-smokers.) Respiration 29(3): 270-287, 1972.
- 73-0054. HÜTTEMANN, U., SCHÜREN, K. P. Cronisch obstruktive Lungenerkrankungen: Klinische Erscheinungsformen und ihre Korrelation zur gestörten Atmungsfunktion. (Chronic obstructive lung disease: Clinical symptoms and their correlation to lung function disorders.) Klinische Wochenschrift 50(20) : 944-952, October 15, 1972.
- 73-0475. IMBUS, H. R., SUH, M. W. Byssinosis. A study of 10,133 textile workers. Archives of Environmental Health 26(4): 183-191, April 1973.
- 73-0413. IRAVANI, J. Effects of cigarette smoke on the ciliated respiratory epithelium of rats. Respiration 29(5/6): 480-487, 1972.
- 72-0760. JAIN, B. L., ABRAHAM, E., KOKAN, A. R. A study of ventilatory lung functions in smokers from a tropical area. Journal of Tropical Medicine and Hygiene 75(6): 103-108, June 1972.
- 73-0301. JEDRYCHOWSKI, W. Badania epidemiologiczne wpływu warunkow srodowiska pracy na występowanie przewlekłych nieswoistych chorob układu oddecliowego. (Epidemiological studies concerning the influence of working conditions on the incidence of chronic nonspecific respiratory diseases.) Przeglad Lekarski 29(8) : 737-743, 1972.
- 73-0478. KIBELSTIS, J. A. Diffusing capacity in bituminous coal miners. Chest 63 (4): 501-504, April 1973.
- 73-0303. KOSTREWSKI, J. Chronic non-specific lung disease in Krakow. Sante Publique; Revue Internationale 15(2): 209-216, 1972.
- 73-0166. KOZAREVIC, D., ROBERTS, A., PIRC, B. Prevalence of chronic obstructive lung diseases among rural and urban populations in two different areas of Yugoslavia. IN: Brzezinki, A., Kopczynski, J., Sawicki, F. (Editors.) Ecology of Chronic Nonspecific Respiratory Diseases, International Symposium, Warsaw, Poland, September 7-8, 1971. Warsaw, Panstowowy Zaklad Wydawnictw Lekarskich, 1972. pp. 178-184.
- 73-0168. KUBIK, A., FEUEREISL, R., GALLAS, J., KAVAN, F., FELKEL, H., REIL, I. Air pollution and prevalence of chronic non-specific respiratory disease in males aged 16 and 18 years residing in Prague 7. IN: Brzezinski, Z., Kopczynski, J., Sawicki, F. (Editors). Ecology of Chronic Nonspecific Respiratory Diseases, International Symposium, Warsaw, Poland, September 7-8, 1971. Warsaw, Panstwowy Zaklad Wydawnictw Lekarskich, 1972. pp-50-54.
- 73-0041. KUBO, R., ONO, M. Kitsuen no koto poripu ni oyobosu eikyo ni tsuite. (Influence of smoking on the development of laryngeal polyps.) Jibi to Rinsho 17(2): 122-125, 1971.
- 73-0482. KUPERMAN, A. S., RIKER, J. B. The variable effect of smoking on pulmonary function. Chest 63(5): 655-660, May 1973.
- 114

- 73-0058. LUZ, T. P., BUSTAMANTE, H. T. DE, SZKLO, M., STROZENBERG, A. "Complexo de sintomas respiratorios" e "rinite vasomotora". Prevalencia em operarios da fabril juta de Parintins, Amazonas; (Junho de 1971). ("Respiratory symptoms complex" and "vasomotor rhinitis." Prevalence among the jute manufacturing plant workers in Parintins, Amazonas; [June 1971].) Revista Brasiliera de Medicina 29(4): 184-187, April 1972.
- 73-0038. McCallum, R. I. Respiratory disease in foundrymen. British Journal of Industrial Medicine 29(3): 341-343, July 1972.
- 72-1092. MARTIN, R. R., ANTHONISEN, N. R., ZUTTER, M. Flow dependence of the intrapulmonary distribution of inspired boluses of <sup>138</sup> Xe in smokers and non-smokers. Clinical Science 43(3): 319-329, September 1972.
  - MARTIN, R. R., LINDSAY, D. L., DESPAS, M. D., MACKLEM, P. T., ANTHONISEN, N. R. Reversible small airway obstruction associated with cigarette smoking. Chest 63(4, Supplement): 31S, April 1973.
- 72-1284. MATHUR, K. C., MISRA, S. N. Incidence of pulmonary diseases among wool workers. Indian Journal of Chest Diseases 14(3): 172-178, July 1972.
- 73-0485. MERCHANT, J. A., LUMSDEN, J. C., KILBURN, K. H., O'FALLON, W. M., UJDA, J. R., GERMINO, V. H., Jr., HAMILTON, J. D. An industrial study of the biological effects of cotton dust and cigarette smoke exposure. Journal of Occupational Medicine 15(3): 212-221, March 1973.
- 73-0486. MERCHANT, J. A., LUMSDEN, J. C., KILBURN, K. H., O'FALLON, W. M., UJDA, J. R., GERMINO, V. H., Jr., HAMILTON, J. D. Dose response studies in cotton textile workers. Journal of Occupational Medicine 15(3): 222-230, March 1973.
- 72-0042. RISPOLI, J. A., DESOBEL, N. L., SPECTOR, C. H., TORTI, D. D., URQUIJO, C., MASSUN, A. L. Epidemiologic surveys on air pollution. IN: Englund, H. M., Beery, W. T. (Editors). Proceedings of The Second International Clean Air Congress, Washington, D. C., December 6-11, 1970. New York, Academic Press, 1971. pp. 201-209.
- 72-0772. ROBBINS, W. T. Bronchial epithelium in cigarette-smoking college students. Journal of the American College Health Association 20(3): 209-211, February 1972.
- 72-1057. SAKAKURA, Y., PROCTOR, D. F. The effect of various conditions on tracheal mucociliary transport in dogs. Proceedings of the Society for Experimental Biology and Medicine 140(3): 870-879, July 1972.
- 72-0775. SCHLESINGER, Z., GOLDBOURT, U., MEDALIE, J. H., RISS, E., NEU-FELD, H. N., ORON, D. Pulmonary function and respiratory disease among adult male Israelis. Variations by age and birthylace. Israel Journal of Medical Sciences 8(7): 957-964, July 1972.
- 73-0314. SUCIU, I., PRODAN, L., ILEA, E., COCÁRLA, A., COROIU, M., OPREA, V. Factori care intervin în grabirea sau prelungirea timpului de instalare si evolutie a silicozei. (Factors promoting and hindering the time of apparition and evolution of silicosis.) Clujul Medical 45 (2/3): 303-307, 1972.

- 73-0651. TSE, K. S., WARREN, P., JANUSZ, M., MCCARTHY, D. S., CHERNIACK, R. M. Respiratory abnormalities in workers exposed to grain dust. Archives of Environmental Health 27(2): 74-77, August 1973.
- 72-0222. VAN GANSE, W. F., FERRIS, B. G., Jr., COTES, J. E. Cigarette smoking and pulmonary diffusing capacity (transfer factor). American Review of Respiratory Disease 105(1): 30-41, January 1972.
- 73-0316. WALTON, M. Industrial ammonia gassing. British Journal of Industrial Medicine 30(1): 78-86, January 1973.
- 73-0503. WILSON, R. W. Cigarette smoking, disability days and respiratory conditions. Journal of Occupational Medicine 15(3): 236-240, March 1973.
- 72-0663. WYSOCKI, M. Testy spirometryczne TQT i FEV%—własciwosci i przydatnosc w rozpoznawaniu przewleklego zapalenia oskrzeli. (Spirometry tests TQT and FEV—their properties and usefulness in diagnosis of chronic bronchitis.) Gruzlica i Chorogy Pluc 40(1): 35-44, January 1972.

## Part II

- (Additional articles which were reviewed but not discussed in the text.)
  - AILSBY, R. L., GHADIALLY, F. N. Atypical cilia in human bronchial mucosa. Journal of Pathology 109(1): 75-78, January 1973.
- 73-0047. ALBERT, R. E., LIPPMANN, M., PETERSON, H. T., JR., BERGER, J., SANBORN, K., BOHNING, D. Bronchial deposition and clearance of aerosols. Archives of Internal Medicine 131(1): 115-127, January 1973.
- 72-0647. ASTIN, T. W. Reversibility of airways obstruction in chronic bronchitis. Clinical Science 42(6): 725-733, 1972.
- 73-0157. CARILLI, A. D., KOTZEN, L. M., FISCHER, M. J. The chest roentgenogram in smoking females. American Review of Respiratory Disease 107(1): 133-136, January 1973.
  - Disease 107(1): 133-130, January 1970. DAVIDSON, F. F., GLAZIER, J. B., MURRAY, J. F. The components of the alveolar-arterial oxygen tension difference in normal subjects and in patients with pneumonia and obstructive lung disease. American Journal of Medicine 52: 754-762, 1972.
- 73-0583. ESBER, H. J., MENNINGER, F. F., JR., BOGDEN, A. E., MASON, M. M. Immunological deficiency associated with cigarette smoke inhalation by mice. Primary and secondary hemagglutinin response. Archives of Environmental Health 27(2): 99-104, August 1973.
- 73-0128. EVANS, M. J., CABRAL, L. J., STEPHENS, R. J., FREEMAN, G. Cell division of alveolar macrophages in rat lung following exposure to NO<sub>1</sub>. American Journal of Pathology 70(2): 199-208, February 1973.
- 73-0129. EVANS, M. J., CABRAL, L. J., STEPHENS, R. J., FREEMAN, G. Renewal of alveolar epithelium in the rat following exposure to NO. American Journal of Pathology 70(2): 175-198, February 1973.
- 73-0474. HIRST, R. N., JR., PERRY, H. M., JR., CRUZ, M. G., PIERCE, J. A. Elevated cadmium concentration in emphysematous lungs. American Review of Respiratory Disease 108(1): 30-39, July 1973.
- 116

- 72-0614. Ho, W., BENTON, M., FURST, A. The clearance of benzo(a) pyrene and ferric oxide from mouse lungs. Proceedings of the Western Pharmacology Society 15: 58-60, 1972.
- 73-0810. HOLT, P. G., KEAST, D. Acute effects of cigarette smoke on murine macrophages. Archives of Environmental Health 26(6): 300-304, June 1973.
- 73-0254. HOLT, P. G., KEAST, D. Cigarette smoke inhalation: Effects on cells of the immune series in the murine lung. Life Sciences 12(8, Part 2): 377-383, April 22, 1973.
- 73-0411. HOLT, P. G., KEAST, D. The effect of tobacco smoke on protein synthesis in macrophages. Proceedings of the Society for Experimental Biology and Medicine 142(4): 1243-1247, 1973.
  - ICHIOKA, M. Model experiments on absorbability of the airway mucous membrane of SO<sub>2</sub> and NO<sub>2</sub> gases. Bulletin of the Tokyo Medical and Dental University 19: 361-375, 1972.
- 72-1046. IRAVANI, J. Flimmeraktivitat im Respirationstrakt nach chronischer Zigarettenrauchexposition. (Ciliary activity in the respiratory tract after chronic exposure to cigarette smoke.) Rehabilitation, Praventivmedizin, Physikalische Medizin, Sozialmedizin 25(1/2): 40-42, 1972.
- 73-0415. JONES, R., BOLDUC, P., REID, L. Goblet cell glycoprotein and tracheal gland hypertrophy in rat airways: The effect of tobacco smoke with or without the anti-inflammatory agent phenylmethyloxadiazole. British Journal of Experimental Pathology 54(2): 229-239, April 1973.
- 73-0476. KANNER, R. E., KLAUBER, M. R., SATANABE, S., RENZETTI, A. D., JR., BIGLER, A. Pathologic patterns of chronic obstructive pulmonary disease in patients with normal and deficient levels of alpha<sub>1</sub>-antitrypsin. American Journal of Medicine 54(6): 706-712, June 1973.
- 73-0346. KOSMIDER, S., FELUS, E., WYSACKI, J. Ocena niektórych h wyynuczników odpornosci humoralnej u palaczy papierosów. (Evaluation of some humoral resistance determinants in smokers.) Polski Tygodnik Lekarski 28(2): 47-50, January 8, 1973.
- 72-1240. LEWIS, A. J., NICHOLLS, P. J. Effect of inhaled cigarette smoke on content, release and breakdown of histamine in guinea-pig lung. Life Sciences 11 (23, Part 2): 1167-1171, December 8, 1972.
- 73-0646. LEWIS, C. I., MCGEADY, J. C., TONG, H. S., SCHULTZ, F. J., SPEARS, A. W. Cigarette smoke tracers: Gas chromatographic analysis of decachlorobiphenyl. American Review of Respiratory Disease 108(2): 367-370, August 1973.
- 72-0590. LEWIS, C. I., MCGEADY, J. C., WAGNER, J. R., SCHULTZ, F. J., SPEARS, A. W. Dichlorbenzophenone as a nonradioactive tracer for cigarette smoke-gas chromatographic analysis of tracer. American Review of Respiratory Disease 106(3): 480-484, September 1972.
- 72-0766. McFADDEN, E. R., JR., LINDEN, D. A. A reduction in maximum midexpiratory flow rate. A spirographic manifestation of small airway disease. American Journal of Medicine 52(6): 725-737, June 1972.
  - MACKLEM, P. J., DESPAS, P. J., LEROUX, M. Site of airway obstruction in asthma. Chest 63(4, Supplement): 28S, April 1973.

- 73-0306. MARTIN, R. R. Altered morphology and increased acid hydrolassi content of pulmonary macrophages from cigarette smoker. American Review of Respiratory Disease 107(4): 596-601, April 1973.
  - MITCHELL, C. A., ZUSKIN, E., BOUHUYS, A. The effect of cigarette smoke and  $\beta$ -adrenergic antagonists on small airways. American Review of Respiratory Disease 107(6): 1098-1099, June 1973.
- 72-1286. OSCHERWITZ, M., EDLAVITCH, S. A., BAKER, T. R., JARBOE, T. Differences in pulmonary functions in various racial groups. American Journal of Epidemiology 96(5): 319-327, November 1972.
- 73-0423. PARKINSON, D. R., STEPHENS, R. J. Morphological surface changes in the terminal bronchiolar region of NO-exposed rat lung. Environmental Research 6(1): 37-51, March 1973.
- 71-1180. RYLANDER, R. Free lung cell studies in cigarette smoke inhalation experiments. Scandinavian Journal of Respiratory Diseases 52(2): 121-128, 1971.
  - 7866. SIMONSSON, B. G. Clinical and physiological studies on chronic bronchitis. I. Clinical description of the patient material. Acta Allergologica 20 (4): 257-300, 1965.
- 73-0313. STEBBINGS, J. H., JR. Two observed associations between respiratory allergies and hypertension in nonsmokers. American Journal of Epidemiology 97(1): 4-15, January 1973.
- of Epidemiology 57(1), 4-10, canada stress of the order cooks. Journal 73-0497. STOLOFF, I. L. Bullous lung disease in short order cooks. Journal of Occupational Medicine 15(3): 202-203, March 1973.
- 73-0781. TASHKIN, D. P., LEVY, S. E., THOMPSON, J. H., SIMMONS, D. H., GORDON, B. M. Pulmonary effects of chronic nicotine administration in young and old Fischer-344 rats. Proceedings of the Western Pharmacological Society 16: 209-214, 1973.
- 73-0610. THOMAS, W., HOLT, P. G., KEAST, D. Effect of cigarette smoking on primary and secondary humoral responses of mice. Nature 243 (5404): 240-241, May 25, 1973.
  - (0404): 240-241, 1129 20, 1010. THURLBECK, W. M. Small airways disease. Human pathology 4(2): 150-152, June 1973.
- 73-0434. VASSALLO, C. L., DOMM, B. M., POE, R. H., DUNCOMBE, M. L., GEE, J. B. L. NO: effects on alveolar macrophage phagocytosis and metabolism. Archives of Environmental Health 26(5): 270-274, May 1973.
- 73-0652. WARR, G. A., MARTIN, R. R. Response of human pulmonary macrophage to migration inhibition factor. American Review of Respiratory Disease 108 (2): 371-373, August 1973.

## INDEX

in mucous glands, in smokers vs. nonsmokers, 97 in small airways, in smokers vs. nonsmokers, 97, 98 Acrolein effect on respiratory tract, in rats, 104 Adipose tissue effect of nicotine, in rats, 13 AHH activity see Aryl hydrocarbon hydroxylase activity Air pollution and smoking, in COPD development, 82,83 and smoking, in lung cancer development, 45,46 Airways, large effect of smoking one nonfilter cigarette, 99

Airways, small

Abnormalities

- abnormalities, in smokers vs. nonsmokers, autopsy studies, 97,98 effect of smoking one nonfilter cigarette,
- 99 Alcohol consumption
- and smoking, in oral cancer etiology, 53-55
- Alveolar macrophages effect of cigarette smoke, 50
- Angina pectoris
- carbon monoxide exposure and, 11,12 coffee drinking, smoking, and, 8 smoking and, 8
- Antitrypsin deficiency
- and smoking, in COPD etiology, 87-90
- Arteriosclerosis obliterans (ASO) see Vascular disease, peripheral
- Arthritis, rheumatoid
- pulmonary function abnormalities, smoking, and, 92,93
- Aryl hydrocarbon hydroxylase activity role in lung cancer development, 49-52
- Asbestos exposure synergistic effect with smoking in lung cancer development, 41-43
- Asbestosis
- in smokers vs. nonsmokers, asbestos workers in Singapore, 95
- Atherosclerosis, peripheral
- see Vascular disease, peripheral Atherosclerotic brain infarction (ABI)
- see Vascular disease, peripheral

- Autopsy studies emphysema development and smoking, 97 mucous gland abnormalities and smoking, 97
- small airway abnormalities and smoking, 97.98

Benzo(a)pyrene and air pollution, in lung cancer development, 45,46 role in respiratory tract carcinoginesis, in animals, 46,47 Bladder cancer see Genitourinary cancer Blood cholesterol effect of smoking, 17,18 **Blood** coagulation effect of smoking, 18,19 Blood lipids levels effect of smoking, 17 **Blood** pressure effect of CO exposure, 11,12 effect of nicotine, 13 effect of smoking, 17 Boston Collaborative Drug Surveillance Program role of coffee drinking and smoking in myocardial infarction, 8 Bronchial epithelium changes after nitrogen dioxide exposure, in animals, 102,103 effect of filtered gas-phase cigarette smoke, in rabbits, 104,105 Bronchitis post-operative, incidence in smokers vs. nonsmokers, 92 prevalence in cement and rubber industry workers, smokers vs. nonsmokers, 95,96 prevalence in the elderly, smokers vs. nonsmokers, 78,79 prevalence in male smokers by smoking patterns, 79 prevalence in rubber industry workers, smokers vs. nonsmokers, 96 prevalence in urban vs. rural population in Mongolia, 80 prevalence in U.S., statistics, 75

- prevalence in wool and cotton textile workers in North Carolina, 93
  - 119

and small airway abnormalities, in smokers vs. nonsmokers, 97,98 and smoking, effect on pulmonary function, 80 summary of previous findings on relationship to smoking, 75-78 Bronchopulmonary diseases, non-neoplastic see also Bronchitis, Emphysema air pollution and smoking in etiology of. 82,83 antitrypsin deficiency and smoking in etiology of, 87-90 closing volume abnormalities, in smokers vs. nonsmokers, 84-87 history of respiratory diseases and smoking in etiology of, 90 incidence in autoworkers, 80 occupational exposure and smoking, 80 prevalence in Boston policemen, smokers vs. nonsmokers, 82,83 prevalence in the elderly, smokers vs. non-CHD smokers, 78 prevalence in urban vs. rural population, in Mongolia, 80 reference listings, 107-118 small airways disease, pulmonary function, and, 84-87 small airways disease, smoking, and, 84-87 summary of recent findings, 106, 107 **Bullous** disease incidence in men by age, race, and smoking habit, 90-92 **Byssinosis** dust exposure and smoking in etiology of, 94-96 Cadmium in emphysema etiology, in animals, 104 Cancer see also Specific site, e.g., Lung cancer summary of recent findings on relation- $\infty$ ship to smoking, 58,59 Carbon monoxide coronary heart disease and, 10-12 effects on cardiovascular system, 10-12 from freeway traffic, effect on myocardial work capacity and angina, 11 Carboxyhemoglobin levels coronary heart disease and, 10-12,19 Carcinogenesis experimental, 46,47 mechanism of action, in lung cancer induction, in animals, 46,47 Carcinogens in cigarette smoke condensate, 47 role in tumor induction in animals, 46,47 Cardiovascular diseases see also Coronary heart disease, Vascular

disease, peripheral, Cerebrovascular sease relationship of smoking to, 3-19 summary of previous findings, 3.4 summary of recent findings, 19 Cardiovascular system effect of carbon monoxide exposure, 10-13 effect of nicotine, 13 Catecholamine levels effect of nicotine, in rats, 13 Cerebrovascular disease (CVD) epidemiologic studies, 16,17 incidence in longshoremen, 17 incidence in men, Framingham study, 17 incidence in women, smokers vs. nonsmokers, 16,17 oral contraceptives and smoking in etiopogy of, 16,17 Cervical cancer see Genitourinary cancer see Coronary heart disease Cholesterol levels effect of smoking, 17 Chronic bronchitis see Bronchitis Chronic obstructive pulmonary diseases see Bronchopulmonary diseases, nonneoplastic, Bronchitis, Emphysema Cigar smoking relationship to lung cancer, 39,40 Cigarettes filter vs. nonfilter, in reducing lung cancer risk. 40.41 Cigarette consumption see Smoking Cigarette smoke see Smoke, cigarette Ciliary activity effect of nitrogen dioxide, in rats, 103 effect of smoking, 101,102 **Closing-volume** abnormalities as indicator of small airways disease, in smokers vs. nonsmokers, 84-87 see Carbon monoxide Coffee drinking angina pectoris, smoking, and, 8 myocardial infarction, smoking, and, 8 Contraceptives, oral incidence of stroke and, in women smokers vs. nonsmokers, 16,17 COPD see Bronchopulmonary diseases, nonneoplastic Coronary Drug Project Research Group epidemiologic study of smoking and CHD, 4-6 Coronary heart diseases see also Angina pectoris, myocardial infarction

associated risk factors and smoking, 17 autopsy studies, 4 carbon monoxide and, 10-12 epidemiologic studies, 4 incidence in men under 60, in New South Wales, 6 incidence in men with and without ventricular premature beats, 4-6 incidence in middle-aged men from various countries, 6 incidence in a tribal population, New Guinea, 9 incidence in smokers vs. nonsmokers, Peoples Gas Co. Study, 6,7 incidence in smokers vs. nonsmokers, Stockholm Prospective Study, 6 incidence in women, smokers vs. nonsmokers, 9,10 nicotine and, 13 pathophysiology of, effect of carbon monoxide exposure, 10 summary of relationship to smoking, 3.4.19 Cotton dust exposure see Dust exposure Cough effect of air pollution and smoking, 90,91 prevalence in cement and rubber industry workers, smokers vs. nonsmokers, 95,96 CVD see Cerebrovascular disease, 16 Cytologic studies macrophage function and smoking, 104,105 Dust exposure and smoking as risk factors in bronchitis development, 93,94 and smoking, as risk factors in byssinosis

Elderly prevalence rates for COPD in smokers vs. nonsmokers, 78

Emphysema

- antitrypsin deficiency and smoking in etiology of, 87-90
- cadmium exposure in etiology of, in animals, 104
- premature development and smoking, autopsy studies, 97
- prevalence rates in U.S., 75

development, 94-96

- pulmonary function studies and, 80 summary of previous findings on relation-
- ship to smoking, 75-78

Enzymes effect of cigarette smoke, in rabbit lungs, 104,105 and macrophage function, in rabbit lungs, 104.105 Epidemiological studies COPD and smoking, 78-80 lung cancer and smoking, 37 oral cancer and smoking, 53 pancreatic cancer and smoking, 57 Esophageal cancer summary of previous findings on relationship to smoking, 55 Exercise performance effect of carbon monoxide exposure, 11.12 and pulmonary function, smokers vs. nonsmokers, 99 Filters as a factor in reducing lung cancer risk, 40.41 Framingham Study epidemiologic study of CHD, CVD, intermittent claudication, and smoking, 14-16 Free fatty acids (plasma) effect of nicotine, in rats, 13 Gastric cancer mortality rates in Japanese smokers vs. nonsmokers, 56,57 tea drinking and smoking in etiology of, 56.57 summary of previous findings on relationship to smoking, 55 Genetics role of antitrypsin deficiency and smoking in COPD development, 87-90 and smoking, role in lung cancer development. 37 Genitourinary cancer cigarette smoke condensate as cause, in animals, 58

- excretion of tryptophan in smokers vs. nonsmokers with, 58 incidence in smokers vs. nonsmokers, 58
- summary of previous findings on relationship to smoking, 57

Heart rate effect of CO exposure, 11,12 effect of nicotine, 13

Heart work capacity effect of CO exposure, 10-12 effect of nicotine, 13 Histological studies lung cancer and smoking, 38 macrophage function and, 104,105 Hypercholesterolemia incidence in Belgium military men, 17,18 Hypertension

incidence in male Israeli civil servants, 18

Immune system response to benzo(a)pyrene-induced lung tumors, 48.49 Intermittent claudication smoking as a major risk factor, 14-16

Laryngeal cancer summary of previous findings on relationship to smoking, 57

Lung cancer

asbestos exposure and smoking as risk factors, 41-43

- epidemiologic studies, 37,38
- experimental studies, 43-52

genetics and smoking as risk factors, 37 histopathologic studies in smokers vs. nonsmokers, 38,39

immunologic response to benzo(a)pyreneinduced tumor, in animals, 48,49

incidence in cigar and/or pipe smokers vs. nonsmokers, 39,40

incidence in smokers vs. nonsmokers, in India, 37,38

incidence in women smokers vs. nonsmokers, 39,40

mortality rates from lung cancer for men, 43

particle deposition in bronchi and site of, 44,45

Philadelphia Pulmonary Neoplasm Research Project histopathologic study, 38 risk reduction with filter vs. nonfilter cigarettes, 40,41

role of aryl hydrocarbon hydroxylase activity and polyaromatic hydrocarbons in

development of, 49-52 role of pulmonary infections and smoking

in etiology of, 47,48 sex ratio statistic, 40

Xenon-133 washout technique for detection of, 43,44

summary of previous findings on relationship to smoking, 35-37

Lung function

see Pulmonary function

Menopause

and cardiovascular disease, in women smokers vs. nomsmokers, 10,19

Mitochondria

effect of tobacco smoke, in rat liver, 104 Mortality

from CHD, age as a factor, 6

from CHD, in middle-aged men in seven countries, 6

from CHD, in smokers vs. nonsmokers, 3-6 from CHD, in survivors of myocardial infarction, smokers vs. nonsmokers, 4-6

Mucociliary transport

effect of smoking, 101,102

Mucous gland

abnormalities, in smokers vs. nonsmokers, 97

Myocardial infarction

- coffee drinking, smoking and, 8 incidence in men with and without ventricular premature beats, 4,5
- incidence in pre- vs. postmenopausal women, 10

prevalence in current vs. ex-smokers, 8

- recurrency in smokers vs. nonsmokers, in **Buenos** Aires, 9
- and smoking in India, 8

Nicotine

- coronary heart disease and, 13,19
- effect on adipose tissue, in rats, 13
- effect on peritoneal macrophages, in mice, 105
- effect on pinocytosis, in mouse peritoneal macrophages, 105
- effect on respiratory tract in rats, 104

Nitrogen dioxide

- effect on AHH activity, 52
- effect on bactericidal activity, in mouse lung, 103
- effect on lung physiology, in monkeys, 103
- effect on pulmonary physiology, in animals, 102-103

Nitrosamines

role in respiratory tract carcinogenesis, in animals, 47

Occupational diseases

- asbestosis, in asbestos workers, in Singapore, 95
- bronchitis, in cement and rubber industry workers, 95,96

bronchitis and respiratory tract irritation, in rubber industry workers, 96

bronchitis, in wool and cotton textile workers, 93,94

byssinosis, in cotton and wool textile workers, 93,94 COPD, in auto workers, 80 smoking and, 93-96 Occupational hazards air pollution exposure in Boston policemen. 82.83 asbestos exposure and smoking as factors in lung cancer development, 41-43 rubber industry fumes and smoking, 96 textile dust exposure and smoking, 93-96 Oral cancer alcohol consumption and smoking in etiology of, 53-55 epidemiologic studies, 53-55 80.81 summary of previous findings on relationship to smoking, 52,53 80 Pancreatic cancer incidence in cigar/pipe and cigarette smokers vs. nonsmokers, 55,56 relative risk in men by number of cigarettes smoked, 55 summary of previous findings on relationship to smoking, 55 Particulate matter and lung cancer development, 44,45 Peoples Gas Company Study epidemiologic study of smoking and CHD. 6,7 Peritoneal macrophages effect of nicotine, in mice, 105 Peripheral vascular disease see Vascular disease, peripheral Philadelphia Pulmonary Neoplasm Research Project lung cancer histopathologic studies and, 38 Pinocytosis effect of nicotine, in mouse peritoneal ma-Renal cancer crophages, 105 Pipe smoking relationship to lung cancer, 39,40 Polyaromatic hydrocarbons role in lung cancer development, 49-52 Postoperative complications incidence in bronchitic and nonbronchitic smokers vs. nonsmokers, 92 Pulmonary bactericidal activity effect of nitrogen dioxide, in mouse lungs, 103 workers, smokers vs. nonsmokers, 96 Pulmonary clearance effect of nitrogen dioxide, in rats, 103 effect of smoking, 101,102 in smokers, ex-smokers, and nonsmokers with and without pulmonary disease, 100,101 6 Pulmonary function Sex ratio abnormalities, and rheumatoid arthritis in

smokers vs. nonsmokers, 92,93 of Boston policemen, smokers vs. nonsmokers, 82,83 before and after smoking one non-filter cigarette, 99 effect of cigarette smoke, in monkeys, 102 effect of dust exposure and smoking, 95 effect of exercise performance and smoking, 99 effect of isoproterenol in smokers, nonsmokers and bronchitics, 99,100 effect of nitrogen dioxide, in animals, 102,103 effects of smoking, in healthy populations, effects of smoking, in patients with COPD, of insurance company employees, smokers vs. nonsmokers, 80,81 of male executives, smokers vs. nonsmokers, 81 of male and female smokers, in New Guinea, 81.82 of pipe and cigarette smokers, ex-smokers, and nonsmokers, 99 small airways disease, smoking, and, 84-87 of smokers vs. nonsmokers, 80-82 **Pulmonary** infections and smoking, role in lung cancer development, 47,48 **Pulmonary** macrophages effect of cigarette smoke, in rabbits, 104,105 effect of cigarette smoke extract, in sheep lungs, 105 Pulmonary physiology new animal model for testing of, 102 see Genitourinary cancer Respiratory symptoms see also Cough Respiratory symptoms effect of air pollution and smoking, 90,91 prevalence in cement and rubber industry workers, smokers vs. nonsmokers, 95,96 Respiratory tract carcinogenesis induction in animals, 46,47 irritation, prevalence in rubber industry

Seven Countries Study epidemiologic study of smoking and CHD. in mortality rates from lung cancer, 40,46

Small airways disease Surgery complications following, in smokers vs. see Airways, small nonsmokers, 92 Smoke, cigarette effect on lung AHH-activity, 50,51 effect on pulmonary macrophage function, in rabbits, 104 effect on pulmonary physiology, in ani-Tecumseh Study mals, 102 lung function differences in smokers and effect on respiratory tract, in rats, 104 nonsmokers, 81 extract, effect on pulmonary macro-Thromboangiitis obliterans (TAO) phages, in sheep lungs, 105 see Vascular diseases, peripheral Smoke condensate, cigarette Thrombosis as cause of bladder tumors, in rats, 58 smoking and, 18,19 role in respiratory tract carcinogenesis, in Traffic animals, 47 effect on air pollution in Boston, 82,83 Smoke, tobacco effect on mitochondrial function, in rat liver, 104 Smoking and air pollution, effect on pulmonary Urinary bladder cancer function and COPD prevalence, 82,83 see Genitourinary cancer and asbestos exposure, as factors in lung Uterine cancer cancer development, 41-43 association with other risk factors in CHD, 6,7,17 bronchitis prevalence rates and, 79 and CHD, age as a factor, 6 and CHD, in women, 9,10 and coffee drinking, in myocardial infarction etiology, 8 effect on platelet function, 18,19 as the major risk factor in intermittent claudication, 14-16 as a major risk factor in peripheral vascular Women disease, 14-16 CHD incidence in, 9,10 trends for U.S. men, for years 1955, 1966, and 1970, 40 vasoconstrictive effects in normal subjects, smokers, 9,10 16 Smoking characteristics bronchitis prevalence rates in men and, 79 COPD prevalence rates in Yugoslavia and, cal sex ratio, 40,45 79 Stockholm Prospective Study epidemiologic study of smoking and CHD, menopausal, 10 6 in, 40 Stomach cancer see Gastric cancer Stroke ted sites in, 41,42 see Cerebrovascular disease Sudden death incidence in men with and without ventricular premature beats, 5 incidence in women, smokers vs. non-Xenon-133 smokers, 9,19 smoking as a risk factor, 4-6,19 cancer, 43,44

see Genitourinary cancer Vascular disease, peripheral see also Intermittent claudication epidemiologic studies, 14-16 experimental studies, 16 smoking in etiology of, 14-16 lung cancer incidence in, 39,40 mortality rates, in smokers vs. nonmortality rates from lung cancer and asbestos exposure, 42,43 mortality rates from lung cancer, statistimyocardial infarction in pre- vs. postsecular trends of lung cancer development sudden death rates in, 9,10 trends in cancer incidence rates for selec-

- washout technique for detection of lung

☆ U.S. GOVERNMENT PRINTING OFFICE: 1975 O-550-814

